Date:11/03/10 Time:12:59:36 Page:1 of 5

#### Summary For ABSENTEE, All Counters, All Races OFFICIAL RESULTS

**GENERAL ELECTION** NOVEMBER 2, 2010

	NO VEWDER	2, 2010			
Registered Voters 51367 - Cards Cast 1781	3.47%	Num. Report Precin	ict I - Num. Re	porting I	100.00%
U.S. SENATOR				Total	
Number of Precincts				I	
Precincts Reporting				1	100.0 %
Total Votes				1764	Ð
ROBIN CARNAHAN			DEM	380	21.54%
ROY BLUNT			REP	1293	73.30%
JONATHAN DINE			LIB	44	2.49%
JERRY BECK			CST	44	2.49%
Write-in Votes				3	0.17%
CTATE AUDITOR	The second section of the second	esse use see	<u> </u>	السيطيند.	
STATE AUDITOR				Total	
Number of Precincts				1	
Precincts Reporting					100.0 %
Total Votes				1740	
SUSAN MONTEE			DEM	494	28.39%
TOM SCHWEICH			REP	1192	68.51%
CHARLES W. BAUM			LIB	54	3.10%
Write-in Votes				0	0.00%
and the state of t	THE REAL PROPERTY AND AND	and the first stage	* !	er in some k	ur under‱≪
U.S. REP DIST 7				Total	
Number of Precincts				10141	
Precincts Reporting				1	100.0 %
Total Votes				1750	
SCOTT ECKERSLEY			DEM	442	25.26%
BILLY LONG			REP	1213	69.31%
KEVIN CRAIG			LIB	91	5.20%
Write-in Votes				4	0.23%
		A		ur line ( riski,≏ NN,	٠٠. فيسور ٠٠
STATE SENATE 20				Total	
Number of Precincts				1	
Precincts Reporting				1	100.0 %
Total Votes				1733	
TERRY TRAW			DEM	314	18.12%
JAY WASSON			REP	1418	81.82%
Write-in Votes				1	0.06%
ACCORDANCE AND ACCORDANCE	N. A		d.	a water	elikalija astolija
STATE REP DIST 141	-			Total	
Number of Precincts				1	
Precincts Reporting					100.0 %
				700	
Total Votes					
			DEM	151	
Total Votes			DEM REP		21.57% 78.43% 0.00%

Li Duna A Habio. John Dan G. 1 the MM-1

Date:11/03/10 Time:12:59:36 Page:2 of 5

### Summary For ABSENTEE, All Counters, All Races OFFICIAL RESULTS

Registered Voters 51367 - Cards Cast 1781 3.47%	Num. Report Precinct 1 - Num. Reporting 1	100.009
STATE REP DIST 142		
Number of Precincts	Total	
Precincts Reporting	1 1	100.0 %
Total Votes	976	100.0 /
RAYMOND (RAY) WETER	REP 858	87.91%
BRADLEY W. STUBBS		11.99%
Write-in Votes	117	0.10%
TYTIC-II VOCS		
ASSOC. JUDGE CIRCUIT DIV 1		
Number of Precincts	Total 1	
Precincts Reporting		100.0 %
Total Votes	1492	100.0 /
LARRY LUNA		99.20%
Write-in Votes	REP 1480 12	0.80%
Write-in votes		
ASSOC. CIRCUIT JUDGE DEIV 2		
ASSOC. CIRCUIT JUDGE DEIV 2	Total	
Number of Precincts	1	
Precincts Reporting	1 1	100.0 %
Total Votes	1509	
JOHN WATERS		99.34%
Write-in Votes	10	0.66%
PRESIDING COMMISSIONER		
	Total	
Number of Precincts	1	
Precincts Reporting		100.0 %
Total Votes	1495	
LOU LAPAGLIA		99.00%
Write-in Votes	15	1.00%
# \$ \$ \$ \$ \$ \$ \$ \$ \$ \$ \$ \$ \$ \$ \$ \$ \$ \$ \$	A Contract of the Contract of	***, %"
CIRCUIT CLERK	Total	
Number of Precincts	1	
Precincts Reporting	1 1	00.0 9
Total Votes	1503	
BARBIE STILLINGS	REP 1483	98.67%
Write-in Votes	20	1.33%
**************************************	s dt mit	~+,
COUNTY CLERK	Total	
Number of Precincts	1 Otal 1	
	1 1	00.0 %
Precincts Reporting	1564	.00.0 7
Total Votes		00.260
KAY BROWN		99.36%
Write-in Votes	10	0.64%

Date:11/03/10 Time:12:59:36 Page:3 of 5

#### Summary For ABSENTEE, All Counters, All Races OFFICIAL RESULTS GENERAL ELECTION

Registered Voters 51367 - Cards Cast 1781	3.47%	Num. Report Precinct 1 - Num. Reporting 1	100.00%
RECORDER OF DEEDS	- <del></del>	Tabel	<u></u>
Number of Precincts		Total	
Precincts Reporting		î	100.0 %
Total Votes		1701	
CANDY VALDIVIA	······································	DEM 410	24.10%
KELLY BLUNT-HALL		REP 1290	75.84%
Write-in Votes		1	0.06%
and the pure of	¥.		£*
PROSECUTING ATTORNEY		Total	
Number of Precincts		1	
Precincts Reporting		1	100.0 %
Total Votes		1529	
AMY FITE		REP 1512	98.89%
Write-in Votes		17	1.119
			1.250.23
COUNTY AUDITOR		Total	
Number of Precincts		10121	
Precincts Reporting		<u>-</u>	100.0 %
Total Votes		1485	
SUSAN G. YARNELL		REP 1474	99.26%
Write-in Votes		11	0.74%
Charles to the state of the sta	· · · · · · · · · · · · · · · · · · ·	A CONTRACTOR OF THE PROPERTY O	8 % % T
COLLECTOR OF REVENUE			
		Total	
Number of Precincts		1	
Precincts Reporting		1	100.0 %
Total Votes	<u> </u>	1534	00.000
TED NICHOLS		REP 1523	99.28%
Write-in Votes		11	0.72%
MO SUP JUDGE FISCHER			
MO SOF JODGE PISCHER		Total	
Number of Precincts		1	
Precincts Reporting			100.0 %
Total Votes		1462	
YES			72.71%
NO.		399	27.29%
APPEALS JUDGE BARNEY		Total	
Number of Precincts		1	
Precincts Reporting			100.0 %
Total Votes .		1442	
YES			71.01%
		418	28.99%

Date:11/03/10 Time:12:59:36 Page:4 of 5

#### Summary For ABSENTEE, All Counters, All Races OFFICIAL RESULTS GENERAL ELECTION

Registered Voters 51367 - Cards Cast 1781 3.47%	Num. Report Precinct 1 - Num. Reporting 1	100.00%
APPEALS JUDGE BURRELL		
	Total	
Number of Precincts	ļ	1000
Precincts Reporting		100.0 %
Total Votes	1479	545404
YES	1098	74.24%
NO	381	25.76%
AMENDMENT 1	TO SEA NOT A THE SHEET WAS TRANSPORTED TO SEA STATE OF THE SEA STATE OF THE SEA SEA STATE OF THE SEA SEA STATE OF THE SEA SEA SEA SEA SEA SEA SEA SEA SEA SE	سبيوا شيولا الد
AMENDMENTI	Total	
Number of Precincts	1	
Precincts Reporting	I	100.0 %
Total Votes	1637	
YES	1302	79.54%
NO	335	20.46%
The contract was a second of the second of t		
AMENDMENT 2		
- <del> </del>	Total	
Number of Precincts	1	
Precincts Reporting	1	100.0 %
Total Votes	1686	
YES	1203	71.35%
NO	483	28.65%
with the same of t	The same of the sa	۲. ۳۰۰
AMENDMENT 3		
	Total	
Number of Precincts	1	
Precincts Reporting		100.0 %
TD: 4: 1 T Z = 4 = =		100.0 /
Total Votes	1710	
YES	1539	90.00%
	1539 171	90.00%
YES NO	1539	90.00%
YES NO	1539 171	90.00%
YES NO PROPOSITION A	1539 171 201	90.00%
YES NO PROPOSITION A Number of Precincts	1539 171 Total	90.00%
YES NO  PROPOSITION A  Number of Precincts Precincts Reporting	1539 171 Total	90.00%
YES NO  PROPOSITION A  Number of Precincts Precincts Reporting Total Votes	1539 171 Total 1 1 1667	90.00% 10.00% 100.0 %
YES NO  PROPOSITION A  Number of Precincts Precincts Reporting Total Votes YES	1539 171 Total 1 1 1667 1326	90.00% 10.00% 100.0 % 79.54%
YES NO  PROPOSITION A  Number of Precincts Precincts Reporting Total Votes YES NO	1539 171 Total 1 1 1667	90.00% 10.00% 100.0 % 79.54% 20.46%
YES NO  PROPOSITION A  Number of Precincts Precincts Reporting Total Votes YES NO	1539 171 Total 1 1 1667 1326 341	90.00% 10.00% 100.0 % 79.54%
YES NO  PROPOSITION A  Number of Precincts Precincts Reporting Total Votes YES NO	1539 171 Total 1 1 1667 1326 341	90.00% 10.00% 100.0 % 79.54% 20.46%
YES NO  PROPOSITION A  Number of Precincts Precincts Reporting Total Votes YES NO	Total  1 1 1 1 1 1 1 1 1 1 1 1 1 1 1 1 1 1 1	90.00% 10.00% 100.0 % 79.54% 20.46%
YES NO  PROPOSITION A  Number of Precincts Precincts Reporting Total Votes YES NO  PROPOSITION B  Number of Precincts	1539 171 Total 1 1667 1326 341	90.00% 10.00% 100.0 % 79.54% 20.46%
YES NO  PROPOSITION A  Number of Precincts Precincts Reporting Total Votes YES NO  PROPOSITION B  Number of Precincts Precincts Reporting	1539 171 Total 1 1667 1326 341	90.00% 10.00% 100.0 % 79.54% 20.46%
YES NO  PROPOSITION A  Number of Precincts Precincts Reporting Total Votes YES NO  PROPOSITION B  Number of Precincts	1539 171 Total 1 1667 1326 341 Total 1	90.00% 10.00% 100.0 % 79.54% 20.46%

Date:11/03/10 Time:12:59:36 Page:5 of 5

#### Summary For ABSENTEE, All Counters, All Races OFFICIAL RESULTS GENERAL ELECTION NOVEMBER 2, 2010

Registered Voters 51367 - Cards Cast 1781 3.47%	Num. Report Precinct 1 - Num. Reporting 1	100.00%
CHADWICK SCHOOL		
	Total	f.
Number of Precincts	1	ų,
Precincts Reporting	1	100.0 %;
Total Votes	27	\$
YES	8	29.63%
NO	19	70.37% \

# Election Summary Report CHRISTIAN CO MO

Date:11/03/10 Time:12:59:48 Page:1 of 4

### GENERAL ELECTION

Summary For 1 EAST BENTON/3 BRUNER, All Counters, All Races
OFFICIAL RESULTS
GENERAL ELECTION
NOVEMBER 2, 2010

	NOVEMBE	R 2, 2010	
Registered Voters 900 - Cards Cast 429	47.67%	Num. Report Precinct 1 - Num. Reporting 1	100.00%
U.S. SENATOR		m . 1	
Number of Precincts		Total I	
Precincts Reporting		1	100.0 %
Total Votes		423	100.0 70
ROBIN CARNAHAN		DEM 83	19.62%
ROY BLUNT		REP 296	69.98%
JONATHAN DINE		LIB 15	3.55%
JERRY BECK		CST 29	6.86%
Write-in Votes		0	0.00%
lome my extraveop	· · · · · · · · · · · · · · · · · · ·		2 #34
STATE AUDITOR		Total	
Number of Precincts		I	
Precincts Reporting		1	100.0 %
Total Votes		417	
SUSAN MONTEE		DEM 120	28.78%
TOM SCHWEICH		REP 277	66.43%
CHARLES W. BAUM		LIB 20	4.80%
Write-in Votes		0	0.00%
U.S. REP DIST 7	· · · · · · · · · · · · · · · · · · ·		il si wala — arsi s <sup>an</sup> si <u></u>
		Total	į
Number of Precincts		1	
Precincts Reporting			100.0 %
Total Votes		421	
SCOTT ECKERSLEY		DEM 118	
BILLY LONG		REP 263	62.47%
KEVIN CRAIG Write-in Votes		LIB 39	9.26% 0.24% <sup>3</sup>
Wille-mi Votes	<u>*</u> : *		0,24%
STATE SENATE 20			1:
		Total	ı
Number of Precincts		1	
Precincts Reporting			100.0 %
Total Votes		410	10.000
TERRY TRAW			18.05%
JAY WASSON Write-in Votes		REP 336 0	81.95% <sup>2</sup> 0.00% <sup>2</sup>
the state of the s	Note that the second of the se	U మంది ముందు కామమీ కామమీ మందు మందు మందు మందు మందు మందు మందు మందు	
STATE REP DIST 142			1
	ū	Total	
Number of Precincts		1	
Precincts Reporting			100.0 %
Total Votes		407_	:
RAYMOND (RAY) WETER		REP 341	83.78%
BRADLEY W. STUBBS	•	LIB 66	16.22%
Write-in Votes	· · · · · · · · · · · · · · · · · · ·	0	0.00% -

Xin ausselllickie Sohns Fro. O Esi. W. An 1.

Date:11/03/10 Time:12:59:48 Page:2 of 4

#### Summary For 1 EAST BENTON/3 BRUNER, All Counters, All Races OFFICIAL RESULTS GENERAL ELECTION

	NOVEMBER	C2, 2010			
Registered Voters 900 - Cards Cast 429	47.67%	Num. Report Precinct	1 - Num. Rep	orting 1	100.00%
ASSOC. JUDGE CIRCUIT DIV 1					
NTl & D i 4-				Total	
Number of Precincts				I	100 0 0
Precincts Reporting Total Votes		A		1	100.0 %
LARRY LUNA			REP	353 350	99.15%
Write-in Votes			KEP	330	0.85%
	en and the second		*** i * * * 2	1 1/2 1/2	
ASSOC. CIRCUIT JUDGE DEIV 2		7.87 i.m		Т-4-1	
Number of Precincts				Total 1	
Precincts Reporting				1	100.0 %
Total Votes				367	
JOHN WATERS			REP	365	99.46%
Write-in Votes				2	0.54%
وه الأمول والله المواهد الله المداهد المداهد المساحقة ال	المنها المنافق الما المنافق المنافقة المنافقة المنافقة المنافقة المنافقة المنافقة المنافقة المنافقة المنافقة ا	Talah Madalah Maria Sarah	العالم والأواد المستد	N. Serve	بالكا التكاري
PRESIDING COMMISSIONER					
				Total	
Number of Precincts				1	
Precincts Reporting				1	100.0 %
Total Votes	<u> </u>			347	
LOU LAPAGLIA			REP	339	97.69%
Write-in Votes	o — Quitey Aux greet, include		2244 - 47	8	2.31%
	The state of the s			. يُقِيمونِ اللهِ عَدَّ اللهُ اللهِ.	A.A. Kartaki ar
CIRCUIT CLERK				T-4-1	
Number of Precincts				Total	
Precincts Reporting				1	100.0 %
Total Votes				361	100.0 70
BARBIE STILLINGS			REP	358	99.17%
Write-in Votes				3	0.83%
The same of the sa	•	Shire Anni Si	Ta 11 124 445	- Nagara A	· · · · ·
COUNTY CLERK					
Number of Precincts				Total	
Precincts Reporting				1	100.0 %
Total Votes				360	100.0 /0
KAY BROWN			REP	359	99.72%
Write-in Votes				1	0.28%
W <sub>2</sub> .				المرداء	7 - 2 3
RECORDER OF DEEDS					
				Total	
Number of Precincts				l	100 0 01
Precincts Reporting					100.0 %
Total Votes			DEM	406	26 250/
CANDY VALDIVIA KELLY BLUNT-HALL			DEM REP	107 299	26.35% 73.65%
Write-in Votes			KEF	299 0	0.00%
WILE-III A OTC2				V	0,0070

Date:11/03/10 Time:12:59:48 Page:3 of 4

#### Summary For 1 EAST BENTON/3 BRUNER, All Counters, All Races OFFICIAL RESULTS GENERAL ELECTION

Total Votes	Registered Voters 900 - Cards Cast 429	47.67%	Num. Report Precin	ct 1 - Num. Repo	rting 1	100.00
Number of Precincts         1         100.0	PROSECUTING ATTORNEY					
Pecinics Reporting	Number of Precincts				1 otal	
Total Votes					ī	100.0 %
AMY FITE Write-in Votes Write-in Votes Write-in Votes  COUNTY AUDITOR  Number of Precincts Precincts Reporting Total SUSAN G. YARNELL Write-in Votes SUSAN G. YARNELL Write-in Votes Total Number of Precincts Precincts Reporting Total Number of Precincts Precincts Reporting Total Votes Total Number of Precincts Precincts Reporting 1 100.0 Total Votes Total Number of Precincts Precincts Reporting 1 100.0 Total Votes Total Number of Precincts Precincts Reporting 1 100.0 Total Votes Total Number of Precincts Precincts Reporting Total Votes Total Number of Precincts 1 1 Precincts Reporting 1 100.0 Total Votes Total Number of Precincts 1 1 Precincts Reporting 1 100.0 Total Votes Total Number of Precincts 1 1 Precincts Reporting 1 100.0 Total Votes Total Number of Precincts 1 1 Precincts Reporting 1 100.0 Total Votes Total Number of Precincts 1 1 Precincts Reporting 1 100.0 Total Votes Total Number of Precincts 1 1 Precincts Reporting 1 100.0 Total Votes Total Number of Precincts 1 1 Precincts Reporting 1 100.0 Total Votes Total Number of Precincts 1 1 Number of Precincts 1 2 2 2 6 6 2 7 2 2 6 6 2 7 2					_	100.0 /
Write-in Votes         0         0.00           COUNTY AUDITOR         Number of Precincts         1         100.0           Precincts Reporting         1         100.0           Total Votes         361         361           SUSAN G. YARNELL         REP         361         100.0           Write-in Votes         0         0.0         0.0           COLLECTOR OF REVENUE         7         7         7           Number of Precincts         1         1         100.0         1         100.0         1				REP		100.000
Number of Precincts   1   100.0   10				ICL.I		0.009
Number of Precincts   Foots			The deather the though	<del> </del>		
Number of Precincts Reporting   1   100.0     Precincts Reporting   1   100.0     SUSAN G. YARNELL   REP   361   100.0     Witte-in Votes   70   0   0.0     COLLECTOR OF REVENUE   70   1     Number of Precincts   1   1   1     Precincts Reporting   1   100.0     Total Votes   366   70   1     Total Votes   367   367   367     Total Votes   367   367     Total Votes   367   367     Total Votes   367   367     Total Votes   367   367     YES   368   367     Total Votes   367   367	COUNTY AUDITOR		-			
Precincts Reporting	No. of an aCD and and					
Total Votes   SUSAN G. YARNELL   REP   361   100.0					•	1000
SUSAN G. YARNELL         REP         361         100.0           Write-in Votes         0         0.0           COLLECTOR OF REVENUE         Total           Number of Precincts         1         100.0           Precincts Reporting         1         100.0           Total Votes         366         1         0.2           MO SUP JUDGE FISCHER         Total         1         0.2           MO SUP JUDGE FISCHER         1         1         100.0         1         0.2           MO SUP JUDGE FISCHER         1         1         100.0         1         0.2         1         1         0.2         1         1         0.2         1         1         0.2         1         1         0.2         1         1         0.2         1         1         0.2         1         1         1         0.2         1         1         1         0.2         1         1         1         1         1         1         1         1         0.2         1         1         1         1         1         1         1         1         1         1         1         1         1         1         1         1         1					_	100.0
Write-in Votes         0         0.00           COLLECTOR OF REVENUE           Total           Number of Precincts         1         1 100.0           Total Votes         366         366           TED NICHOLS         REP         365         99.7           MO SUP JUDGE FISCHER         Total         Total           Number of Precincts         1         1           Precincts Reporting         1         100.0           Total Votes         351         351           YES         244         69.2           NO         107         30.4           APPEALS JUDGE BARNEY         Total         Total           Number of Precincts         1         1           Precincts Reporting         1         100.0           Total Votes         350         350           YES         232         66.2           NO         118         33.7           APPEALS JUDGE BURRELL         Total         Total           Number of Precincts         1         1           Number of Precincts         1         1           Number of Precincts         1         1				DED		100.000
Number of Precincts   Total   Precincts Reporting   Total				KEP		
COLLECTOR OF REVENUE           Number of Precincts         Total Precincts Reporting         1 100.0           Total Votes         366           TED NICHOLS         REP         365 99.7           Write-in Votes         1 0.2           MO SUP JUDGE FISCHER         Total           Number of Precincts         1         100.0           Total Votes         351           YES         244 69.5         30.4           NO         107 30.4         30.4           APPEALS JUDGE BARNEY         Total Votes         1 100.0           YES         232 66.2         350           YES         232 66.2         NO           APPEALS JUDGE BURRELL         Total Votes         35.7           APPEALS JUDGE BURRELL         Total Precincts Reporting         1 100.0           APPEALS JUDGE BURRELL         Total Votes         35.7           APPEALS JUDGE BURRELL         35.7         35.7		and the same				0.009
Number of Precincts   Total   Precincts Reporting   1 100.0		A. 11.	- ,			
Number of Precincts         1           Precincts Reporting         1           Total Votes         366           TED NICHOLS         REP         365         99.7           Write-in Votes         1         0.2           MO SUP JUDGE FISCHER         Total         1           Number of Precincts         1         1           Precincts Reporting         1         100.0           Total Votes         351         354           APPEALS JUDGE BARNEY         Total         1           Number of Precincts         1         1           Precincts Reporting         1         100.0           Total Votes         350         350           YES         232         66.2           NO         118         33.7           APPEALS JUDGE BURRELL         Total           Number of Precincts         1         100.0           APPEALS Feecincts Reporting         1         100.0           Total Votes         353         1           YES         353         1           Total Votes         353         1           YES         255         72.2	COLLECTOR OF REVENUE				Total	
Precincts Reporting Total Votes	Number of Precincts		•		1	
Total Votes         366           TED NICHOLS         REP         365         99.7           Write-in Votes         1         0.2           MO SUP JUDGE FISCHER         Total           Number of Precincts         1         100.0           Total Votes         351         35.0           YES         244         69.5           NO         107         30.4           APPEALS JUDGE BARNEY         Total           Number of Precincts         1         1           Precincts Reporting         1         100.0           Total Votes         350         35.0           YES         232         66.2           NO         118         33.7           APPEALS JUDGE BURRELL         Total           Number of Precincts         1         1           Number of Precincts         1         1           Precincts Reporting         1         100.0           Total Votes         353         1           YES         255         72.2           YES         255         72.2					1	100.0
TED NICHOLS         REP         365         99.7           Write-in Votes         1         0.2           MO SUP JUDGE FISCHER         Total           Number of Precincts         1         1           Precincts Reporting         1         100.0           Total Votes         351         351           YES         244         69.5           NO         107         30.4           APPEALS JUDGE BARNEY         Total         Total           Number of Precincts         1         100.0           Total Votes         350         350           YES         232         66.2           NO         118         33.7           APPEALS JUDGE BURRELL         Total         Total           Number of Precincts         1         1           Precincts Reporting         1         100.0           Total Votes         35.3         1           YES         255         72.2					366	
Write-in Votes         1 0.2           MO SUP JUDGE FISCHER         Total           Number of Precincts         1 100.0           Precincts Reporting         1 100.0           Total Votes         351           YES         244 69.5           NO         107 30.4           APPEALS JUDGE BARNEY         Total           Number of Precincts         1 100.0           Precincts Reporting         1 100.0           Total Votes         350           YES         232 66.2           NO         118 33.7           APPEALS JUDGE BURRELL         Total           Number of Precincts         1 Precincts Reporting         1 100.0           Total Votes         353           YES         353           YES         255 72.2				REP		99.739
MO SUP JUDGE FISCHER  Number of Precincts Precincts Reporting 1 100.0 Total Votes 351 YES NO 107 30.4  APPEALS JUDGE BARNEY  Total Number of Precincts Precincts Reporting 1 100.0 Total Votes 350 YES NO 118 33.7  APPEALS JUDGE BURRELL  Number of Precincts 1 1 Precincts Reporting 1 100.0 Total Votes 350 YES 350 YES 350 YES 350 YES 350 Total Votes 350 Total Votes 350 Total Votes 350 YES 350 YES 350 Total Votes 351 Total Votes					1	0.279
Number of Precincts         Total Precincts Reporting         1 100.0           Total Votes         351           YES         244 69.5           NO         107 30.4           APPEALS JUDGE BARNEY         Total           Number of Precincts         1           Precincts Reporting         1 100.0           Total Votes         350           YES         232 66.2           NO         118 33.7           APPEALS JUDGE BURRELL         Total Precincts Reporting           Number of Precincts         1           Precincts Reporting         1 100.0           Total Votes         353           YES         353	The state of the same of the s	* 3 S. +2112	Sacial action as	3. 4.	*( **~	.2_
Number of Precincts         Total Precincts Reporting         1 100.0           Total Votes         351           YES         244 69.5           NO         107 30.4           APPEALS JUDGE BARNEY         Total           Number of Precincts         1           Precincts Reporting         1 100.0           Total Votes         350           YES         232 66.2           NO         118 33.7           APPEALS JUDGE BURRELL         Total Precincts Reporting           Number of Precincts         1           Precincts Reporting         1 100.0           Total Votes         353           YES         353	MO SUP JUDGE FISCHER	•				
Precincts Reporting       1 100.0         Total Votes       351         YES       244 69.5         NO       107 30.4         APPEALS JUDGE BARNEY       Total         Number of Precincts       1         Precincts Reporting       1 100.0         Total Votes       350         YES       232 66.2         NO       118 33.7         APPEALS JUDGE BURRELL       Total         Number of Precincts       1         Precincts Reporting       1 100.0         Total Votes       353         YES       353					Total	
Precincts Reporting       1 100.0         Total Votes       351         YES       244 69.5         NO       107 30.4         APPEALS JUDGE BARNEY       Total         Number of Precincts       1         Precincts Reporting       1 100.0         Total Votes       350         YES       232 66.2         NO       118 33.7         APPEALS JUDGE BURRELL       Total         Number of Precincts       1         Precincts Reporting       1 100.0         Total Votes       353         YES       255 72.2	Number of Precincts				1	
Total Votes       351         YES       244 69.5         NO       107 30.4         APPEALS JUDGE BARNEY       Total         Number of Precincts       1         Precincts Reporting       1 100.0         Total Votes       350         YES       232 66.2         NO       118 33.7         APPEALS JUDGE BURRELL       Total         Number of Precincts       1         Precincts Reporting       1 100.0         Total Votes       353         YES       255 72.2					1	100.0 9
YES       244 69.5         NO       107 30.4         APPEALS JUDGE BARNEY       Total         Number of Precincts       1         Precincts Reporting       1 100.0         Total Votes       350         YES       232 66.2         NO       118 33.7         APPEALS JUDGE BURRELL       Total         Number of Precincts       1         Precincts Reporting       1 100.0         Total Votes       353         YES       225 72.2					351	
NO       107       30.4         APPEALS JUDGE BARNEY       Total         Number of Precincts       1         Precincts Reporting       1       100.0         Total Votes       350         YES       232       66.2         NO       118       33.7         APPEALS JUDGE BURRELL       Total         Number of Precincts       1         Precincts Reporting       1       100.0         Total Votes       353         YES       255       72.2	YES	· ·			244	69.529
APPEALS JUDGE BARNEY  Number of Precincts Precincts Reporting Total Votes  YES NO  APPEALS JUDGE BURRELL  Total  Number of Precincts Precincts Reporting Total  Total  Number of Precincts 1 Precincts Reporting 1 100.0  Total Votes 353  YES  Total  Total  Total  Total  Total  255 72.2					107	30.489
Total         Number of Precincts       1         Precincts Reporting       1       100.0         Total Votes       232       66.2         NO       118       33.7         APPEALS JUDGE BURRELL       Total         Number of Precincts       1       1         Precincts Reporting       1       100.0         Total Votes       353         YES       255       72.2	No regional and the second of		<u> </u>	, · · · · · · · ·	· 4	हर के <b>स्ट्रास्ट</b> री
Number of Precincts       1         Precincts Reporting       1         Total Votes       350         YES       232 66.2         NO       118 33.7         APPEALS JUDGE BURRELL       Total         Number of Precincts       1         Precincts Reporting       1 100.0         Total Votes       353         YES       255 72.2	APPEALS JUDGE BARNEY					
Precincts Reporting       1 100.0         Total Votes       350         YES       232 66.2         NO       118 33.7         APPEALS JUDGE BURRELL       Total         Number of Precincts       1         Precincts Reporting       1 100.0         Total Votes       353         YES       255 72.2					Total	
Total Votes   350					1	1000
YES       232 66.2         NO       118 33.7         APPEALS JUDGE BURRELL       Total         Number of Precincts       1         Precincts Reporting       1 100.0         Total Votes       353         YES       255 72.2					_	100.0 9
NO       118 33.7         APPEALS JUDGE BURRELL       Total         Number of Precincts       1         Precincts Reporting       1 100.0         Total Votes       353         YES       255 72.2						CC 000
APPEALS JUDGE BURRELL  Number of Precincts						66.299
APPEALS JUDGE BURRELL  Number of Precincts  Precincts Reporting  Total Votes  YES  Total  Total  1 100.0  353  YES	NO		3 198 g		118	33.719
Number of Precincts         I           Precincts Reporting         1 100.0           Total Votes         353           YES         255 72.2	ADDEALS HIDGE DUDDELL	· · · · ·		·		
Precincts Reporting         1 100.0           Total Votes         353           YES         255 72.2	APPEALS JUDGE BUKKELL				Total	
Total Votes 353 YES 255 72.2						
YES 255 72.2						100.0 %
1 MO	Total Votes			<u> </u>		
	YES	<del></del>				72.249
	NO				98	27.76%

Date:11/03/10 Time:12:59:48 Page:4 of 4

#### Summary For 1 EAST BENTON/3 BRUNER, All Counters, All Races OFFICIAL RESULTS GENERAL ELECTION

Number of Precincts   Precincts Reporting   Total Votes   2	rting 1	100.00%
Number of Precincts   Precincts Reporting   Total Votes   2		
Precincts Reporting Total Votes         3           YES         2           NO         2           AMENDMENT 2         Total Votes           Number of Precincts Precincts Reporting Total Votes         44           YES         2           NO         1:           AMENDMENT 3         Total Votes           Number of Precincts Precincts Reporting Total Votes         4           YES         3           NO         4           YES         4           YES         3           NO         4           YES         4           NO         3           PROPOSITION B         Total Votes           PROPOSITION B         Total Votes           YES         8           NO         3           CHADWICK SCHOOL         Total Votes           YES         NO           Number of Precincts Precincts Preporti	Total	
Total Votes   3   YES   NO   2   NO   2   NO   Number of Precincts   Total Votes   4   YES   NO   1   1   Number of Precincts   Total Votes   4   YES   NO   1   1   Number of Precincts   Total Votes   4   YES   NO   1   Number of Precincts   Total Votes   4   YES   NO   NO   No   No   No   No   No   No	1	
YES         2           NO         3           AMENDMENT 2         To           Number of Precincts         4           Precincts Reporting         44           Total Votes         44           AMENDMENT 3         Tot           Number of Precincts         Frecincts Reporting           Total Votes         4           YES         3           NO         4           PROPOSITION A         Tot           Number of Precincts         Frecincts Reporting           Total Votes         44           YES         33           NO         7           PROPOSITION B         Tot           Number of Precincts         Tot           Precincts Reporting         Tot           Total Votes         42           YES         8           NO         33           CHADWICK SCHOOL         Tot           Number of Precincts         Tot           Precincts Reporting         Total Votes           YES         NO           NO         33		100.0 %
NO  AMENDMENT 2  Number of Precincts Precincts Reporting Total Votes  44  YES NO 11  AMENDMENT 3  AMENDMENT 3  Total Votes  Total Votes  Total Votes  YES NO  NUmber of Precincts Precincts Reporting Total Votes  YES NO  NO  Total Votes  YES NO  NO  Total Votes  Total Votes  Total Votes  YES NO  NO  Total Votes  YES NO  Total Votes  YES NO  Total Votes  Total Votes  YES NO  Total Votes  YES NO  Total Votes  NO  Number of Precincts Precincts Reporting Total Votes  YES NO  NO  Number of Precincts Precincts Reporting Total Votes YES NO  No  Number of Precincts Precincts Reporting Total Votes YES NO	396	
AMENDMENT 2  Number of Precincts Precincts Precincts Reporting Total Votes  AMENDMENT 3  AMENDMENT 3  Number of Precincts Precincts Precincts Reporting Total Votes  YES NO  AMENDMENT 3  Number of Precincts Precincts Precincts Reporting Total Votes  YES NO  AMENDMENT 3  Number of Precincts Precincts Precincts Reporting Total Votes  PROPOSITION A  Total Votes  YES NO  Total Votes  YES NO  Total Votes  AU  YES NO  Total Votes  YES NO  NO  Total Votes  YES NO  NO  Number of Precincts  Precincts Reporting Total Votes  YES Precincts Reporting Total Votes  YES NO  Number of Precincts  Precincts Reporting Total Votes  YES NO  Number of Precincts  Precincts Reporting Total Votes  YES NO  Number of Precincts  Precincts Reporting Total Votes  YES NO  Number of Precincts  Precincts Reporting Total Votes  YES NO  Number of Precincts  Precincts Reporting Total Votes  YES NO  Number of Precincts  Precincts Reporting Total Votes  YES NO		75.51%
AMENDMENT 2  Number of Precincts Precincts Reporting Total Votes  AMENDMENT 3  AMENDMENT 3  AMENDMENT 3  Total Votes  Total Votes  Total Votes  Total Votes  TOTO  Number of Precincts Precincts Reporting Total Votes  TOTO  Number of Precincts Precincts Reporting Total Votes  TOTO  Number of Precincts Precincts Reporting Total Votes  TOTO  PROPOSITION B  NO  TOTO  Number of Precincts Precincts Reporting Total Votes  YES NO  Number of Precincts Precincts Reporting Total Votes YES NO  Number of Precincts Precincts Reporting Total Votes YES NO	97	24.49%
Number of Precincts   Precincts Reporting   Total Votes   44     YES	, m., m., .	
Number of Precincts Reporting Total Votes AMENDMENT 3 Number of Precincts Reporting Total Votes PROPOSITION A Number of Precincts Precincts Reporting Total Votes AMENDMENT S Number of Precincts Precincts Reporting Total Votes AMENDMENT S NO AMENDMENT S Total Votes AMENDMENT S AMEND	Total	
Total Votes	1	
Total Votes	i 1	100.0 %
YES         26           NO         1           AMENDMENT 3         Tot           Number of Precincts         Total Votes           Precincts Reporting         40           YES         36           NO         40           PROPOSITION A         Tot           Number of Precincts         40           Precincts Reporting         33           NO         7           PROPOSITION B         Tot           Number of Precincts         Precincts Reporting           Total Votes         42           YES         8           NO         33           CHADWICK SCHOOL         Tot           Number of Precincts         Precincts Reporting           Total Votes         42           YES         8           NO         33           CHADWICK SCHOOL         Tot           Number of Precincts         Precincts Reporting           Total Votes         YES           NO         NO	402	
NO 1.1  AMENDMENT 3 Tot  Number of Precincts Precincts Reporting Total Votes		65.42%
AMENDMENT 3  Number of Precincts Precincts Reporting Total Votes  YES NO  NO  PROPOSITION A  Number of Precincts Precincts Reporting Total Votes  YES NO  NO  Tot  Number of Precincts Precincts Reporting Total Votes  YES NO  Tot  Number of Precincts Precincts Reporting Total Votes  YES NO  Tot  Number of Precincts Precincts Reporting Total Votes  YES NO  STOTE  Number of Precincts Precincts Reporting Total Votes  YES NO  Tot  Number of Precincts Precincts Reporting Total Votes  YES NO  Tot  Number of Precincts Precincts Reporting Total Votes YES Precincts Reporting Total Votes YES NO  Number of Precincts Precincts Reporting Total Votes YES NO		34.58%
Number of Precincts Precincts Reporting Total Votes 4.1  YES 36 NO 2  PROPOSITION A Tot Number of Precincts Precincts Reporting Total Votes 4.1  YES 33 NO 7  PROPOSITION B Total Votes 4.1  YES 33 NO 7  PROPOSITION B Total Votes 4.1  YES 33 NO 7  PROPOSITION B Total Votes 4.1  Number of Precincts Precincts Reporting 4.1  Total Votes 4.1  Number of Precincts Reporting 4.1  Total Votes 4.1  YES 33  NO 7  PROPOSITION B Total Votes 4.1  Number of Precincts Reporting 4.1  Total Votes 4.2  YES 8 NO 33  CHADWICK SCHOOL Total Votes 7  Number of Precincts Precincts Reporting 7  Total Votes 7  YES NO 33  CHADWICK SCHOOL Total Votes 7  Number of Precincts Precincts Reporting 7  Total Votes 7  YES NO 7  Number of Precincts Precincts Reporting 7  Total Votes 7  YES NO 7  Number Of Precincts Precincts Reporting 7  Total Votes 7  YES NO 7	1 1	
Number of Precincts   Precin		-
Precincts Reporting         4           YES         36           NO         3           PROPOSITION A         Tot           Number of Precincts         Total Votes           Precincts Reporting         40           YES         33           NO         7           PROPOSITION B         Tot           Number of Precincts         Tot           Precincts Reporting         42           Total Votes         42           YES         8           NO         33           CHADWICK SCHOOL         Total Votes           Number of Precincts Precincts Reporting         Total Votes           YES NO         NO	Total	
Total Votes	1	
YES         36           NO         4           PROPOSITION A         Tot           Number of Precincts         40           YES         33           NO         7           PROPOSITION B         Tot           Number of Precincts         Precincts Reporting           Total Votes         42           YES         8           NO         33           CHADWICK SCHOOL         Tot           Number of Precincts         Precincts Reporting           Total Votes         Total Votes           YES         NO           Total Votes         YES           NO         NUmber of Precincts           Precincts Reporting         Total Votes           YES         NO		100.0 %
NO PROPOSITION A  Number of Precincts Precincts Reporting Total Votes  PROPOSITION B  Tot  Number of Precincts Precincts Reporting Total Votes  PROPOSITION B  Tot  Number of Precincts Precincts Reporting Total Votes  YES NO  CHADWICK SCHOOL  Number of Precincts Precincts Reporting Total Votes  YES NO  Total Votes  YES NO  Number of Precincts Precincts Reporting Total Votes  YES NO	411	
PROPOSITION A  Number of Precincts Precincts Reporting Total Votes  YES NO  PROPOSITION B  Total Votes  Precincts Reporting Total Votes  Precincts Reporting Total Votes  Precincts Reporting Total Votes  YES NO  33  CHADWICK SCHOOL  Number of Precincts Precincts Reporting Total Votes  YES NO  Number of Precincts  Total Votes  YES NO  Number of Precincts Precincts Reporting Total Votes  YES NO  Number of Precincts Precincts Reporting Total Votes  YES NO	364	88.56%
PROPOSITION A  Number of Precincts Precincts Reporting Total Votes  40 YES NO 77  PROPOSITION B  Total Votes  Precincts Reporting Total Votes  YES NO  CHADWICK SCHOOL  Number of Precincts Precincts Reporting Total Votes  YES NO  STOCK  Number of Precincts Precincts Reporting Total Votes  YES NO  Number of Precincts Precincts Reporting Total Votes  YES NO  Number of Precincts Precincts Reporting Total Votes  YES NO  Number of Precincts Precincts Reporting Total Votes		11.44%
Number of Precincts Precincts Reporting Total Votes  YES NO  PROPOSITION B  Tot  Number of Precincts Precincts Reporting Total Votes  YES NO  CHADWICK SCHOOL  Tots  Number of Precincts Precincts Reporting Total Votes  YES NO  Tots  Number of Precincts Precincts Reporting Total Votes  YES NO  Tots  Number of Precincts Precincts Reporting Total Votes  YES NO  Tots  Number of Precincts Precincts Reporting Total Votes  YES NO  YES NO	ئات <u>ىنىدى. بىر</u>	ينبكه يناف هدهنا تا
Number of Precincts Precincts Reporting Total Votes  YES NO  PROPOSITION B  Tot  Number of Precincts Precincts Reporting Total Votes  42 YES NO  CHADWICK SCHOOL  Number of Precincts Precincts Reporting Total Votes  YES NO  Total Votes	<b></b>	
Precincts Reporting         40           YES         33           NO         7           PROPOSITION B         Tot           Number of Precincts         40           Precincts Reporting         42           Total Votes         42           YES         8           NO         33           CHADWICK SCHOOL         Total Votes           Precincts Reporting         Total Votes           YES         NO           NO         YES           NO         NO	1 otal	
Total Votes	_	0.001
YES NO 7 PROPOSITION B Tot Number of Precincts Precincts Reporting Total Votes 42 YES NO 33 CHADWICK SCHOOL Total Votes Precincts Reporting Total Votes YES NO Total Votes YES NO Total Votes Precincts Reporting Total Votes YES NO	408	.00.0 /0
PROPOSITION B  Tot  Number of Precincts  Precincts Reporting  Total Votes  YES  NO  CHADWICK SCHOOL  Total  Number of Precincts  Precincts Reporting  Total Votes  YES  NO  Total  Number of Precincts  Precincts Reporting  Total Votes  YES  NO		81.13%
PROPOSITION B  Tot  Number of Precincts Precincts Reporting Total Votes  YES  NO  CHADWICK SCHOOL  Total  Number of Precincts Precincts Reporting Total Votes  YES  NO  Total  Number of Precincts Precincts Reporting Total Votes  YES  NO		18.87%
Number of Precincts Precincts Reporting Total Votes  YES NO  CHADWICK SCHOOL  Total Votes  Precincts Reporting Total Votes  Precincts Reporting Total Votes  YES NO		10.0770
Number of Precincts Precincts Reporting Total Votes  YES NO  CHADWICK SCHOOL  Total Votes  Precincts Reporting Total Votes  Precincts Reporting Total Votes  YES NO		-
Precincts Reporting Total Votes  YES NO  CHADWICK SCHOOL  Total Number of Precincts Precincts Reporting Total Votes  YES NO	Total	
Total Votes  YES NO  STOTE  NUMBER OF Precincts  Precincts Reporting  Total Votes  YES NO	1	
YES NO 333 CHADWICK SCHOOL Total Number of Precincts Precincts Reporting Total Votes YES NO	1 1	00.0 %
YES NO 33 CHADWICK SCHOOL Total Number of Precincts Precincts Reporting Total Votes YES NO	420	
NO CHADWICK SCHOOL Total Number of Precincts Precincts Reporting Total Votes YES NO		20.24%
CHADWICK SCHOOL  Total Number of Precincts Precincts Reporting Total Votes  YES NO		79.76%
Number of Precincts Precincts Reporting Total Votes  YES NO	· •	*** **
Number of Precincts Precincts Reporting Total Votes  YES NO	T-4-1	
Precincts Reporting Total Votes YES NO		
YES NO	1	00 0 01
YES NO	1 10	00.0 %
NO	7	ET 140'
		57.14%
The state of the s		42.86%

Date:11/03/10 Time:12:59:59 Page:1 of 4

#### Summary For 2 WEST BENTON/14 LINDEN, All Counters, All Races OFFICIAL RESULTS GENERAL ELECTION

NOVEMBER 2, 2010

(2, 2010	
Num. Report Precinct 1 - Num. Reporting 1	100.00
	_
Total	
<del>-</del>	
	100.0
——·	23.72
	68.85
	5.03
	2.08
	0.339
Total	
1	1000
	100.0
	04.000
	34.909
· ·	3.179
	0.009
	_
Total	
<del>-</del>	
	00.0 9
	20.000
· · · · · · · · · · · · · · · · · · ·	30.09%
	62.94%
	6.64%
<u></u>	0.33%
Total	
	00 0 0
	00.0 %
	20.4004
	20.49%
· · · ·	79.51% 0.00%
	7
	<u> </u>
Total	
1	00.0 %
	JULI 70
	,,,
873	
REP 749 8	85.80% 14.09%
	Total    Total   1

Dina Ausself, Vickie Johns Call Essil Haren Marty

Date:11/03/10 Time:12:59:59 Page:2 of 4

## Summary For 2 WEST BENTON/14 LINDEN, All Counters, All Races OFFICIAL RESULTS

Registered Voters 1660 - Cards Cast 921	55.48%	Num. Report Precinct 1 - N	lum. Reporting 1	100.00%
ASSOC. JUDGE CIRCUIT DIV 1		<u> </u>		<del>_</del>
Number of Precincts			Total	
Precincts Reporting			I	
Total Votes			1	
LARRY LUNA			786	
Write-in Votes		RI		
William Ages 3949.	* ************************************		6	
		4 de 15/ 14 .	والها والأساطون	و منتهاضيان
ASSOC. CIRCUIT JUDGE DEIV 2				
Number of Breeinste			Total	
Number of Precincts			1	
Precincts Reporting Total Votes			I	100.0 %
			789	
JOHN WATERS		RE	EP 786	
Write-in Votes	<u> </u>		3	0.38%
PRESIDING COMMISSIONER		-		
			Total	
Number of Precincts			1	
Precincts Reporting			Ī	100.0 %
Total Votes			779	
LOU LAPAGLIA	<del></del>	RE		99.10%
Write-in Votes			7	0.90%
		w 1	a Car	
CIRCUIT CLERK				
N. 1. 65 1			Total	
Number of Precincts			1	
Precincts Reporting			1	100.0 %
Total Votes	· · · · · · · · · · · · · · · · · · ·		782	
BARBIE STILLINGS		RE	P 777	99.36%
Write-in Votes			5	0.64%
makes the minimum to the transfer of the second of the sec	and the second s		THE WAR	و مدينة جينت "
COUNTY CLERK				
				· · ·
			Total	
Number of Precincts			Total 1	
Precincts Reporting			1	100.0 %
Precincts Reporting Total Votes			1 1	100.0 %
Precincts Reporting Total Votes KAY BROWN		RE	1 1 788	
Precincts Reporting Total Votes  KAY BROWN Write-in Votes		RE	1 1 788	99.49%
Precincts Reporting Total Votes KAY BROWN	3	RE	1 1 788 P 784	99.49% 0.51%
Precincts Reporting Total Votes KAY BROWN Write-in Votes	, , , , , , , , , , , , , , , , , , , ,		1 1 788 P 784 4	99.49% 0.51%
Precincts Reporting Total Votes KAY BROWN Write-in Votes	3		1 788 P 784 4	99.49% 0.51%
Precincts Reporting Total Votes KAY BROWN Write-in Votes ECORDER OF DEEDS	,		1 788 P 784 4 Total	99.49% 0.51%
Precincts Reporting Total Votes  KAY BROWN Write-in Votes  ECORDER OF DEEDS  Number of Precincts			1 1 788 P 784 4 4 Total	99.49% 0.51%
Precincts Reporting Total Votes  KAY BROWN Write-in Votes  ECORDER OF DEEDS  Number of Precincts Precincts Reporting	,		1 1 788 P 784 4 4 Total 1 1	99.49% 0.51%
Precincts Reporting Total Votes  KAY BROWN Write-in Votes  ECORDER OF DEEDS  Number of Precincts Precincts Reporting Total Votes	2		Total 1 1 788 P 784 4 1 1 884	99.49% 0.51% 100.0 %
Precincts Reporting Total Votes KAY BROWN Write-in Votes RECORDER OF DEEDS Number of Precincts Precincts Reporting Total Votes CANDY VALDIVIA	2	DEI	Total 1 1 884 M 212	99.49% 0.51% 100.0 % 23.98%
Precincts Reporting Total Votes  KAY BROWN Write-in Votes  RECORDER OF DEEDS  Number of Precincts Precincts Reporting Total Votes			Total 1 1 884 M 212	99.49% 0.51% 100.0 %

# Election Summary Report CHRISTIAN CO MO

Date:11/03/10 Time:12:59:59 Page:3 of 4

### GENERAL ELECTION

Summary For 2 WEST BENTON/14 LINDEN, All Counters, All Races
OFFICIAL RESULTS
GENERAL ELECTION
NOVEMBER 2, 2010

Registered Voters 1660 - Cards Cast 921 55.489	% Num. Report Precinct 1 - Num. Reporting 1	100.00%
PROSECUTING ATTORNEY	-	
Number of Precincts	Total	
Precincts Reporting	1	1000
Total Votes	1	100.0 %
AMY FITE	795	
Write-in Votes	REP 788	99.12%
description of the second of t	<u>~ ~ 7</u>	0.88%
COUNTY AUDITOR		
	T-4-1	
Number of Precincts	Total	
Precincts Reporting	$\frac{1}{r}$	100 0 07
Total Votes	1	100.0 %
SUSAN G. YARNELL	789	00.110/
Write-in Votes	REP 782	99.11%
<u> </u>	7	0.89%
COLLECTOR OF REVENUE		مرحو المناسبة المناسبة
TODES TO THE TENTE	5 Th. 1	
Number of Precincts	Total	
Precincts Reporting		1000 0 07
Total Votes		100.0 %
TED NICHOLS	802 REP 797	00.0004
Write-in Votes		99.38%
•	5	0.62%
MO SUP JUDGE FISCHER		
	· Total	r
Number of Precincts	1	
Precincts Reporting	1	100.0 %
Total Votes		
YES	585	76.27%
NO	182	23.73%
	The same of the sa	T. Burnelle
APPEALS JUDGE BARNEY		
N. 1. OD	Total	1
Number of Precincts	1	
Precincts Reporting	1	100.0 %
Total Votes		
YES	558	73.23% .
NO		26.77%
APPEALS JUDGE BURRELL	A Bridge (2.1) White and the second of the s	
AFFEALS JUDGE BURKELL	Tabel	ĺ
Number of Precincts	Total	•
Precincts Reporting	1	100000
Total Votes	I )	100.0, %
YES	767	70.4007
NO	609	79.40%
	158	20.60%

Date:11/03/10 Time:12:59:59 Page:4 of 4

## Summary For 2 WEST BENTON/14 LINDEN, All Counters, All Races OFFICIAL RESULTS

Registered Voters 1660 - Cards Cast 921 55.48%	Num. Report Precinct 1 - Num. Reporting 1	100.00%
AMENDMENT 1		
Number of Precincts	Total	
Precincts Reporting	1	
Total Votes		100.0 %
YES		
NO	609	
NO	257	
AMENDMENT 2	The state of the s	் இடிப்புள்
	Total	
Number of Precincts	1	
Precincts Reporting	<del>"</del>	100.0 %
Total Votes	875	
YES	582	66.51%
NO	293	33.49%
	* "P **_3_	23.1370
AMENDMENT 3		
	Total	
Number of Precincts	1	
Precincts Reporting	1	100.0 %
Total Votes	897	
YES	803	89.52%
NO	94	10.48%
a second of the	The second secon	er en la grande
PROPOSITION A		
N. 1. OD 1.	Total	
Number of Precincts	1	
Precincts Reporting	1	100.0 %
Total Votes	892	
YES	702	78.70%
NO	190	21.30%
The Section of the Se	W 179	
PROPOSITION B	-	-
Number of Precincts	Total	1
Precincts Reporting	1	
Total Votes		100.0 %
	910	:
YES NO	251	27.58%
INL J	659	72,42%

Date:11/03/10 Time:13:00:11 Page:1 of 4

### Summary For 4 CHADWICK/16 SOUTH LINN, All Counters, All Races

OFFICIAL RESULTS GENERAL ELECTION NOVEMBER 2, 2010

	NOVEMBER	2, 2010			
Registered Voters 400 - Cards Cast 233	58.25%	Num. Report Precinct	I - Num. Rep	orting 1	100.00
U.S. SENATOR	7 + WA		<del></del>		
Number of Precincts				Total	
Precincts Reporting				1	100.0 %
Total Votes				226	100.0 %
ROBIN CARNAHAN	<del></del>		DEM		20.760
ROY BLUNT			REP	65	28.769
JONATHAN DINE				136	60.189
JERRY BECK			LIB CST	9	3.989
Write-in Votes			CSI	16 0	7.089
Witto III Votes	A year	<u> </u>		<u> </u>	0.009
STATE AUDITOR	<del>-</del>				
				Total	
Number of Precincts				1	
Precincts Reporting				1	100.0
Total Votes				224	
SUSAN MONTEE			DEM	88	39.299
TOM SCHWEICH			REP	127	56.709
CHARLES W. BAUM			LIB	9	4.029
Write-in Votes	No. 12 William			0	0.009
U.S. REP DIST 7	** **	· · · · · · · · · · · · · · · · · · ·	<del></del> .	- 1000	
				Total	•
Number of Precincts				1	
Precincts Reporting					100.0 9
Total Votes				229	
SCOTT ECKERSLEY			DEM	67	29.269
BILLY LONG			REP	131	57.219
KEVIN CRAIG			LIB	30	13.109
Write-in Votes	The second secon	Section 1 to the section of the sect	*-	1	0,449
STATE SENATE 20		<del></del> ·			
31 1 CD 11 .				Total	
Number of Precincts				1	
Precincts Reporting					100.0 %
Total Votes				224	
TERRY TRAW			DEM	61	27.23%
JAY WASSON			REP	163	72.77%
Write-in Votes	•	· ·		<u>0</u>	0.00%
STATE REP DIST 142	•			<del></del>	
Number of Precincts				Total	
				1	100 0 0
Precincts Reporting					100.0 %
Total Votes			nnn	225	06.655
RAYMOND (RAY) WETER			REP	195	86.67%
BRADLEY W. STUBBS			LIB	30	13.33%
Write-in Votes				0	0.00%

Hisa Russel, chickie Johns Cale Esseit Faren Monly

Date:11/03/10 Time:13:00:11 Page:2 of 4

### Summary For 4 CHADWICK/16 SOUTH LINN, All Counters, All Races

OFFICIAL RESULTS GENERAL ELECTION NOVEMBER 2, 2010

Registered Voters 400 - Cards Cast 233 58.25%	Num. Report Precinct 1 - Num. Reporting 1	100.00%
ASSOC. JUDGE CIRCUIT DIV 1		
Number of Precincts	Total	
Precincts Reporting	1	100.0 %
Total Votes	189	100.0 78
LARRY LUNA	REP 186	98.41%
Write-in Votes	3	1.59%
The state of the s	THERE IS IN HOUSE THE THE THE THE THE THE THE THE THE TH	- 1
ASSOC. CIRCUIT JUDGE DEIV 2		<u> </u>
Number of Precincts	Total	
Precincts Reporting	1	100.0 %
Total Votes	196	100.0 70
JOHN WATERS		100.00%
Write-in Votes	0	0.00%
17110 III 1 0000		• •
PRESIDING COMMISSIONER		
THE DISTRICT COMMISSION AND THE STATE OF THE	Total	
Number of Precincts	1	
Precincts Reporting	Ī	100.0 %
Total Votes	185	
LOU LAPAGLIA	REP 182	98.38%
Write-in Votes	3	1.62%
CIRCUIT CLERK	Total	
Number of Precincts	1	
Precincts Reporting	1	100.0 %
Total Votes	187	
BARBIE STILLINGS	REP 187	100.00%
Write-in Votes	0	0.00%
COUNTY CLERK	Total	
Number of Precincts	1	
Precincts Reporting	1	100.0 %
Total Votes	192	
KAY BROWN	REP 191	99.48%
Write-in Votes	1	0.52%
The Control of the Co		
RECORDER OF DEEDS		
	Total	
Number of Precincts	1	100000
Precincts Reporting		100.0 %
Total Votes	214	00.5001
CANDY VALDIVIA	DEM 61	28.50%
KELLY BLUNT-HALL	REP 152	71.03%
Write-in Votes	1	0.47%

Date:11/03/10 Time:13:00:11 Page:3 of 4

## Summary For 4 CHADWICK/16 SOUTH LINN, All Counters, All Races OFFICIAL RESULTS

Registered Voters 400 - Cards Cast 233	58.25% Num. Report Precinct 1 - Num. Reporting 1	100.00
PROSECUTING ATTORNEY		
Number of Precincts	Total	
Precincts Reporting	1	100.0 %
Total Votes	188	100.0 /
AMY FITE	REP 185	98.40%
Write-in Votes	3	1.60%
and showing the appropriate of the state of	AN TOTAL AT ANY AND	1,002 way "
COUNTY AUDITOR		
	Total	
Number of Precincts	1	
Precincts Reporting	1	100.0
Total Votes	184	
SUSAN G. YARNELL	REP 184	100.009
Write-in Votes	0	0.009
and section in sectional and	عشكامه وهاد الأخالا المحادث المحادث والمتادية والمتادية	Tunc34Tanim
COLLECTOR OF REVENUE	m . 1	
No Lange of Dung in sta	Total	
Number of Precincts	1	1000
Precincts Reporting		100.0
Total Votes	191 REP 190	00.490
TED NICHOLS	_	99.489
Write-in Votes	1	0.529
MO SUP JUDGE FISCHER		
	Total	
Number of Precincts	1	
Precincts Reporting	1	100.0 9
Total Votes	183	
YES	107	58.479
NO	76	41.539
St. Sank		mi E
APPEALS JUDGE BARNEY	m . 1	
	Total	
Number of Precincts	Ţ	1000
Precincts Reporting	1	100.0 9
Total Votes	181	## 15-
YES	107	59.129
NO	74	40.889
APPEALS JUDGE BURRELL		
	Total	
Number of Precincts	I	
Precincts Reporting	Ĭ	100.0 %
Total Votes	_184_	
YES	112	60.87%
		39.13%

Date:11/03/10 Time:13:00:11 Page:4 of 4

### Summary For 4 CHADWICK/16 SOUTH LINN, All Counters, All Races

OFFICIAL RESULTS GENERAL ELECTION NOVEMBER 2, 2010

AMENDMENT 3  Number of Precincts Precincts Reporting Total Votes  YES NO  PROPOSITION A  Number of Precincts Precincts Reporting Total Votes  YES NO  PROPOSITION B  Number of Precincts Precincts Reporting Total Votes YES NO  CHADWICK SCHOOL  Number of Precincts Precincts Reporting Total Votes YES NO	Reporting 1	100.009
Precincts Reporting Total Votes YES NO  AMENDMENT 2  Number of Precincts Precincts Reporting Total Votes YES NO  AMENDMENT 3  Number of Precincts Precincts Reporting Total Votes YES NO  AMENDMENT 3  Number of Precincts Precincts Reporting Total Votes YES NO  PROPOSITION A  Number of Precincts Precincts Reporting Total Votes YES NO  PROPOSITION B  Number of Precincts Precincts Reporting Total Votes YES NO  PROPOSITION B  Number of Precincts Precincts Reporting Total Votes YES NO  CHADWICK SCHOOL  Number of Precincts Precincts Reporting Total Votes YES NO		
Precincts Reporting Total Votes YES NO  AMENDMENT 2  Number of Precincts Precincts Reporting Total Votes YES NO  AMENDMENT 3  Number of Precincts Precincts Reporting Total Votes YES NO  AMENDMENT 3  Number of Precincts Precincts Reporting Total Votes YES NO  PROPOSITION A  Number of Precincts Precincts Reporting Total Votes YES 'NO  PROPOSITION B  Number of Precincts Precincts Reporting Total Votes YES 'NO  PROPOSITION B  Number of Precincts Precincts Reporting Total Votes YES NO  CHADWICK SCHOOL  Number of Precincts Precincts Reporting Total Votes YES NO	Total	
Total Votes YES NO  AMENDMENT 2  Number of Precincts Precincts Reporting Total Votes YES NO  AMENDMENT 3  Number of Precincts Precincts Reporting Total Votes YES NO  PROPOSITION A  Number of Precincts Precincts Reporting Total Votes YES NO  PROPOSITION A  Number of Precincts Precincts Reporting Total Votes YES NO  CHADWICK SCHOOL  Number of Precincts Precincts Reporting Total Votes YES NO  CHADWICK SCHOOL  Number of Precincts Precincts Reporting Total Votes	1	100.0 %
YES NO  AMENDMENT 2  Number of Precincts Precincts Reporting Total Votes  YES NO  AMENDMENT 3  Number of Precincts Precincts Reporting Total Votes  YES NO  PROPOSITION A  Number of Precincts Precincts Reporting Total Votes  YES NO  PROPOSITION B  Number of Precincts Precincts Reporting Total Votes  YES 'NO  CHADWICK SCHOOL  Number of Precincts Precincts Reporting Total Votes  YES NO  CHADWICK SCHOOL  Number of Precincts Precincts Reporting Total Votes	207	100.0 %
NO  AMENDMENT 2  Number of Precincts Precincts Reporting Total Votes YES NO  AMENDMENT 3  Number of Precincts Precincts Reporting Total Votes YES NO  PROPOSITION A  Number of Precincts Precincts Reporting Total Votes YES NO  PROPOSITION B  Number of Precincts Precincts Reporting Total Votes YES NO  CHADWICK SCHOOL  Number of Precincts Precincts Reporting Total Votes YES NO	158	76.33%
AMENDMENT 2  Number of Precincts Precincts Reporting Total Votes YES NO  AMENDMENT 3  Number of Precincts Precincts Reporting Total Votes YES NO  PROPOSITION A  Number of Precincts Precincts Reporting Total Votes YES NO  PROPOSITION B  Number of Precincts Precincts Reporting Total Votes YES NO  CHADWICK SCHOOL  Number of Precincts Precincts Reporting Total Votes YES NO  CHADWICK SCHOOL  Number of Precincts Precincts Reporting Total Votes	49	
Number of Precincts Precincts Reporting Total Votes YES NO  AMENDMENT 3  Number of Precincts Precincts Reporting Total Votes YES NO  PROPOSITION A  Number of Precincts Precincts Reporting Total Votes YES NO  PROPOSITION B  Number of Precincts Precincts Reporting Total Votes YES 'NO  PROPOSITION B  Number of Precincts Precincts Reporting Total Votes YES NO  CHADWICK SCHOOL  Number of Precincts Precincts Reporting Total Votes	***	
Precincts Reporting Total Votes YES NO  AMENDMENT 3  Number of Precincts Precincts Reporting Total Votes YES NO  PROPOSITION A  Number of Precincts Precincts Reporting Total Votes YES NO  PROPOSITION B  Number of Precincts Precincts Reporting Total Votes YES NO  PROPOSITION B  Number of Precincts Precincts Reporting Total Votes YES NO  CHADWICK SCHOOL  Number of Precincts Precincts Reporting Total Votes YES NO  CHADWICK SCHOOL  Number of Precincts Precincts Reporting Total Votes		
Precincts Reporting Total Votes YES NO  AMENDMENT 3  Number of Precincts Precincts Reporting Total Votes YES NO  PROPOSITION A  Number of Precincts Precincts Reporting Total Votes YES NO  PROPOSITION B  Number of Precincts Precincts Reporting Total Votes YES NO  PROPOSITION B  Number of Precincts Precincts Reporting Total Votes YES NO  CHADWICK SCHOOL  Number of Precincts Precincts Reporting Total Votes YES NO  CHADWICK SCHOOL  Number of Precincts Precincts Reporting Total Votes	Total 1	
Total Votes YES NO  AMENDMENT 3  Number of Precincts Precincts Reporting Total Votes YES NO  PROPOSITION A  Number of Precincts Precincts Reporting Total Votes YES 'NO  PROPOSITION B  Number of Precincts Precincts Reporting Total Votes YES 'NO  CHADWICK SCHOOL  Number of Precincts Precincts Reporting Total Votes YES NO  CHADWICK SCHOOL  Number of Precincts Precincts Reporting Total Votes	_	100.0 %
YES NO  AMENDMENT 3  Number of Precincts Precincts Reporting Total Votes  YES NO  PROPOSITION A  Number of Precincts Precincts Reporting Total Votes  YES 'NO  PROPOSITION B  Number of Precincts Precincts Reporting Total Votes  YES NO  CHADWICK SCHOOL  Number of Precincts Precincts Reporting Total Votes  YES NO  CHADWICK SCHOOL  Number of Precincts Precincts Reporting Total Votes	220	
NO  AMENDMENT 3  Number of Precincts Precincts Reporting Total Votes YES NO  PROPOSITION A  Number of Precincts Precincts Reporting Total Votes YES 'NO  PROPOSITION B  Number of Precincts Precincts Reporting Total Votes YES NO  CHADWICK SCHOOL  Number of Precincts Precincts Reporting Total Votes YES NO  CHADWICK SCHOOL  Number of Precincts Precincts Reporting Total Votes		63.18%
Number of Precincts Precincts Reporting Total Votes YES NO  PROPOSITION A  Number of Precincts Precincts Reporting Total Votes YES 'NO  PROPOSITION B  Number of Precincts Precincts Reporting Total Votes YES 'NO  CHADWICK SCHOOL  Number of Precincts Precincts Reporting Total Votes YES NO	81	
Number of Precincts Precincts Reporting Total Votes  YES NO  PROPOSITION A  Number of Precincts Precincts Reporting Total Votes  YES 'NO  PROPOSITION B  Number of Precincts Precincts Reporting Total Votes  YES 'NO  CHADWICK SCHOOL  Number of Precincts Precincts Reporting Total Votes  YES NO	* - * #2	مر د کیک م
Precincts Reporting Total Votes  YES NO  PROPOSITION A  Number of Precincts Precincts Reporting Total Votes  YES NO  PROPOSITION B  Number of Precincts Precincts Reporting Total Votes  YES NO  CHADWICK SCHOOL  Number of Precincts Precincts Reporting Total Votes  YES NO		
Precincts Reporting Total Votes  YES NO  PROPOSITION A  Number of Precincts Precincts Reporting Total Votes  YES NO  PROPOSITION B  Number of Precincts Precincts Reporting Total Votes  YES NO  CHADWICK SCHOOL  Number of Precincts Precincts Reporting Total Votes  YES NO	Total	
Total Votes YES NO  PROPOSITION A  Number of Precincts Precincts Reporting Total Votes YES 'NO  PROPOSITION B  Number of Precincts Precincts Reporting Total Votes YES NO  CHADWICK SCHOOL  Number of Precincts Precincts Reporting Total Votes YES NO	Į.	
YES NO  PROPOSITION A  Number of Precincts Precincts Reporting Total Votes YES NO  PROPOSITION B  Number of Precincts Precincts Reporting Total Votes YES NO  CHADWICK SCHOOL  Number of Precincts Precincts Reporting Total Votes YES NO		100.0 %
PROPOSITION A  Number of Precincts Precincts Reporting Total Votes YES NO  PROPOSITION B  Number of Precincts Precincts Reporting Total Votes YES NO  CHADWICK SCHOOL  Number of Precincts Precincts Reporting Total Votes YES NO	223	00.040
PROPOSITION A  Number of Precincts Precincts Reporting Total Votes  YES 'NO  PROPOSITION B  Number of Precincts Precincts Reporting Total Votes  YES NO  CHADWICK SCHOOL  Number of Precincts Precincts Reporting Total Votes  YES NO		89.24%
PROPOSITION A  Number of Precincts Precincts Reporting Total Votes  YES 'NO  PROPOSITION B  Number of Precincts Precincts Reporting Total Votes  YES NO  CHADWICK SCHOOL  Number of Precincts Precincts Reporting Total Votes	24	10.76%
Precincts Reporting Total Votes  YES 'NO  PROPOSITION B  Number of Precincts Precincts Reporting Total Votes  YES NO  CHADWICK SCHOOL  Number of Precincts Precincts Reporting Total Votes  Total Votes	<del></del>	
Precincts Reporting Total Votes  YES 'NO  PROPOSITION B  Number of Precincts Precincts Reporting Total Votes  YES NO  CHADWICK SCHOOL  Number of Precincts Precincts Reporting Total Votes  Total Votes	Total	
Total Votes  YES  'NO  PROPOSITION B  Number of Precincts Precincts Reporting Total Votes  YES NO  CHADWICK SCHOOL  Number of Precincts Precincts Reporting Total Votes	I	
YES NO  PROPOSITION B  Number of Precincts Precincts Reporting Total Votes YES NO  CHADWICK SCHOOL  Number of Precincts Precincts Reporting Total Votes		100.0 %
Number of Precincts Precincts Reporting Total Votes YES NO  CHADWICK SCHOOL  Number of Precincts Precincts Reporting Total Votes	223	
PROPOSITION B  Number of Precincts Precincts Reporting Total Votes YES NO  CHADWICK SCHOOL  Number of Precincts Precincts Reporting Total Votes		81.61%
PROPOSITION B  Number of Precincts Precincts Reporting Total Votes  YES NO  CHADWICK SCHOOL  Number of Precincts Precincts Reporting Total Votes	41	18.39%
Number of Precincts Precincts Reporting Total Votes  YES NO  CHADWICK SCHOOL  Number of Precincts Precincts Reporting Total Votes	7	* * '
Precincts Reporting Total Votes YES NO  CHADWICK SCHOOL  Number of Precincts Precincts Reporting Total Votes	Tatal	
Precincts Reporting Total Votes YES NO  CHADWICK SCHOOL  Number of Precincts Precincts Reporting Total Votes	Total 1	
Total Votes  YES NO  CHADWICK SCHOOL  Number of Precincts Precincts Reporting Total Votes	_	100.0 %
YES NO  CHADWICK SCHOOL  Number of Precincts Precincts Reporting Total Votes	229	100.0 /
NO CHADWICK SCHOOL  Number of Precincts Precincts Reporting Total Votes	50	21.83%
CHADWICK SCHOOL  Number of Precincts  Precincts Reporting  Total Votes	179	78.17%
Number of Precincts Precincts Reporting Total Votes	173	70.1770
Precincts Reporting Total Votes		
Precincts Reporting Total Votes	Total	
Total Votes	1	
	1	100.0 %
YIMO	228	
YES	129	56.58%
NO		43.42%

Date:11/03/10 Time:13:00:23 Page:1 of 4

### Summary For 5 RIVERSIDE 1, All Counters, All Races OFFICIAL RESULTS

GENERAL ELECTION NOVEMBER 2, 2010

Registered Voters 2269 - Cards Cast 1072 47.25%	Num. Report Precinct 1 - Num. Reporting 1	100.00%
U.S. SENATOR		
37 t CD t	Total	
Number of Precincts	1	
Precincts Reporting	1	100.0 %
Total Votes	1063	
ROBIN CARNAHAN	DEM 214	20.13%
ROY BLUNT	REP 797	74.98%
JONATHAN DINE	LIB 30	2.82%
JERRY BECK	CST 19	1.79%
Write-in Votes	3	0.28%
STATE AUDITOR	The state of the s	
	. Total	
Number of Precincts	1	
Precincts Reporting	1	100.0 %
Total Votes	1054	
SUSAN MONTEE	DEM 276	26.19%
TOM SCHWEICH	REP 742	70.40%
CHARLES W. BAUM	LIB 33	3.13%
Write-in Votes	3	0.28%
J.S. REP DIST 7	<u> </u>	aF <del>P</del>
	Total	
Number of Precincts	1	
Precincts Reporting	1	100.0 %
Total Votes	1057	100.0 /
SCOTT ECKERSLEY	DEM 281	26.58%
BILLY LONG	REP 697	
KEVIN CRAIG	LIB 78	7.38%
Write-in Votes	1	0.09%
CTATE GENTATE 20	and the second of the second o	· · · · · ·
STATE SENATE 20	Total	
Number of Precincts	1	
Precincts Reporting	<del>-</del>	100.0 %
Total Votes	1045	100.0 /0
TERRY TRAW	DEM 168	16 000/
JAY WASSON	REP 877	16.08% 83.92%
Write-in Votes	0	0.00%
TATE DED DIET 142		
STATE REP DIST 142	Total	
Number of Precincts	1	
Precincts Reporting	1	100.0 %
Total Votes	1023	/ 0
RAYMOND (RAY) WETER	REP 896	87.59%
BRADLEY W. STUBBS	LIB 123	12.02%
Write-in Votes	4	0.39%
11.15 S = 2.5		

Don Misself, Vickie Johns Call Essel From Mosty

Date:11/03/10 Time:13:00:23 Page:2 of 4

## Summary For 5 RIVERSIDE 1, All Counters, All Races OFFICIAL RESULTS

Registered Voters 2269 - Cards Cast 1072 47.25%	Num. Report Precinct 1 - Num. Rep	orting 1	100.00%
ASSOC. JUDGE CIRCUIT DIV 1			
N		Total	ı
Number of Precincts		1	
Precincts Reporting		1	100.0 %
Total Votes		941	
LARRY LUNA	REP	933	
Write-in Votes		<u> </u>	
ASSOC. CIRCUIT JUDGE DEIV 2		** \Ago.	
		Total	ļ
Number of Precincts		1	Ç
Precincts Reporting		1	100.0 %
Total Votes		945	
JOHN WATERS	REP	940	
Write-in Votes	ay of any	5	
PRESIDING COMMISSIONER	اه کا این این این این این این این این این ای	in Calou	
TRESIDING COMMISSIONER		Total	į
Number of Precincts		1	
Precincts Reporting		1	100.0 %
Total Votes		934	
LOU LAPAGLIA	REP	926	99.14%
Write-in Votes		8	0.86%
Here & Total			<del> </del>
CIRCUIT CLERK			
Number of Precincts		Total	•
Precincts Reporting		I	100 0 0/
Total Votes		1 932	100.0 %
BARBIE STILLINGS	REP		98.71%
Write-in Votes	KEF	12	96.71% 1.29% *
WING III VOICE	* *	12	1.2570 *
COUNTY CLERK	, vai		1
37 1 CD 4		Total	軟
Number of Precincts		1	100000
Precincts Reporting Total Votes			100.0 %:
	DED	936	00.150/
KAY BROWN Write-in Votes	REP	928	99.15%
Wille-III Votes	<del>and provide the control of the cont</del>	8	0.85%
RECORDER OF DEEDS			1
		Total	ļ
Number of Precincts		1	
Precincts Reporting		1	100.0 %
Total Votes		1035	
CANDUALIDADA			
CANDY VALDIVIA	DEM	234	22.61%
KELLY BLUNT-HALL Write-in Votes	DEM REP	234 796	22.61% 76.91%

Date:11/03/10 Time:13:00:23 Page:3 of 4

## Summary For 5 RIVERSIDE 1, All Counters, All Races OFFICIAL RESULTS

Registered Voters 2269 - Cards Cast 1072 47.25%	Num. Report Precinct 1 - Num. Reporting 1	100.009
PROSECUTING ATTORNEY		<u></u>
Number of Precincts	Total	
Precincts Reporting	1	100 0 0
Total Votes	1 944	100.0 %
AMY FITE	REP 938	99.36%
Write-in Votes	6 KEF	-
7.7.1. 2. 7. 7. 7. 7. 7. 7. 7. 7. 7. 7. 7. 7. 7.	U	0.047
COUNTY AUDITOR		
Number of Precincts	Total	
Precincts Reporting	Ţ	100 0 0
Total Votes	1	100.0 %
SUSAN G. YARNELL	942 REP 935	00.260
Write-in Votes	7 KEP 935	
Francis Burst & State & State & Control & Cont		0.747
COLLECTOR OF REVENUE		
	Total	
Number of Precincts	1	
Precincts Reporting	I	100.0 %
Total Votes	958	
TED NICHOLS	REP 951	99.27%
Write-in Votes	7	0.73%
The state of the s	20 TAN	* # <del>**</del>
MO SUP JUDGE FISCHER		
	Total	
Number of Precincts	1	
Precincts Reporting		100.0 %
Total Votes	916	
YES		74.89%
NO	230	25.11%
· · · · · · · · · · · · · · · · · · ·	, w	· · ·
APPEALS JUDGE BARNEY		
NI I CD I I	Total	
Number of Precincts	1	
Precincts Reporting		100.0 %
Total Votes	910	
YES	660	72.53%
NO	250	27.47%
APPEALS JUDGE BURRELL		Mar ac
	Total	
Number of Precincts	1	
Precincts Reporting	1	100.0 %
Total Votes	920	
YES	690	75.00%
МО	230	25.00%
		~17 _

Date:11/03/10 Time:13:00:23 Page:4 of 4

#### Summary For 5 RIVERSIDE 1, All Counters, All Races OFFICIAL RESULTS GENERAL ELECTION

Registered Voters 2269 - Cards Cast 1072 47.25	% Num. Report Precinct 1 - Num. Reporting 1	100.00%
AMENDMENT 1		
	Total	
Number of Precincts	1	
Precincts Reporting		100.0 %
Total Votes	1017	
YES	785	
NO	232	22.81%
AMENDMENT 2		•
	Total	
Number of Precincts	1	
Precincts Reporting	1	100.0 %
Total Votes	1030	
YES	662	64.27%
NO	368	35,73%
<del></del>	The second secon	72
AMENDMENT 3		
	Total	
Number of Precincts	1	
Precincts Reporting		100.0 %
Total Votes	1052	
YES	933	
NO	119	11.31%
PROPOSITION A		:
PROPOSITION A	Total	
Number of Precincts	10121	
Precincts Reporting		100.0 %
Total Votes	1036	100.0 %
YES	796	76.83%
NO NO	240	23.17%
NO NO	240	23.1770
PROPOSITION B		1
	Total	į
Number of Precincts	1	
Precincts Reporting	1	100.0 %
Total Votes	1058	
YES	442	41.78%
NO	616	58.22%
L		

Date:11/03/10 Time:13:00:33 Page:1 of 4

#### Summary For 6 CASSIDY, All Counters, All Races

OFFICIAL RESULTS GENERAL ELECTION NOVEMBER 2, 2010

Registered Voters 2312 - Cards Cast 936 40.48%	Num. Report Precinct 1 - Num. Reporting 1	100.00%
U.S. SENATOR		
Number of Precincts	Total 1	
Precincts Reporting	-	100.0 %
Total Votes	926	100.0 %
ROBIN CARNAHAN		19.98%
ROY BLUNT		
JONATHAN DINE		
JERRY BECK	LIB 30	
Write-in Votes	CST 27	
Wille-III Votes	3	0.32%
STATE AUDITOR		76
No. 1 and CD . 1 at	Total	
Number of Precincts	1	
Precincts Reporting	1	100.0 %
Total Votes	914	
SUSAN MONTEE	DEM 246	26.91%
TOM SCHWEICH	REP 637	69.69%
CHARLES W. BAUM	LIB 30	3.28%
Write-in Votes	1	0.11%
U.S. REP DIST 7	age American programme and the same of the	A
0.5. REF DIST /	Total	
Number of Precincts	1	
Precincts Reporting	-	100.0 %
Total Votes	923	100.0 70
SCOTT ECKERSLEY	DEM 245	26.54%
BILLY LONG	REP 611	66.20%
KEVIN CRAIG	LIB 64	6.93%
Write-in Votes	3	0.33%
**************************************		0.33%
STATE SENATE 20		
Number of Precincts	Total	
Precincts Reporting	I	100000
Total Votes		100.0 %
TERRY TRAW	912	17 2007
JAY WASSON	DEM 158	17.32%
Write-in Votes	REP 753	82.57%
Write-Hr Votes	<u> </u>	0.11%
STATE REP DIST 142	<u> </u>	•
	Total	
Number of Precincts	1	
Precincts Reporting		100.0 %
Total Votes	887	

Fin Russel, Vickie Johns Ball Esseih Knen Mosely

REP

LIB

781

88.05%

0.23%

104 11.72%

RAYMOND (RAY) WETER

BRADLEY W. STUBBS

Write-in Votes

Date:11/03/10 Time:13:00:34 Page:2 of 4

#### Summary For 6 CASSIDY, All Counters, All Races

OFFICIAL RESULTS GENERAL ELECTION NOVEMBER 2, 2010

Registered Voters 2312 - Cards Cast 936 40.48%	Num. Report Precinct 1 - Num. Reporting 1	100.00%
ASSOC. JUDGE CIRCUIT DIV 1		
Noushan of Bassiness	Total	
Number of Precincts Precincts Reporting	I	100 0 0/
Total Votes		100.0 %
LARRY LUNA	833 PED 827	00.200/
Write-in Votes	REP 827	
WINC-III VOICS	6	0.72%
ASSOC. CIRCUIT JUDGE DEIV 2		7
Number of Precincts	Total	
	I 1	100.0 %
Precincts Reporting Total Votes	834	100.0 %
JOHN WATERS	REP 829	99.40%
Write-in Votes	KEP 829 5	
Witte-III Votes		0.60%
PRESIDING COMMISSIONER		
	Total	
Number of Precincts	1	
Precincts Reporting	1	100.0 %
Total Votes	820	
LOU LAPAGLIA	REP 815	99.39%
Write-in Votes	5	0.61%
Ø) A *		
CIRCUIT CLERK	Tabl	
Number of Precincts	Total 1	
Precincts Reporting	<del>-</del>	100.0 %
Total Votes	827	100.0 %
BARBIE STILLINGS	REP 820	99.15%
Write-in Votes	REF 620 7	0.85%
Milite-iii Agrez		0.6576
COUNTY CLERK		ľ
Number of Precincts	Total	į
Precincts Reporting	1	100.0 %
Total Votes	830	100.0 78
KAY BROWN	REP 826	99.52%
Write-in Votes	4	0.48%
The state of the s	The second secon	7.4070
RECORDER OF DEEDS		
	Total	l
Number of Precincts	1	
Precincts Reporting	1	100.0 %
Total Votes	901	
CANDY VALDIVIA	DEM 208	23.09%
		23.09% 76.91%

Date:11/03/10 Time:13:00:34 Page:3 of 4

# Summary For 6 CASSIDY, All Counters, All Races OFFICIAL RESULTS

OFFICIAL RESULTS GENERAL ELECTION NOVEMBER 2, 2010

Registered Voters 2312 - Cards Cast 936 40.48%	Num. Report Precinct 1 - Num. Reporting 1	100.00%
PROSECUTING ATTORNEY		
	Total	
Number of Precincts	1	
Precincts Reporting		100.0 %
Total Votes	832	
AMY FITE	REP 828	99.52%
Write-in Votes	4	0.48%
Section Control of the Control of th	A CONTRACT OF THE PROPERTY OF	
COUNTY AUDITOR		
	Total	,
Number of Precincts	1	
Precincts Reporting		100.0 %
Total Votes	825	<del></del>
SUSAN G. YARNELL	REP 823	99.76%
Write-in Votes	2	0.24%
e min state of the	And the second s	p. M
COLLECTOR OF REVENUE		
<b>  * *</b>	Total	
Number of Precincts	1	
Precincts Reporting	1	100.0 %
Total Votes	832	
TED NICHOLS		99.88%
Write-in Votes	1	0.12%
	-	V. Great
MO SUP JUDGE FISCHER		
MO SOF JODGE FISCHER	Total	
Number of Precincts	1	
	<del>-</del>	100.0 %
Precincts Reporting	804	100.0 70
Total Votes	643	79.98%
YES	161	20.02%
NO		ZU.UZ/0
		_
APPEALS JUDGE BARNEY	Tatal	
	Total	,
Number of Precincts	1	100 0 07
Precincts Reporting		100.0 %
Total Votes	799	
YES	621	77.72%
NO	178	22.28%
The same of the sa	A graduation of the process of the graduation of the process of th	make and the first
APPEALS JUDGE BURRELL	Total	
N. I. Charles	1011	
Number of Precincts		100.0 %
Precincts Reporting	804	100.0 /0
Total Votes		91 500/
YES	656	81.59%
NO	148	18.41%
च राष्ट्रका	그 그 그 그 그 그 그 그 그 그 그 그 그 그 그 그 그 그 그	4.0

Date:11/03/10 Time:13:00:34 Page:4 of 4

## Summary For 6 CASSIDY, All Counters, All Races OFFICIAL RESULTS

Registered Voters 2312 - Cards Cast 936	40.48%	Num. Report Precinct 1 - Num. Reporting 1 1	00.00%
AMENDMENT 1			
		Total	
Number of Precincts		I	
Precincts Reporting		1 10	0.0 %
Total Votes		884	
YES		705 7	9.75%
NO		179 2	0.25%
A SE SECTION OF SECTION ASSESSMENT OF SECTIO	ana 1 h.	is a set to the set th	mirità.
AMENDMENT 2			
Norman of Process		Total	
Number of Precincts		1	
Precincts Reporting			ِ % 0.0
Total Votes		901	
YES			8.81% ;
NO			1.19%
	N 21 M year carrier wa	The second of the first of the second of the	
AMENDMENT 3		Total	
Number of Precincts		10131	1
Precincts Reporting		<del>-</del>	0.0 %
Total Votes		922	U.U 70
YES			1 210/
NO		81	I.21% ; 8.79% ;
The Control of the Co	14	01 (	0./270
PROPOSITION A			
		Total	ļ
Number of Precincts		1	3
Precincts Reporting		# · · · · · · · · · · · · · · · · · · ·	0.0 %
Total Votes		903	,,,
YES			5.64%
NO			1.36% :
*	·	The state of the s	
PROPOSITION B	· · · · · · · ·		7
		Total	ĺ
Number of Precincts		1	
Precincts Reporting			).0 % -
Total Votes		924	
YES			.16%
NO		516 55	5.84%

Date:11/03/10 Time:13:00:40 Page:1 of 4

### Summary For 7 WEST FINLEY, All Counters, All Races

OFFICIAL RESULTS GENERAL ELECTION NOVEMBER 2, 2010

Registered Voters 2854 - Cards Cast 1247 43.69%	Num. Report Precinct 1 - Num. Reporting 1	100.00%
U.S. SENATOR		
Number of Breeinste	Total	
Number of Precincts	1	100000
Precincts Reporting	1227	100.0 %
Total Votes	1237	00.070/
ROBIN CARNAHAN	DEM 273	22.07%
ROY BLUNT	REP 864	
JONATHAN DINE JERRY BECK	LIB 69	5.58%
Write-in Votes	CST 29	2.34%
Wille-III Votes	2	0.16%
STATE AUDITOR	T	
Number of Precincts	Total 1	
Precincts Reporting	<del>-</del>	100.0 %
Total Votes	1224	100.0 %
SUSAN MONTEE	DEM 364	29.74%
TOM SCHWEICH	REP 785	64.13%
CHARLES W. BAUM	LIB 74	6.05%
Write-in Votes	1	0.08%
11 TO 11 1 O 10 3	4	0.067
J.S. REP DIST 7	<b></b>	
Number of Precincts	Total	
Precincts Reporting	-	100.0 %
Total Votes	1229	100.0 %
SCOTT ECKERSLEY	DEM 349	28.40%
BILLY LONG	REP 760	61.84%
KEVIN CRAIG	LIB 118	9.60%
Write-in Votes	2	0.16%
	* **	
STATE SENATE 20	Total	
Number of Precincts	1	
Precincts Reporting	1	100.0 %
Total Votes	1220	
TERRY TRAW	DEM 268	21.97%
JAY WASSON	REP 951	77.95%
Write-in Votes	1	0.08%
COMPANIES DED DIOCE 140		
STATE REP DIST 142	Total	
Number of Precincts	1	
Precincts Reporting	I	100.0 %
Total Votes	1196	
RAYMOND (RAY) WETER	REP 978	81.77%
BRADLEY W. STUBBS	LIB 216	18.06%
Write-in Votes	2	0.17%

Hor Annel, Vickie Johns, Carela Esseils Fren Mosly

Date:11/03/10 Time:13:00:40 Page:2 of 4

## Summary For 7 WEST FINLEY, All Counters, All Races OFFICIAL RESULTS

Registered Voters 2854 - Cards Cast 1247	43.69%	Num. Report Precinct 1 - Num. Reporting 1	100.00%
ASSOC. JUDGE CIRCUIT DIV 1			
Number of Precincts		Total	
Precincts Reporting		<del>_</del>	100.0 %
Total Votes		1084	100.0 70
LARRY LUNA		REP 1072	98.89%
Write-in Votes		12	1.11%
Sou has an are sour	à mĩ-	244 X 1940 9 44 X 2000	
ASSOC. CIRCUIT JUDGE DEIV 2			
37 1 05 1 .		Total	
Number of Precincts		1	
Precincts Reporting			100.0 %
Total Votes		1101	00 7701
JOHN WATERS		REP 1096	99.55%
Write-in Votes	<del> </del>	5	0.45%
	** * .	The sum is not so so so the sum of the South Control of the South state of	Z ^-
PRESIDING COMMISSIONER		Tr. 4.1	
Number of Precincts		Total 1	
Precincts Reporting		<del>-</del>	100.0 %
Total Votes		1079	100.0 %
LOU LAPAGLIA		REP 1064	98.61%
Write-in Votes		15	1.39%
> 363 u 3		47	1,5570
CIRCUIT CLERK		<del></del>	
CIRCUIT CLERK		Total	
Number of Precincts		1 Olai 1	
Precincts Reporting		1 .	100.0 %
Total Votes		1089	100.0 70
BARBIE STILLINGS		REP 1076	98.81%
Write-in Votes		13	1.19%
Write-iii votes		1D	*** *
COUNTY CLERK			
Number of Precincts		Total	
Precincts Reporting		1 1	100.0 %
Total Votes		1097	100.0 76
KAY BROWN			00 649/
Write-in Votes		REP 1093 4	99.64% 0.36%
AATIG-III A Ofe2		4	0.3076
RECORDER OF DEEDS			
RECORDER OF DEEDS		Total	
Number of Precincts		l otal	
Precincts Reporting		<del>-</del>	00.0 %
Total Votes		1201	. 50,0 /0
CANDY VALDIVIA			26.98%
KELLY BLUNT-HALL			72.86%
Write-in Votes		REF 873	0.17%
Wille-III Votes		4	0.1770

Date:11/03/10 Time:13:00:40 Page:3 of 4

## Summary For 7 WEST FINLEY, All Counters, All Races OFFICIAL RESULTS

Registered Voters 2854 - Cards Cast 1247 43.69%	Num. Report Precinct 1 - Num. Reporting 1	100.00%
PROSECUTING ATTORNEY		
Number of Precincts	Total 1	
Precincts Reporting	_	100.0 %
Total Votes	1097	100.0 %
AMY FITE	REP 1091	99.45%
Write-in Votes	6 KEF 1091	0.55%
Wille-in Voies	ف	0.2270
COUNTY AUDITOR	Tre-1	• .
Number of Precincts	Total 1	
Precincts Reporting		100.0 %
Total Votes	1076	100.0 /
SUSAN G. YARNELL	REP 1073	99.72%
Write-in Votes	3	0.28%
	The state of the s	0.2070
COLLECTOR OF REVENUE		
	Total	
Number of Precincts	1	
Precincts Reporting	1	100.0 %
Total Votes	1101	
TED NICHOLS	REP 1096	99.55%
Write-in Votes	5	0.45%
Salar Company and Salar Compan	A Said Said Said Said Said	
MO SUP JUDGE FISCHER		
	Total	
Number of Precincts	1	
Precincts Reporting		100.0 %
Total Votes	1066	
YES	797	
NO	269	25.23%
APPEALS JUDGE BARNEY		
ATT EALS JODGE BARGET	Total	
Number of Precincts	1	
Precincts Reporting		100.0 %
Total Votes	1056	
YES	747	70.74%
NO	309	29.26%
		<del> </del>
APPEALS JUDGE BURRELL	· · · · · · · · · · · · · · · · · · ·	
	Total	
	Total 1	
Number of Precincts	1	100.0 %
Number of Precincts Precincts Reporting	1 1	100.0 %
Number of Precincts Precincts Reporting Total Votes	1 1 1063	100.0 % 75.73%
Number of Precincts Precincts Reporting	1 1	

Date:11/03/10 Time:13:00:40 Page:4 of 4

### Summary For 7 WEST FINLEY, All Counters, All Races OFFICIAL RESULTS

Registered Voters 2854 - Cards Cast 1247	43.69%	Num. Report Precinct 1 - Num. Reporting 1	100.00%
AMENDMENT 1			
		Total	
Number of Precincts		1	
Precincts Reporting			100.0 %
Total Votes		1188	
YES		910	
NO		278	23.40%
AMENDMENT 2			****
		Total	
Number of Precincts		1	
Precincts Reporting		<del>-</del> 7	100.0 %
Total Votes		1206	100.0 /0
YES		802	66.50%
NO		404	
	<del></del>	107	33.3070
AMENDMENT 3		7 <del></del>	
		Total	
Number of Precincts		I	
Precincts Reporting			100.0 %
Total Votes		1220	
YES		1079	
NO		141	11.56%
	· • • •	A Company of the Comp	· · · · · · · · · · · · · · · · · · ·
PROPOSITION A		Track 1	
Number of Precincts		Total	
		I .	100000
Precincts Reporting			100.0 %
Total Votes		1206	<b>50.000</b>
YES		953	79.02%
NO STANDARD TO THE MAN AND AND AND AND AND AND AND AND AND A	- J. 184	253	20.98%
PROPOSITION B			
FROPOSITION B		Total	
Number of Precincts		1	
Precincts Reporting		1	100.0 %
Total Votes		1236	
YES		476	38.51%
NO		760	61.49%

Date:11/03/10 Time:13:00:50 Page:1 of 4

#### Summary For 8 EAST FINLEY, All Counters, All Races

OFFICIAL RESULTS GENERAL ELECTION NOVEMBER 2, 2010

Registered Voters 4138 - Cards Cast 1896 45.82%	Num. Report Precinct 1 - Num. Reporting 1	100.009
U.S. SENATOR	Total	
Number of Precincts	I otal	
Precincts Reporting	ī	100.0 %
Total Votes	1881	
ROBIN CARNAHAN	DEM 393	20.899
ROY BLUNT	REP 1364	72.51%
JONATHAN DINE	LIB 78	4.15%
JERRY BECK	CST 41	2.189
Write-in Votes	5	0.279
STATE AUDITOR		245
STATE AUDITOR	Total	
Number of Precincts	I	
Precincts Reporting	1	100.0 9
Total Votes	1865	
SUSAN MONTEE	DEM 558	29.929
TOM SCHWEICH	REP 1233	66.119
CHARLES W. BAUM	LIB 73	3.919
Write-in Votes	1	0.059
S. James Ja Ala 438 Cale James	t or sets	* .
U.S. REP DIST 7		
Number of Precincts	Total	
	I	100 0 0
Precincts Reporting Total Votes		100.0 9
SCOTT ECKERSLEY	1871 DEM 521	27.859
BILLY LONG	REP 1197	63.989
KEVIN CRAIG	LIB 144	7.709
Write-in Votes	5.D5 144 9	0.489
PRODUCTION OF THE PRODUCT OF THE PRO		
STATE SENATE 20		
Number of Precincts	Total I	
Precincts Reporting	1	100.0 %
Total Votes	1841	100.0 7
TERRY TRAW	DEM 317	17.22%
JAY WASSON	REP 1520	82.56%
Write-in Votes	4	0,229
A Committee of the comm		* '4
STATE REP DIST 142		
Northern of Provinces	Total	
Number of Precincts	1	100 0 0
Precincts Reporting		100.0 %
Total Votes	1820	05.550
RAYMOND (RAY) WETER	REP 1557	85.55%
BRADLEY W. STUBBS	LIB 259	14.23%
Write-in Votes	4	0.22%

Don ansel, Vickie Johnstaale Esich Foren Masky.

Date:11/03/10 Time:13:00:50 Page:2 of 4

#### Summary For 8 EAST FINLEY, All Counters, All Races

OFFICIAL RESULTS GENERAL ELECTION NOVEMBER 2, 2010

Registered Voters 4138 - Cards Cast 1896 45.82%	Num. Report Precinct 1 - Num. Repo	orting 1	100.00%
ASSOC. JUDGE CIRCUIT DIV 1	·	T-4-1	
Number of Precincts		Total	
Precincts Reporting		i	100.0 %
Total Votes		1652	100.0 70
LARRY LUNA	REP	1629	98.61%
Write-in Votes	TO.	23	1.39%
WITHOUTH VOICES	s to the second	_	الاستعادية حمدية
ASSOC. CIRCUIT JUDGE DEIV 2			
ABBOC, CIRCUIT JODGE BEIV 2		Total	
Number of Precincts		1	
Precincts Reporting		1	100.0 %
Total Votes		1680	
JOHN WATERS	REP	1670	99.40%
Write-in Votes		10	0.60%
Anna an Bul Chan		ش است	
PRESIDING COMMISSIONER	~ .		
TADDING COMMISSION STATE		Total	
Number of Precincts		1	
Precincts Reporting		1	100.0 %
Total Votes		1635	
LOU LAPAGLIA	REP	1606	98.23%
Write-in Votes		29	1.77%
the state of the s			First Care
CIRCUIT CLERK			
		Total	
Number of Precincts		1	
Precincts Reporting		1	100.0 %
Total Votes		1620	
BARBIE STILLINGS	REP	1596	98.52%
Write-in Votes		24	1.48%
		_	12.35
COUNTY CLERK			
		Total	
Number of Precincts		1	1000 0
Precincts Reporting		I	100.0 %
Total Votes	DID	1644	00 150/
KAY BROWN	. REP	1630	99.15%
Write-in Votes	a some second	14	0.85%
The second secon			
RECORDER OF DEEDS		Total	
Number of Precincts		1	
Precincts Reporting		Ī	100.0 %
Total Votes		1828	-
CANDY VALDIVIA	DEM	450	24.62%
	REP	1372	75.05%
KELLY BLUNT-HALL	KEr	1312	15.0570

Date:11/03/10 Time:13:00:50 Page:3 of 4

### Summary For 8 EAST FINLEY, All Counters, All Races

OFFICIAL RESULTS GENERAL ELECTION NOVEMBER 2, 2010

Registered Voters 4138 - Cards Cast 1896 45.82%	Num. Report Precinct 1 - Num. Reporting 1	100.00%
PROSECUTING ATTORNEY	m 4.1	
	Total	
Number of Precincts	1	100.0 %
Precincts Reporting	1650	100.0 70
Total Votes		99.21%
AMY FITE	REP 1637	0.79%
Write-in Votes	13	₩./J.
COUNTY AUDITOR	Total	
Number of Precincts	1	
Precincts Reporting	1	100.0 %
Total Votes	1635	
SUSAN G. YARNELL	REP 1624	99.33%
Write-in Votes	11	0.67%
THE RESIDENCE OF THE PROPERTY AND A SECOND TO SECOND THE PROPERTY OF THE PROPE	المراب المستعمر الما المستعمر الما الما الما الما الما الما الما ال	-
COLLECTOR OF REVENUE		
	Total	
Number of Precincts	1	100.0.0
Precincts Reporting		100.0 %
Total Votes	1679	00.400
TED NICHOLS	REP 1669	99.40%
Write-in Votes	10	0.60%
	China Control of Contr	
MO SUP JUDGE FISCHER	Total	
Number of Precincts	1000	
	1	
	1	100.0 %
Precincts Reporting	1	100.0 %
Precincts Reporting Total Votes	1 1600	
Precincts Reporting Total Votes YES	1 1600 1188	74.25%
Precincts Reporting Total Votes	1 1600 1188 412	74.25%
Precincts Reporting Total Votes YES NO	1 1600 1188 412	74.25% 25.75%
Precincts Reporting Total Votes  YES NO  APPEALS JUDGE BARNEY	1 1600 1188 412	74.25% 25.75%
Precincts Reporting Total Votes  YES NO  APPEALS JUDGE BARNEY  Number of Precincts	1 1600 1188 412 Total	74.25% 25.75%
Precincts Reporting Total Votes  YES NO  APPEALS JUDGE BARNEY  Number of Precincts Precincts Reporting	1 1600 1188 412 Total I	74.25% 25.75%
Precincts Reporting Total Votes  YES NO  APPEALS JUDGE BARNEY  Number of Precincts Precincts Reporting Total Votes	Total  1 1 1 1 1 1 1 1 1 1 1 1 1 1 1 1 1 1	74.25% 25.75% 100.0 %
Precincts Reporting Total Votes  YES NO  APPEALS JUDGE BARNEY  Number of Precincts Precincts Reporting Total Votes  YES	Total  1 1590 1188	74.25% 25.75% 100.0 %
Precincts Reporting Total Votes  YES NO  APPEALS JUDGE BARNEY  Number of Precincts Precincts Reporting Total Votes	Total  1 1 1 1 1 1 1 1 1 1 1 1 1 1 1 1 1 1	74.25% 25.75% 100.0 % 71.01% 28.99%
Precincts Reporting Total Votes  YES NO  APPEALS JUDGE BARNEY  Number of Precincts Precincts Reporting Total Votes  YES NO	Total  1 1590  1129 461	74.25% 25.75% 100.0 % 71.01% 28.99%
Precincts Reporting Total Votes  YES NO  APPEALS JUDGE BARNEY  Number of Precincts Precincts Reporting Total Votes  YES	Total  1 1590  1129 461	74.25% 25.75% 100.0 % 71.01% 28.99%
Precincts Reporting Total Votes  YES NO  APPEALS JUDGE BARNEY  Number of Precincts Precincts Reporting Total Votes  YES NO  APPEALS JUDGE BURRELL	1 1600 1188 412  Total 1 1590 1129 461	74.25% 25.75% 100.0 % 71.01% 28.99%
Precincts Reporting Total Votes  YES NO  APPEALS JUDGE BARNEY  Number of Precincts Precincts Reporting Total Votes  YES NO  APPEALS JUDGE BURRELL  Number of Precincts	Total 1129 461	74.25% 25.75% 100.0 % 71.01% 28.99%
Precincts Reporting Total Votes  YES NO  APPEALS JUDGE BARNEY  Number of Precincts Precincts Reporting Total Votes  YES NO  APPEALS JUDGE BURRELL  Number of Precincts Precincts Reporting	Total 1129 461  Total 1 1590 1129 1129 1121	74.25% 25.75% 100.0 % 71.01% 28.99%
Precincts Reporting Total Votes  YES NO  APPEALS JUDGE BARNEY  Number of Precincts Precincts Reporting Total Votes  YES NO  APPEALS JUDGE BURRELL  Number of Precincts Precincts Reporting Total Votes	Total 1129 461  Total 1 1 1 1 1 1 1 1 1 1 1 1 1 1 1 1 1 1 1	74.25% 25.75% 100.0 % 71.01% 28.99%
Precincts Reporting Total Votes  YES NO  APPEALS JUDGE BARNEY  Number of Precincts Precincts Reporting Total Votes  YES NO  APPEALS JUDGE BURRELL  Number of Precincts Precincts Reporting	Total 1129 461  Total 1 1590 1129 1607	100.0 % 71.01% 28.99% 100.0 % 76.04% 23.96%

Date:11/03/10 Time:13:00:50 Page:4 of 4

### Summary For 8 EAST FINLEY, All Counters, All Races OFFICIAL RESULTS

Registered Voters 4138 - Cards Cast 1896 45.82%	Num. Report Precinct 1 - Num. Reporting 1	100.00%
AMENDMENT I		
	Total	
Number of Precincts	I	
Precincts Reporting		100.0 %
Total Votes	1783	
, YES	1355	
NO	428	24.00%
		· Farage (177)
AMENDMENT 2		
	Total	
Number of Precincts	1	
Precincts Reporting	1	100.0 %
Total Votes	1825	
YES	1191	65.26%
NO	634	34.74%
The state of the s	A STATE OF THE STA	or gen a
AMENDMENT 3		
	Total	
Number of Precincts	1	
Precincts Reporting	I	100.0 %
Total Votes	1861	
YES	1666	89.52%
NO		10.48%
Control of the Contro	لقينكية 8 1 كان عاد الأن	i.
PROPOSITION A		
	Total	
Number of Precincts	1	
Precincts Reporting	1	100.0 %
Total Votes	1834	
YES	1481	80.75%
NO	353	19.25%
	تصدرا الأستادات	المال من المالة
PROPOSITION B		
	Total	
Number of Precincts	1	
Precincts Reporting	1	100.0 %
Total Votes	1871	
YES	709	37.89%
	709	21.07/0

Date:11/03/10 Time:13:00:58 Page:1 of 4

#### Summary For 9 NORTH GALLOWAY, All Counters, All Races

OFFICIAL RESULTS GENERAL ELECTION NOVEMBER 2, 2010

	NOARMBI	ER 2, 2010		_
Registered Voters 2589 - Cards Cast 1227	47.39%	Num. Report Precinct 1 - Num. Rep	orting 1	100.00%
U.S. SENATOR			T-4-1	
Number of Precincts			Total	
Precincts Reporting			1	100.0 %
Total Votes			1217	100.0 70
ROBIN CARNAHAN		DEM	278	22.84%
ROY BLUNT		REP	831	68.28%
JONATHAN DINE		LIB	70	5.75%
JERRY BECK		CST	37	3.04%
Write-in Votes			1	0.08%
AND	<b>.</b> 1 1. 1. 1. 1. 1. 1. 1. 1. 1. 1. 1. 1. 1	Section of the Sectio	به جوان دست	\$ " " > "
STATE AUDITOR	<u></u>			
			Total	
Number of Precincts			I	1000 0 01
Precincts Reporting			I	100.0 %
Total Votes	<del></del>	777	1210	20.000/
SUSAN MONTEE		DEM	398	32.89%
TOM SCHWEICH		REP	753	62.23%
CHARLES W. BAUM		LIB	57	4.71%
Write-in Votes	Ka <sub>k</sub>	The state of the s	2	0.17%
U.S. REP DIST 7			Total	
Number of Precincts			10111	
Precincts Reporting			ī	100.0 %
Total Votes			1210	
SCOTT ECKERSLEY		DEM	326	26.94%
BILLY LONG		REP	772	63.80%
KEVIN CRAIG		LIB	109	9.01%
Write-in Votes			3	0.25%
***			-	<i>3e</i> ≥
STATE SENATE 20			m . 1	
Number of Descinate			Total I	
Number of Precincts			Ī	100.0 %
Precincts Reporting Total Votes			1201	100.0 70
TERRY TRAW		DEM	245	20.40%
JAY WASSON		REP	954	79.43%
Write-in Votes		1421	2	0.17%
The American Street Street				
STATE REP DIST 142	·			
			Total	
Number of Precincts			1	
Precincts Reporting			1	100.0 %
Total Votes			1191	
RAYMOND (RAY) WETER		REP	992	83.29%
RATIMOND (RATIMETER				1 6 4 601
BRADLEY W. STUBBS		LIB	196	16.46% 0.25%

For Prince deckie Johnstaal Esselv Haren Mooky

Date:11/03/10 Time:13:00:58 Page:2 of 4

# Summary For 9 NORTH GALLOWAY, All Counters, All Races OFFICIAL RESULTS

Registered Voters 2589 - Cards Cast 1227 47.39%	Num. Report Precinct I - Num. Reporting	1 100.00
ASSOC. JUDGE CIRCUIT DIV 1	<b>T</b> (4)	.1
Number of Brosinets	Tota	ւ <b>!</b> 1
Number of Precincts		1 100.0 9
Precincts Reporting	107	
Total Votes  LARRY LUNA	REP 105	
Write-in Votes	103	
		in a second
ASSOC. CIRCUIT JUDGE DEIV 2		
	Tota	ıi 1
Number of Precincts		1 1 100.0 9
Precincts Reporting	107	
Total Votes	REP 105	
JOHN WATERS		5 1.40%
Write-in Votes		J 1.707
PRESIDING COMMISSIONER	Tota	.1
N I EDin-t-		1
Number of Precincts		1 100.0 9
Precincts Reporting	107	
Total Votes LOU LAPAGLIA	REP 106	
Write-in Votes		7 1.589
Witte-III votes	and the second s	Tung (Pilital N. A.)
CIRCUIT CLERK		
CIRCUIT CLERK	Total	ıl
Number of Precincts		1
Precincts Reporting		1 100.0 9
Total Votes	107	
10111 10105		4
BARRIE STILLINGS	REP 106	
BARBIE STILLINGS Write-in Votes		
BARBIE STILLINGS Write-in Votes		0 98.709 4 1.309
Write-in Votes	The state of the s	0 98.709 4 1.309
Write-in Votes  COUNTY CLERK	I	0 98.709 4 1.309
Write-in Votes  COUNTY CLERK  Number of Precincts	The same a fix to the same and	0 98.709 4 1.309 al 1
Write-in Votes  COUNTY CLERK  Number of Precincts Precincts Reporting	Total	0 98.709 4 1.309 al 1 100.0 9
Write-in Votes  COUNTY CLERK  Number of Precincts Precincts Reporting Total Votes	Total control of the	0 98.709 4 1.309 al 1 1 100.0 9
Write-in Votes  COUNTY CLERK  Number of Precincts Precincts Reporting Total Votes  KAY BROWN	Tot  REP 106	0 98.709 4 1.309 al 1 1 100.0 9
Write-in Votes  COUNTY CLERK  Number of Precincts Precincts Reporting Total Votes	Tot  REP 106	0 98.709 4 1.309 al 1 1 1 100.0 9 0 8 98.899
Write-in Votes  COUNTY CLERK  Number of Precincts Precincts Reporting Total Votes  KAY BROWN Write-in Votes	Tot  REP 106	0 98.709 4 1.309 al 1 1 100.0 9 0 8 98.899 2 1.119
Write-in Votes  COUNTY CLERK  Number of Precincts Precincts Reporting Total Votes  KAY BROWN Write-in Votes	Tot  REP 106	0 98.709 4 1.309 4 1.309 6 1 1 100.0 9 0 8 98.899 2 1.119
Write-in Votes  COUNTY CLERK  Number of Precincts Precincts Reporting Total Votes  KAY BROWN Write-in Votes  RECORDER OF DEEDS	Tot  REP 106	0 98.709 4 1.309 4 1.309 6 1 1 100.0 9 0 8 98.899 2 1.119
Write-in Votes  COUNTY CLERK  Number of Precincts Precincts Reporting Total Votes  KAY BROWN Write-in Votes  RECORDER OF DEEDS  Number of Precincts	Tot  REP 106	0 98.709 4 1.309 4 1.309 4 1.309 6 1 1 1 1 1 1 1 1 1 1 1 1 1 1 1 1 1 1 1
Write-in Votes  COUNTY CLERK  Number of Precincts Precincts Reporting Total Votes  KAY BROWN Write-in Votes  RECORDER OF DEEDS  Number of Precincts Precincts Reporting	Tot  REP 106	0 98.709 4 1.309 4 1.309 4 1.309 6 1 1 100.0 9 8 98.899 2 1.119 6 1 1 100.0 9 5 5
Write-in Votes  COUNTY CLERK  Number of Precincts Precincts Reporting Total Votes  KAY BROWN Write-in Votes  RECORDER OF DEEDS  Number of Precincts Precincts Reporting Total Votes	Tot  REP 106	0 98.709 4 1.309 4 1.309 4 1.309 6 1 1 100.0 9 8 98.899 2 1.119 6 1 1 100.0 9 8 26.849
Write-in Votes  COUNTY CLERK  Number of Precincts Precincts Reporting Total Votes  KAY BROWN Write-in Votes  RECORDER OF DEEDS  Number of Precincts Precincts Reporting	Tot  REP 106  Tot	0 98.709 4 1.309 4 1.309 4 1.309 6 1 1 100.0 9 8 98.899 2 1.119 6 1 1 100.0 9 8 26.849

Date:11/03/10 Time:13:00:58 Page:3 of 4

### Summary For 9 NORTH GALLOWAY, All Counters, All Races

OFFICIAL RESULTS GENERAL ELECTION NOVEMBER 2, 2010

47.39%	Num. Report Precinct	1 - Num. R	Reporting 1	100.00%
	•			
			Total	
			1	
				100.0 %
		REP		99.06%
				0.94%
· · · · · · · · · · · · · · · · · · ·				a15, 150 € - \$
			Total	
			_	
			_	100.0 %
				,,,,,,,,,,,,,,,,,,,,,,,,,,,,,,,,,,,,,,,
		REP		98.96%
		100		1.04%
		1		
	<del></del>			
			Total	
			1	
			1	100.0 %
			1089	
		REP	1078	98.99%
			11	1.01%
The code and provide a control of the				
			Total	
			1	
			1	100.0 %
			1062	
			753	70.90%
			309	29.10%
A TOTAL CONTRACTOR	The Section Section 1997	* * * *	una futti.	Same of the Same
			Total	
			_	100.0 %
			1055	100.0 /0
<del></del>				68 25%
<del></del>			720	
Phy hecks it	J 196	b T		31.75%
من ال عدائمة رياح		ly	720 335	31.75%
Psy actu is in	J 196	Q	720 335	31.75%
Phys. But has 17 cm			720 335 Total	31.75%
Phys. Becha. 17 com			720 335 Total 1	31.75%
Pay before it	٠- اس	U	720 335 Total 1 1 1059	31.75% 100.0 %
Pay before it is		0	720 335 Total 1 1059	100.0 % 72.71%
Pay before of			720 335 Total 1 1 1059	31.75% 6.25 100.0 %
	The state of the s		REP	Total  1 1 1067 REP 1057 10  Total 1 1 1062 REP 1051 11  Total 1 1 1089 REP 1078 11  Total 1 1 1089 REP 1078 11  Total 1 1 1062 753 309

Date:11/03/10 Time:13:00:58 Page:4 of 4

# Summary For 9 NORTH GALLOWAY, All Counters, All Races OFFICIAL RESULTS

Registered Voters 2589 - Cards Cast 1227	47.39%	Num. Report Precinct 1 - Num. Reporting 1	100.00%
AMENDMENT I			
North and S. Donath, A.		Total	
Number of Precincts		I	
Precincts Reporting			100.0 %
Total Votes		1182	
YES			73.60%
NO			26.40%
AMENDMENT 2	h Charles	राजनार के इस्तार साम्या स्थापनार स	و بول
AWENDWENT Z		Total	
Number of Precincts		10141	
Precincts Reporting		-	00.0 %
Total Votes		1185	00.0 70
YES	<del></del>		62 070/
NO			63.97% 36.03%
The Property of the Art of the	62 m 4	#27 which is a major of the major was an ability major	
AMENDMENT 3	<del></del> -		
		Total	
Number of Precincts		Total	
Precincts Reporting		<u>-</u>	00.0 %
Total Votes		1208	00.0 70
YES			85.84%
NO			14.16%
A Company of the Comp			
PROPOSITION A			
		Total	
Number of Precincts		·	
Precincts Reporting			00.0 %
Total Votes		1185	
YES		947	79.92%
NO			20.08%
			· · · · · · · · · · · · · · · · · · ·
PROPOSITION B		Total	
Number of Precincts		Total	1
Precincts Reporting			00.0 %
Total Votes		1219	00.0 /0
YES			31.09%
NO			68.91%
		040	00.71/0

عرب `

Election Summary Report CHRISTIAN CO MO GENERAL ELECTION Date:11/03/10 Time:13:01:08 Page:1 of 4

#### Summary For 10 SOUTH GALLOWAY, All Counters, All Races

OFFICIAL RESULTS GENERAL ELECTION NOVEMBER 2, 2010

	•	BER 2, 2010		100.000
Registered Voters 1395 - Cards Cast 761	54.55%	Num. Report Precinct 1 - Num.	Reporting 1	100.00%
U.S. SENATOR			Total	
Number of Precincts			1	
Precincts Reporting				100.0 %
Total Votes			754	
ROBIN CARNAHAN		DEM	141	18.70%
ROY BLUNT		REP	569	75.46%
JONATHAN DINE		LIB	20	2.65%
JERRY BECK		CST	24	3.18%
Write-in Votes			0	0.00%
The second of th				*
STATE AUDITOR			Total	
Nohow of Descipate			10.21	
Number of Precincts			1	100.0 %
Precincts Reporting			745	100.0 /
Total Votes		DEM	201	26.98%
SUSAN MONTEE		REP	517	69.40%
TOM SCHWEICH			27	3.62%
CHARLES W. BAUM	-	LIB		0.00%
Write-in Votes		, va	0	# #
U.S. REP DIST 7				
0.07.1.27.2.27.7			Total	
Number of Precincts			1	
Precincts Reporting				100.0 %
Total Votes			752	
SCOTT ECKERSLEY		DEM	171	22.74%
BILLY LONG		REP	524	69.68%
KEVIN CRAIG		LIB	55	7.31%
Write-in Votes			2	0.27%
E. William Chamber of the St.			from state series.	
STATE SENATE 20			Total	
Number of Precincts			1	
Precincts Reporting				100.0 %
Total Votes			7 <u>43</u>	
TERRY TRAW		DEM	125	16.82%
JAY WASSON		REP	616	82.91%
Write-in Votes			2	0.279
The state of the s	3 1		F	
STATE REP DIST 142			Total	
Number of Precincts			1	
Precincts Reporting			1	100.0 %
Total Votes			735	
RAYMOND (RAY) WETER	······································	REP	627	85.31%
BRADLEY W. STUBBS		LIB	108	14.69%
Write-in Votes			0	0.00%
TTING-III TOOG		A Company of the Comp		· 5 V

Sin auseep, Vickie Johns Call Essile Haven Monty

12

#### Election Summary Report CHRISTIAN CO MO GENERAL ELECTION

Date:11/03/10 Time:13:01:08 Page:2 of 4

## Summary For 10 SOUTH GALLOWAY, All Counters, All Races

Registered Voters 1395 - Cards Cast 761	54.55%	Num. Re	port Precinct 1 - Num. R	eporting I	100.00%
ASSOC. JUDGE CIRCUIT DIV 1				TP-4-1	
Number of Precincts				Total I	
Precincts Reporting				1	100.0 %
Total Votes				658	
LARRY LUNA			REP	654	99.39%
Write-in Votes				4	0.61%
September 12 to 10 to 10 to 12 to 15	The state of the s		, 443 - 474	44.	عسائيا السا
ASSOC. CIRCUIT JUDGE DEIV 2	<del></del> -			Total	
Number of Precincts				10121	
Precincts Reporting				ī	100.0 %
Total Votes				660	
JOHN WATERS			REP	655	99.24%
Write-in Votes				5	0.76%
क्राज्यात कर तर विकास कर है	18.21 Suit Suit Suit Suit Suit Suit Suit Suit	2 pr 1	E. 22 22	<del>به قب السدرا وا</del>	
PRESIDING COMMISSIONER				T-4-1	
Number of Precincts				Total 1	
Precincts Reporting				Ī	100.0 %
Total Votes				655	
LOU LAPAGLIA		<del></del>	REP	647	98.78%
Write-in Votes				8	1.22%
TAME TO A CONTROL TO THE SAME OF THE SAME	र्दशास्त्र हो कि क्रिकेट १ एक्ट के	Haman Star Park Pr	and the second second	- 14. 1 Ab 145.	altant par i
CIRCUIT CLERK					
				Total	
Number of Precincts				I	
Precincts Reporting				Ī	
Total Votes					100.0 %
BARBIE STILLINGS				661	
			REP		99.39%
Write-in Votes				661 657 4	99.39% 0.61%
			REP	661 657 4	99.39% 0.61%
				661 657 4	99.39% 0.61%
				661 657 4	99.39% 0.61%
COUNTY CLERK  Number of Precincts				661 657 4 Total 1	99.39% 0.61%
COUNTY CLERK  Number of Precincts  Precincts Reporting				661 657 4 Total 1 1 659	99.39% 0.61% 100.0 %
COUNTY CLERK  Number of Precincts				661 657 4 Total 1	99.39% 0.61% 100.0 % 99.70%
COUNTY CLERK  Number of Precincts  Precincts Reporting  Total Votes	•		REP	661 657 4 Total 1 1 659 657 2	99.39% 0.61% 100.0 % 99.70% 0.30%
COUNTY CLERK  Number of Precincts Precincts Reporting Total Votes  KAY BROWN Write-in Votes	E N 14			661 657 4 Total 1 1 659 657	99.39% 0.61% 100.0 % 99.70% 0.30%
COUNTY CLERK  Number of Precincts Precincts Reporting Total Votes  KAY BROWN Write-in Votes	E N 1		REP	661 657 4 Total 1 1 659 657 2	99.39% 0.61% 100.0 % 99.70% 0.30%
COUNTY CLERK  Number of Precincts Precincts Reporting Total Votes  KAY BROWN Write-in Votes	E A A		REP	661 657 4 Total 1 659 657 2 Total 1	99.39% 0.61% 100.0 % 99.70% 0.30%
COUNTY CLERK  Number of Precincts Precincts Reporting Total Votes  KAY BROWN Write-in Votes  RECORDER OF DEEDS  Number of Precincts	E N D		REP	661 657 4 Total 1 659 657 2 Total 1	99.39% 0.61% 100.0 % 99.70% 0.30%
COUNTY CLERK  Number of Precincts Precincts Reporting Total Votes  KAY BROWN Write-in Votes  RECORDER OF DEEDS  Number of Precincts Precincts Reporting	E N 11		REP	661 657 4 Total 1 659 657 2 Total 1 1 736	99.39% 0.61% 100.0 % 99.70% 0.30%
COUNTY CLERK  Number of Precincts Precincts Reporting Total Votes  KAY BROWN Write-in Votes  RECORDER OF DEEDS  Number of Precincts Precincts Reporting Total Votes	E × 1		REP	661 657 4 Total 1 659 657 2 Total 1	99.39% 0.61% 100.0 % 99.70% 0.30% 100.0 % 20.52%
COUNTY CLERK  Number of Precincts Precincts Reporting Total Votes  KAY BROWN Write-in Votes  RECORDER OF DEEDS  Number of Precincts Precincts Reporting	E N B		REP	661 657 4 Total 1 659 657 2 Total 1 1 736	99.39% 0.61%

عتبر

#### Election Summary Report CHRISTIAN CO MO GENERAL ELECTION

Date:11/03/10 Time:13:01:08 Page:3 of 4

# Summary For 10 SOUTH GALLOWAY, All Counters, All Races OFFICIAL RESULTS

Registered Voters 1395 - Cards Cast 761 54.55%	Num. Report Precinct 1 - Num. Reporting 1	100.009
PROSECUTING ATTORNEY	Total	
Number of Precincts	10121	
Precincts Reporting	1	100.0 %
Total Votes	659	
AMY FITE	REP 655	99.399
Write-in Votes	4	0.61%
WINC-III VOICS	على بالناف الله على	7 .
COUNTY AUDITOR		
COONTI ADDITOR	Total	
Number of Precincts	1	
Precincts Reporting	1	100.0 9
Total Votes	653	
SUSAN G. YARNELL	REP 650	99.549
Write-in Votes	3	0.469
	en e	`-
COLLECTOR OF REVENUE	1.11	
	Total	
Number of Precincts	1	
Precincts Reporting	1	100.0
Total Votes	668	
TED NICHOLS	REP 662	99.109
Write-in Votes	6	0.909
A STATE OF THE SECOND S	المؤروب في المراجعة المعلودية المنظودية المراجعة المنظودية المنظود	المحادد تسسيا
MO SUP JUDGE FISCHER	Total	
Number of Precincts	10101	
Precincts Reporting	1	100.0 9
Total Votes	650	100.0
YES	473	72.779
NO	177	27.239
	es to be a same of the common with a little of the common	
APPEALS JUDGE BARNEY	<del></del>	
HI DIND TO OD OD DING (D.)	Total	
Number of Precincts	1	
Precincts Reporting	1	100.0 9
Total Votes	644	
YES	454	70.509
NO	190	29.509
		<b>-</b>
APPEALS JUDGE BURRELL	Total	
No Long S.D in the		
Number of Precincts		100.0
Precincts Reporting	641	100.0 7
Total Votes		74.109
YES NO	475 166	25.909

Date:11/03/10 Time:13:01:08 Page:4 of 4

## Summary For 10 SOUTH GALLOWAY, All Counters, All Races

Registered Voters 1395 - Cards Cast 761 54.55%	Num. Report Precinct 1 - Num. Reporting 1	100.00%
AMENDMENT 1		
Number of Precincts	Total	
	1	100.0 %
Precincts Reporting Total Votes		100.0 %
YES	711	77 700/
		77.78%
NO Page 1		22.22%
AMENDMENT 2		
* ************************************	Total	
Number of Precincts	1	
Precincts Reporting		100.0 %
Total Votes	734	_0010 /0
YES	. 493	67.17%
NO	241	
	manda Kanada a sana a san	
AMENDMENT 3		
	Total	
Number of Precincts	1	
Precincts Reporting	1	100.0 %
Total Votes	748	
YES	668	
NO	80	10.70%
		٠ در
PROPOSITION A	m . 1	
N. I. CD. I.	Total	
Number of Precincts	1	100 0 07
Precincts Reporting	<del>-</del>	100.0 %
Total Votes	741	70 410/
YES	581	78.41%
NO	160	21.59%
PROPOSITION B		
FROFOSITION B	Total	
Number of Precincts	1	
Precincts Reporting		100.0 %
Total Votes	757	
YES	224	29.59%
NO	533	

Date: 11/03/10 Time:13:01:16 Page:1 of 4

#### Summary For 11 GARRISION/25 SENECA, All Counters, All Races OFFICIAL RESULTS GENERAL ELECTION

NOVEMBER 2, 2010

Registered Voters 242 - Cards Cast 142	58.68% Num. Report Precinct 1 - Num. Reporting 1	100.00%
U.S. SENATOR	Total	
North and Charles	10001	
Number of Precincts	Ī	100.0 %
Precincts Reporting	140	
Total Votes	DEM 36	25.71%
ROBIN CARNAHAN	REP 93	66.43%
ROY BLUNT	LIB 5	3.57%
JONATHAN DINE	CST 5	3.57%
JERRY BECK	1	0.71%
Write-in Votes -	The second of th	م€سوف الأ
STATE AUDITOR		
	Total 1	
Number of Precincts	1	100.0 %
Precincts Reporting	139	100.0 7
Total Votes		45 220
SUSAN MONTEE	DEM 63	45.32%
TOM SCHWEICH	REP 72	51.80% 2.88%
CHARLES W. BAUM	LIB 4	
Write-in Votes	O control of the cont	0.00%
	Breach Many 1971 Million Street Co. No. 1971	·
U.S. REP DIST 7	Total	
Number of Precincts	1	
Precincts Reporting	1	100.0 %
Total Votes	139	
SCOTT ECKERSLEY	DEM 46	
BILLY LONG	· REP 86	
KEVIN CRAIG	LIB 6	4.32%
Write-in Votes	1	0.72%
we seemed and the second of the second of	The state of the s	htma ii man ii
STATE SENATE 20	Total	
Number of Precincts	10141	
	1	100.0 %
Precincts Reporting	135	
Total Votes	DEM 31	22.96%
TERRY TRAW	REP 104	
JAY WASSON	0	0.00%
Write-in Votes		<del></del>
STATE REP DIST 142		
	Total	
Number of Precincts	1	100 0 0
Precincts Reporting	I 125	100.0 %
Total Votes	135	05.410
RAYMOND (RAY) WETER	REP 118	
BRADLEY W. STUBBS	LIB 17	12.59%
Write-in Votes	0	0.00%

Fra ansel, Vickie Johns Carle Esech Haren Mooky

Date:11/03/10 Time:13:01:16 Page:2 of 4

# Summary For 11 GARRISION/25 SENECA, All Counters, All Races OFFICIAL RESULTS

Registered Voters 242 - Cards Cast 142	58.68%		Num. Report Precin	ct 1 - Num. Rep	orting 1	100.00%
ASSOC. JUDGE CIRCUIT DIV 1		<u> </u>			Total	
N a. F. Danaimata					1	
Number of Precincts Precincts Reporting						100.0 %
Total Votes					109	
LARRY LUNA				REP		100.00%
Write-in Votes					0	0.00%
while was to be the second	سور فيالنان	يثالثا الدووو	Take 1	·	y. =	2,12757 34.
ASSOC. CIRCUIT JUDGE DEIV 2			······ ,		Total	
Number of Precincts					1	100.0 %
Precincts Reporting					106	100.0 /
Total Votes				REP	104	98.11%
JOHN WATERS				REF	2	1.89%
Write-in Votes		-1-		***		
and the second second	<u> </u>	-1				_
PRESIDING COMMISSIONER					Total	
					1	
Number of Precincts					1	100.0 %
Precincts Reporting					106	
Total Votes				REP	104	98.11%
LOU LAPAGLIA Write-in Votes					2	1.89%
Wille-III Aorez	<del></del>					Ø.
CIRCUIT CLERK					Total	
No & Duo simata				ŧ	1	
Number of Precincts Precincts Reporting						100.0 %
Total Votes					113	
BARBIE STILLINGS				REP	111	98.23%
Write-in Votes					2	1.77%
Wille-III Votes		<del>;</del> ;	<u> </u>	* → ` ^	<u> </u>	<u> </u>
COUNTY CLERK					Total	
CD insta					1	
Number of Precincts					1	100.0 %
Precincts Reporting					112	
Total Votes KAY BROWN				REP	111	99.119
Write-in Votes					1	0.899
William A Oros	<del></del>				- 1-	367
RECORDER OF DEEDS		<u> </u>			Total	
					1	
Number of Precincts					1	100.0 9
Precincts Reporting					136	
Total Votes				DEM	49	
CANDY VALDIVIA				REP	87	63.97
KELLY BLUNT-HALL				. —-	0	
Write-in Votes			3		<del></del>	·•

Date:11/03/10 Time:13:01:16 Page:3 of 4

## Summary For 11 GARRISION/25 SENECA, All Counters, All Races

3

egistered Voters 242 - Cards Cast 14	2 58.68%	Num. Report Precinct 1 - Num. Reporting 1	100.009
PROSECUTING ATTORNEY			
RODECTING III TOTALE		Total	
Number of Precincts		1	***
Precincts Reporting		1	
Total Votes		109	
AMY FITE	<del></del>	<del></del>	100.00%
Write-in Votes		0	0.00%
The state of the s	No.		
COUNTY AUDITOR		Total	
Number of Precincts		1	
Precincts Reporting			100.0 9
Total Votes			
SUSAN G. YARNELL			100.009
Write-in Votes			0.009
यम् अस्तितिकारम् । विद्यालक्षिति म् 🕮	Part Date Care Care Care Care Care Care Care Car	and the transport of the section of	
COLLECTOR OF REVENUE		•	
		Tota	
Number of Precincts			
Precincts Reporting		\$117	
Total Votes		114	
TED NICHOLS			100.00
Write-in Votes			0.00
grade Charles Application and the same	Name and the same	No. of the second second	
MO SUP JUDGE FISCHER		Tota	I
Number of Precincts			l
Precincts Reporting			100.0
Total Votes		11:	
YES		70	
NO		4:	
110	रिक्तिक विकास समिति । स्थापना स स्थापना स्थापना स्थापन	The same of the sa	lander (1975) ————————————————————————————————————
APPEALS JUDGE BARNEY		Total	1
		Tota	1 1
Number of Precincts			1 100.0
Precincts Reporting		110	
Total Votes		7	
YES		4:	
NO	The same that the		
NAC TORN	The same that the same		
APPEALS JUDGE BURRELL		Tota	
Number of Precincts			I 1 100 0
Precincts Reporting			1 100.0
Total Votes			
YES		7	
NO		. 4	2 36.84

Date:11/03/10 Time:13:01:16 Page:4 of 4

#### Summary For 11 GARRISION/25 SENECA, All Counters, All Races

Registered Voters 242 - Cards Cast 142	Num. Report Precinct 1 - Num. Reporting 1	100.00%
AMENDMENT 1	77.4.1	
Number of Precincts	Total 1	
Precincts Reporting	<del>-</del>	100.0 %
Total Votes	127	100.0
YES	88	69.29%
NO		30.71%
The second of th	The state of the s	
AMENDMENT 2	Total	
Number of Precincts	Total	
Precincts Reporting		100.0 %
Total Votes	121	100.0
YES		61.98%
NO	46	38.02%
and the same of th		. A. 7
AMENDMENT 3		
	Total	
Number of Precincts	Ţ	100 0 0/
Precincts Reporting	1 129	100.0 %
Total Votes		86.82%
YES		
YES NO	17	13.18%
NO	17	13.18%
NO	17	13.18%
NO	Total	13.18%
NO PROPOSITION A Number of Precincts	17 Total  1 1	13.18% 100.0 %
NO PROPOSITION A	17 Total 1 1 1 1 1 1 1 1 1 1 1 1 1 1 1 1 1 1 1	13.18% 100.0 %
NO PROPOSITION A  Number of Precincts Precincts Reporting Total Votes YES	Total  1  1  1  1  1  1  1  1  1  1  1  1  1	13.18% 100.0 % 76.87%
NO PROPOSITION A  Number of Precincts Precincts Reporting Total Votes YES NO	Total  1  1  1  1  1  1  1  1  1  3  1  3  1  3  1  1	13.18% 100.0 % 76.87% 23.13%
NO PROPOSITION A  Number of Precincts Precincts Reporting Total Votes YES NO	Total  1  1  1  1  1  1  1  1  1  3  1  3  1  3  1  1	13.18% 100.0 % 76.87%
NO PROPOSITION A  Number of Precincts Precincts Reporting Total Votes YES NO	Total  1  1  1  1  1  1  1  1  1  3  1  3  1  3  1  1	13.18% 100.0 % 76.87% 23.13%
NO PROPOSITION A  Number of Precincts Precincts Reporting Total Votes YES NO PROPOSITION B	Total  134  103  31	13.18% 100.0 % 76.87% 23.13%
NO PROPOSITION A  Number of Precincts Precincts Reporting Total Votes YES NO PROPOSITION B  Number of Precincts	Total  134  103  31  Total  1 1 1 1 1 1 1 1 1 1 1 1 1 1 1 1 1 1 1	13.18% 100.0 % 76.87% 23.13%
NO PROPOSITION A  Number of Precincts Precincts Reporting Total Votes YES NO PROPOSITION B	Total  1 1 1 1 1 1 1 1 1 1 1 1 1 1 1 1 1 1	13.18% 100.0 % 76.87% 23.13%
NO PROPOSITION A  Number of Precincts Precincts Reporting Total Votes YES NO PROPOSITION B  Number of Precincts Precincts Reporting Total Votes YES	Total  1 1 1 1 1 1 1 1 1 1 1 1 1 1 1 1 1 1	13.18%  100.0 %  76.87% 23.13%  100.0 %  18.44%
NO PROPOSITION A  Number of Precincts Precincts Reporting Total Votes YES NO  PROPOSITION B  Number of Precincts Precincts Reporting Total Votes YES NO	Total  1 1 1 1 1 1 1 1 1 1 1 1 1 1 1 1 1 1	13.18%  100.0 %  76.87% 23.13%  100.0 %  18.44% 81.56%
NO PROPOSITION A  Number of Precincts Precincts Reporting Total Votes YES NO  PROPOSITION B  Number of Precincts Precincts Reporting Total Votes YES NO	Total  1 1 1 1 1 1 1 1 1 1 1 1 1 1 1 1 1 1	13.18%  100.0 %  76.87% 23.13%  100.0 %  18.44%
NO PROPOSITION A  Number of Precincts Precincts Reporting Total Votes YES NO PROPOSITION B  Number of Precincts Precincts Reporting Total Votes YES NO	Total  1 134 103 31  Total  1 141 26 115	13.18%  100.0 %  76.87% 23.13%  100.0 %  18.44% 81.56%
NO PROPOSITION A  Number of Precincts Precincts Reporting Total Votes YES NO PROPOSITION B  Number of Precincts Precincts Reporting Total Votes YES NO CHADWICK SCHOOL	Total  1 1 1 1 1 1 1 1 1 1 1 1 1 1 1 1 1 1	13.18%  100.0 %  76.87% 23.13%  100.0 %  18.44% 81.56%
NO PROPOSITION A  Number of Precincts Precincts Reporting Total Votes YES NO PROPOSITION B  Number of Precincts Precincts Reporting Total Votes YES NO CHADWICK SCHOOL Number of Precincts	Total  134 103 31  Total  1 141 26 115	13.18%  100.0 %  76.87% 23.13%  100.0 %  18.44% 81.56%
NO PROPOSITION A  Number of Precincts Precincts Reporting Total Votes YES NO PROPOSITION B  Number of Precincts Precincts Reporting Total Votes YES NO CHADWICK SCHOOL  Number of Precincts Precincts Reporting	Total  134 103 31  Total  1 141 26 115	13.18% 100.0 % 76.87% 23.13% 100.0 % 18.44% 81.56%
NO PROPOSITION A  Number of Precincts Precincts Reporting Total Votes YES NO PROPOSITION B  Number of Precincts Precincts Reporting Total Votes YES NO CHADWICK SCHOOL Number of Precincts	Total  1 134 103 31  Total  1 141 141 266 115	13.18% 100.0 % 76.87% 23.13% 100.0 % 18.44% 81.56%

Date:11/03/10 Time:13:01:22 Page:1 of 4


0.82%

#### Summary For 12 LEAD HILL/18 OLDFIELD, All Counters, All Races

OFFICIAL RESULTS GENERAL ELECTION NOVEMBER 2, 2010

	NO A PMPE	. 2, 2010		
Registered Voters 471 - Cards Cast 258	54.78%	Num. Report Precinct 1 - Nu	ım. Reporting 1	100.00%
U.S. SENATOR			Total	
Number of Precincts			10121	
Precincts Reporting				100.0 %
Total Votes			252	
ROBIN CARNAHAN		DE		
ROY BLUNT		RE		
JONATHAN DINE		LIE		
JERRY BECK		CS	Γ 9	3.57%
Write-in Votes			1	0.40%
The state of the s	Sept 19 BR H	A STATE OF THE STA	1901 Taja 21.	15,000
STATE AUDITOR			Total	
Number of Precincts			1	
Precincts Reporting			1	100.0 %
Total Votes			249	
SUSAN MONTEE		DE	M 106	42.57%
TOM SCHWEICH		RE		
CHARLES W. BAUM		LIB	8	3.21%
Write-in Votes			0	
				Hara Marie
U.S. REP DIST 7		¥,j.º	Total	
Number of Precincts			10111	
Precincts Reporting			i	100.0 %
Total Votes			251	200,0 70
SCOTT ECKERSLEY		DE		37.05%
BILLY LONG		REI		
KEVIN CRAIG		LIB		
Write-in Votes			0	0.00%
	4			m. 2. V
STATE SENATE 20			Total	
Number of Precincts			I	
Precincts Reporting			I	100.0 %
Total Votes			244	
TERRY TRAW		DE		25.82%
JAY WASSON		REI		74.18%
Write-in Votes			0	0.00%
			·	K T
STATE REP DIST 142			Total	
Number of Precincts			1 otar 1	
Precincts Reporting			1	100.0 %
Total Votes			243	100.0 /0
RAYMOND (RAY) WETER		REI		87.65%
BRADLEY W. STUBBS		LIB		11.52%
Mais is Mass		Bib	20	0.8207

Dia Russeep, Wickie Johnsteal Essein Haren Mooky



Date:11/03/10 Time:13:01:22 Page:2 of 4

## Summary For 12 LEAD HILL/18 OLDFIELD, All Counters, All Races OFFICIAL RESULTS

INOVER	MDER 2, 2010	
Registered Voters 471 - Cards Cast 258 54.78%	Num. Report Precinct 1 - Num. Reporting 1	100.00%
ASSOC. JUDGE CIRCUIT DIV 1		
Number of Precincts	Total	
Precincts Reporting	I	
Total Votes	1	100.0 %
LARRY LUNA	188	
Write-in Votes	REP 185	98.40%
A AR THE WAY A REPORT OF THE PARTY OF THE PA	3	1.60%
ASSOC, CIRCUIT JUDGE DEIV 2		
ABBOO, CIRCOTT JODGE DELY 2	m	
Number of Precincts	Total	
Precincts Reporting	1	100 0 0/
Total Votes		100.0 %
JOHN WATERS		00.070/
Write-in Votes	REP 192 2	98.97%
*	Z 2 2 2 2 2 2 2 2 2 2 2 2 2 2 2 2 2 2 2	1.03%
PRESIDING COMMISSIONER		
The second secon	m., 1	
Number of Precincts	Total	
Precincts Reporting	1	100.0 %
Total Votes	182	100.0 %
LOU LAPAGLIA	REP 170	93.41%
Write-in Votes	12	6.59%
to resident the second	Athen	
CIRCUIT CLERK		
	Total	
Number of Precincts	1	
Precincts Reporting	_	100.0 %
Total Votes		100.0 70
BARBIE STILLINGS	REP 186	99.47%
Write-in Votes	1	0.53%
a term tagas talan a terminal terminal and	and the second of the second o	المحا مهالم
COUNTY CLERK		
	Total	į
Number of Precincts	1	
Precincts Reporting	$\overline{1}$	100.0 %
Total Votes		1
KAY BROWN	REP 185	98.93%
Write-in Votes	2	1.07%
No feet and the second	TO THE WAR TREATED	القارالغارسة الساعاء
ECORDER OF DEEDS		· · · <u>- · · · · · · · · · · · · · · · ·</u>
	. Total	1
Number of Precincts	1	
Precincts Reporting	1 1	100.0 %
Total Votes	240	
CANDY VALDIVIA	DEM 81	33.75%
KELLY BLUNT-HALL Write-in Votes	REP 159	66.25%
	<del>_</del> _ <del>_</del>	0.00%

Date:11/03/10 Time:13:01:22 Page:3 of 4

# Summary For 12 LEAD HILL/18 OLDFIELD, All Counters, All Races OFFICIAL RESULTS

	TAO A DYA	- XV-LC	<i>- ب</i> کا رک				
Registered Voters 471 - Cards Cast 258	54.78%	•	Num. F	eport Precinct	1 - Num. Re	porting 1	100.00%
PROSECUTING ATTORNEY	<del></del>					T-4-1	
Number of Precincts						Total	
Precincts Reporting						_	100.0 %
Total Votes						189	
AMY FITE					REP	187	98.94%
Write-in Votes						2	1.06%
ROLL SUBS. M. R. May 1. Nov. 4. Phys.	1 M 1 M 1 M 1 M 1 M 1 M 1 M 1 M 1 M 1 M	7C. "		.,× , ,		P46 3429	ండును సహించ
COUNTY AUDITOR						Total	
Number of Precincts						10141	
Precincts Reporting						i	100.0 %
Total Votes						192	
SUSAN G. YARNELL					REP	190	98.96%
Write-in Votes						2	1.04%
24 - 27 8 7 ·	<del>-</del>	K .	•		21.	- 1	· .
COLLECTOR OF REVENUE						T . 1	
Number of Precincts						Total	
Precincts Reporting						1	100.0 %
Total Votes						198	100.0 /0
TED NICHOLS					REP	197	99.49%
Write-in Votes						1	0.51%
the the Special Specia	र स लेंच्	•	í	e de la serie de l	الم المدعو	The 4 sec.	CAN TO
MO SUP JUDGE FISCHER						m . 1	
Number of Precincts						Total 1	
Precincts Reporting							100.0 %
Total Votes						200	200.0 70
YES						142	71.00%
NO						58	29.00%
CAR TO AT THE THE APPLICATION OF THE AT				A4 15 5		to Law Yills	a. 3.4. S
APPEALS JUDGE BARNEY						m . 1	
Number of Precincts						Total	
Precincts Reporting						1 T	100.0 %
Total Votes						202	100.0 /0
YES	<del>.</del>					142	70.30%
NO						60	29.70%
The state of the s	* 8 X				% <b>34</b> \$		E year about "
APPEALS JUDGE BURRELL						Total	
Number of Precincts						101al 1	
Precincts Reporting						1	100.0 %
Total Votes						201	
YES	•					145	72.14%
NO					**	56	27.86%
•	ħ	, t			<i>P</i> *	* × 31,50	** = **

Date:11/03/10 Time:13:01:35 Page:1 of 4

## Summary For 15 NORTH LINN, All Counters, All Races

OFFICIAL RESULTS GENERAL ELECTION NOVEMBER 2, 2010

Registered Voters 737 - Cards Cast 427	57.94% Num. Report Precinct 1 - Num. Reporting	ng 1	100.00%
U.S. SENATOR		Γotal	
Number of Precincts		1	
Precincts Reporting		1	100.0 %
Total Votes		426	
ROBIN CARNAHAN	DEM	106	24.88%
ROY BLUNT	REP	295	69.25%
JONATHAN DINE	LIB	17	3.99%
JERRY BECK	CST	7	1.64%
Write-in Votes		1	0.23%
THE STATE OF	en en la proportion de la company de la comp		ಕವೆ <u>ಬ್ಲಾ <b>ಬಾ</b>ಕುಕ್</u>
STATE AUDITOR	г	otal	
Number of Precincts	•	I	
Precincts Reporting		ī	100.0 %
Total Votes		426	
SUSAN MONTEE	DEM	127	29.81%
TOM SCHWEICH	REP	273	64.08%
CHARLES W. BAUM	LIB	26	6.10%
Write-in Votes		0	0.00%
** &\ •		£ 24 "	Marian La
U.S. REP DIST 7			
	Т	otal	
Number of Precincts		I	1000
Precincts Reporting			100.0 %
Total Votes		424	
SCOTT ECKERSLEY	DEM	115	27.12%
BILLY LONG	REP	267	62.97%
KEVIN CRAIG	LIB	40 2	9.43%
Write-in Votes	The second secon	_	0.47%
STATE SENATE 20			
N. I. CD C.	Т	otal	
Number of Precincts		I	100.0 %
Precincts Reporting			100.0 %
Total Votes	DEM	420 85	20.24%
TERRY TRAW JAY WASSON			79.76%
Write-in Votes	KEP	933	0.00%
Write-iii Votes		<del></del>	\$ 646
STATE REP DIST 142			
	Т	otal	
Number of Precincts		1	100000
Precincts Reporting			100.0 %
Total Votes		415	04 #05
RAYMOND (RAY) WETER		351	84.58%
BRADLEY W. STUBBS	LIB	63	15.18%

Son Russey, Wickie Johns Cacle Essein Haren Mooly

Date:11/03/10 Time:13:01:36 Page:2 of 4

## Summary For 15 NORTH LINN, All Counters, All Races

Registered Voters 737 - Cards Cast 427	57.94%	Num. Report Precinct 1 - Num. Reporting 1	100.00%
ASSOC. JUDGE CIRCUIT DIV 1			
]		Total	
Number of Precincts		1	100 0 01
Precincts Reporting			100.0 %
Total Votes  LARRY LUNA		362 REP 360	00.450/
Write-in Votes			99.45%
Wille-III Votes	<b>9</b> 6 Fr	2	0.55%
ASSOC. CIRCUIT JUDGE DEIV 2			
Number of Precincts		Total	,
Precincts Reporting		1	100 0 0/
Total Votes		1 371	100.0 %
JOHN WATERS			00 469/
Write-in Votes		REP 369 2	99.46% 0.54%
OFFICE TO THE SECOND STATE OF THE SECOND STATE	e yar mana wa		U.J470
PRESIDING COMMISSIONER			
RESIDING COMMISSIONER		Total	
Number of Precincts		10141	
Precincts Reporting		1	100.0 %
Total Votes		363	100.0 70
LOU LAPAGLIA		REP 362	99.72%
Write-in Votes		1	0.28%
St. Conference Color come 1 1 1 1 1 1	ا مالدالمالية	The second secon	` -* * ~
CIRCUIT CLERK			
		Total	Į
Number of Precincts		1	,
Precincts Reporting			100.0 %
Total Votes		369	
BARBIE STILLINGS		REP 367	99.46%
Write-in Votes		2	0.54%
<u></u>	** **· ·	A COMPANY OF THE PROPERTY OF T	** *** ;
COUNTY CLERK		Total	ļ
Number of Precincts		1	9
Precincts Reporting			100.0 %
Total Votes		361	
KAY BROWN		REP 360	99.72%
Write-in Votes		The second section of a second	0.28%
	f Ear (Ag) a w	L. 大震义。 电压性动脉 光文 一下 10 元 11 一种11 元 2	9 G S
RECORDER OF DEEDS		Total	
Number of Precincts		1	
Precincts Reporting		1 :	00.0 %
Total Votes		419	
CANDY VALDIVIA		DEM 97	23.15%
KELLY BLUNT-HALL		REP 322	76.85%
Write-in Votes		0	0.00%
<u>L</u>		A 100 Marie 100	* /

Date:11/03/10 Time:13:01:36 Page:3 of 4

## Summary For 15 NORTH LINN, All Counters, All Races

Registered Voters 737 - Cards Cast 427	57.94%	•	Num. Re	port Precinct	t 1 - Num.	Reporting 1	100.00%
PROSECUTING ATTORNEY			<del></del>				
Number of Precincts						Total	
Precincts Reporting						1	1000 0
Total Votes						1 366	
AMY FITE					REP	363	
Write-in Votes					KEF	303	0.82%
The state of the s		فيدا العاليمية		43a ·	The Control		V.02/0
COUNTY AUDITOR						<u>-</u>	
Number of Precincts						Total	
						1	1000 0
Precincts Reporting Total Votes						1 363	100.0 %
SUSAN G. YARNELL					REP	361	99.45%
Write-in Votes					KEP	2	99.45%
Wille-III Votes			· · · · · · · · ·				
COLLECTOR OF REVENUE						-	
Number of Precincts						Total	
						1	1000 0
Precincts Reporting Total Votes						1	100.0 %
						367	99.46%
TEN NICHOLE							
TED NICHOLS Write-in Votes					REP	365	
Write-in Votes	The state of the s	Walter Land Committee Committee		* •• 2: va}		303 2 Stalester sta	0.54%
Write-in Votes	en e			, a 1. a;		2	0.54%
Write-in Votes	and the second	v v din je kiri	<del>-</del>	, es 7: deļ		2 15044490 (3)	0.54%
Write-in Votes  MO SUP JUDGE FISCHER	r v reed paste			, a 7: 20Y		2	0.54%
Write-in Votes  MO SUP JUDGE FISCHER  Number of Precincts	r to the end of the second		÷			Total	0.54%
Write-in Votes  MO SUP JUDGE FISCHER	en e	v redijerde gler		, er 11 est		Total 1	0.54%
Write-in Votes  MO SUP JUDGE FISCHER  Number of Precincts Precincts Reporting	and the second			, a 11 mg		Total 1	0.54% 100.0 %
Write-in Votes  MO SUP JUDGE FISCHER  Number of Precincts Precincts Reporting Total Votes YES NO	n verice parties			T W ST		7 Total 1 1 356	0.54% 100.0 % 71.91%
Write-in Votes  MO SUP JUDGE FISCHER  Number of Precincts Precincts Reporting Total Votes YES NO			~~	7		Total 1 1 356 256	0.54% 100.0 % 71.91%
Write-in Votes  MO SUP JUDGE FISCHER  Number of Precincts Precincts Reporting Total Votes YES NO					া ব্যু ক্যুন্থ	Total 1 1 356 256 100	0.54% 100.0 % 71.91%
Write-in Votes  MO SUP JUDGE FISCHER  Number of Precincts Precincts Reporting Total Votes YES NO					া ব্যু ক্যুন্থ	Total 1 1 356 256 100	0.54% 100.0 %
Write-in Votes  MO SUP JUDGE FISCHER  Number of Precincts Precincts Reporting Total Votes YES NO  APPEALS JUDGE BARNEY					া ব্যু ক্যুন্থ	Total 1 1 356 256 100	0.54% 100.0 % 71.91% 28.09%
Write-in Votes  MO SUP JUDGE FISCHER  Number of Precincts Precincts Reporting Total Votes YES NO  APPEALS JUDGE BARNEY  Number of Precincts					া ব্যু ক্যুন্থ	Total 1 1 356 256 100  Total I	0.54% 100.0 % 71.91% 28.09%
Write-in Votes  MO SUP JUDGE FISCHER  Number of Precincts Precincts Reporting Total Votes YES NO  APPEALS JUDGE BARNEY  Number of Precincts Precincts Reporting Total Votes YES					া ব্যু ক্যুন্থ	Total 1 356 256 100  Total 1 1 1 1 1 1 1 1 1 1	0.54% 100.0 % 71.91% 28.09%
Write-in Votes  MO SUP JUDGE FISCHER  Number of Precincts Precincts Reporting Total Votes YES NO  APPEALS JUDGE BARNEY  Number of Precincts Precincts Reporting Total Votes					া ব্যু ক্যুন্থ	Total 1 356 256 100  Total I 1 354	0.54%  100.0 %  71.91% 28.09%  100.0 %  69.21%
Write-in Votes  MO SUP JUDGE FISCHER  Number of Precincts Precincts Reporting Total Votes YES NO  APPEALS JUDGE BARNEY  Number of Precincts Precincts Reporting Total Votes YES NO					্ৰু ক্ <sub>ষ</sub> ুক	Total 1 1 356 256 100  Total 1 1 354 245	0.54%  100.0 %  71.91% 28.09%  100.0 %  69.21% 30.79%
Write-in Votes  MO SUP JUDGE FISCHER  Number of Precincts Precincts Reporting Total Votes YES NO  APPEALS JUDGE BARNEY  Number of Precincts Precincts Reporting Total Votes YES NO					্ৰু ক্ <sub>ষ</sub> ুক	Total 1 1 356 256 100  Total 1 1 34 245 109	0.54%  100.0 %  71.91% 28.09%  100.0 %  69.21% 30.79%
Write-in Votes  MO SUP JUDGE FISCHER  Number of Precincts Precincts Reporting Total Votes  YES NO  APPEALS JUDGE BARNEY  Number of Precincts Precincts Reporting Total Votes  YES NO  APPEALS JUDGE BURRELL					্ৰু ক্ <sub>ষ</sub> ুক	Total 1 356 256 100  Total 1 1 354 245 109	0.54%  100.0 %  71.91% 28.09%  100.0 %  69.21% 30.79%
Write-in Votes  MO SUP JUDGE FISCHER  Number of Precincts Precincts Reporting Total Votes  YES NO  APPEALS JUDGE BARNEY  Number of Precincts Precincts Reporting Total Votes  YES NO  APPEALS JUDGE BURRELL  Number of Precincts					্ৰু ক্ <sub>ষ</sub> ুক	Total 1 1 356 256 100  Total 1 1 354 245 109  Total 1	0.54% 100.0 % 71.91% 28.09% 100.0 % 69.21% 30.79%
Write-in Votes  MO SUP JUDGE FISCHER  Number of Precincts Precincts Reporting Total Votes YES NO  APPEALS JUDGE BARNEY  Number of Precincts Precincts Reporting Total Votes YES NO  APPEALS JUDGE BURRELL  Number of Precincts Precincts Reporting					্ৰু ক্ <sub>ষ</sub> ুক	Total 1 1 356 256 100  Total 1 1 354 245 109  Total 1 1 1 1 1	0.54%  100.0 %  71.91% 28.09%  100.0 %  69.21% 30.79%
Write-in Votes  MO SUP JUDGE FISCHER  Number of Precincts Precincts Reporting Total Votes  YES NO  APPEALS JUDGE BARNEY  Number of Precincts Precincts Reporting Total Votes  YES NO  APPEALS JUDGE BURRELL  Number of Precincts Precincts Reporting Total Votes  YES NO					্ৰু ক্ <sub>ষ</sub> ুক	Total 1 1 356 256 100  Total 1 1 354 245 109  Total 1 1 356	0.54% 100.0 % 71.91% 28.09% 100.0 % 69.21% 30.79%
Write-in Votes  MO SUP JUDGE FISCHER  Number of Precincts Precincts Reporting Total Votes YES NO  APPEALS JUDGE BARNEY  Number of Precincts Precincts Reporting Total Votes YES NO  APPEALS JUDGE BURRELL  Number of Precincts Precincts Reporting					্ৰু ক্ <sub>ষ</sub> ুক	Total 1 1 356 256 100  Total 1 1 354 245 109  Total 1 1 1 1 1	0.54%  100.0 %  71.91% 28.09%  100.0 %  69.21% 30.79%

Date:11/03/10 Time:13:01:36 Page:4 of 4

#### Summary For 15 NORTH LINN, All Counters, All Races OFFICIAL RESULTS

	57.94%	Num. Report Precinct 1 - Num. Rep	orting 1	100.009
AMENDMENT 1			T-4-1	
Number of Precincts			Total	
			I	100 0 0
Precincts Reporting Total Votes			106	100.0 %
YES		· · · · · · · · · · · · · · · · · · ·	406	76.050
NO			310	
NO z	<b>X</b>	AND THE PROPERTY OF THE PROPER	96	23.65%
AMENDMENT 2				
			Total	
Number of Precincts			1	
Precincts Reporting			1	100.0 9
Total Votes			416	
YES				64.90%
NO			146	35.10%
The second secon	الله الله الله الله الله الله الله الله	at the same and and and	Service of the servic	Production of
AMENDMENT 3			T. d. I	-
Normalian a C Dunain ata			Total	
Number of Precincts			I	100 0 0
Precincts Reporting Total Votes				100.0 %
			418	90.43%
YES NO			378 40	
NO				9.57%
PROPOSITION A		<b>&gt;</b>		
PROPOSITION A  Number of Precincts  Precincts Reporting		<b>3</b> 1	Total 1	100.0 %
Number of Precincts		<b>.</b>	Total 1	
Number of Precincts Precincts Reporting Total Votes YES		<b>.</b>	Total 1 1	
Number of Precincts Precincts Reporting Total Votes YES NO		\$	Total 1 1 411 317 94	100.0 % 77.13% 22.87%
Number of Precincts Precincts Reporting Total Votes YES	du de		Total 1 1 411 317 94	100.0 % 77.13%
Number of Precincts Precincts Reporting Total Votes YES NO	Step 1 St		Total 1 1 411 317 94	100.0 % 77.13% 22.87%
Number of Precincts Precincts Reporting Total Votes YES NO PROPOSITION B	Str. Comments of the street of		Total	100.0 % 77.13% 22.87%
Number of Precincts Precincts Reporting Total Votes YES NO PROPOSITION B Number of Precincts	de de		Total 1 411 317 94 Total 1	100.0 % 77.13% 22.87%
Number of Precincts Precincts Reporting Total Votes YES NO PROPOSITION B  Number of Precincts Precincts Reporting	der de la companya d		Total 1 411 317 94 Total 1 1	100.0 % 77.13% 22.87%
Number of Precincts Precincts Reporting Total Votes YES NO PROPOSITION B  Number of Precincts Precincts Reporting Total Votes			Total	100.0 % 77.13% 22.87%
Number of Precincts Precincts Reporting Total Votes YES NO PROPOSITION B  Number of Precincts Precincts Reporting Total Votes YES	der &		Total	100.0 % 77.13% 22.87% 100.0 % 36.64%
Number of Precincts Precincts Reporting Total Votes YES NO PROPOSITION B  Number of Precincts Precincts Reporting Total Votes	stre. A		Total	100.0 % 77.13% 22.87% 100.0 %
Number of Precincts Precincts Reporting Total Votes YES NO PROPOSITION B  Number of Precincts Precincts Reporting Total Votes YES NO	Ster A	AT	Total	100.0 % 77.13% 22.87% 100.0 % 36.64% 63.36%
Number of Precincts Precincts Reporting Total Votes YES NO PROPOSITION B  Number of Precincts Precincts Reporting Total Votes YES NO CHADWICK SCHOOL		AT	Total	100.0 % 77.13% 22.87% 100.0 % 36.64% 63.36%
Number of Precincts Precincts Reporting Total Votes YES NO PROPOSITION B  Number of Precincts Precincts Reporting Total Votes YES NO CHADWICK SCHOOL Number of Precincts		AT	Total	100.0 % 77.13% 22.87% 100.0 % 36.64% 63.36%
Number of Precincts Precincts Reporting Total Votes YES NO PROPOSITION B  Number of Precincts Precincts Reporting Total Votes YES NO CHADWICK SCHOOL  Number of Precincts Precincts Reporting		AT	Total	100.0 % 77.13% 22.87% 100.0 % 36.64% 63.36%
Number of Precincts Precincts Reporting Total Votes YES NO PROPOSITION B  Number of Precincts Precincts Reporting Total Votes YES NO CHADWICK SCHOOL  Number of Precincts Precincts Reporting Total Votes Total Votes Total Votes Total Votes Total Votes Precincts Reporting Total Votes	der A	AT	Total	100.0 % 77.13% 22.87% 100.0 % 36.64% 63.36%
Number of Precincts Precincts Reporting Total Votes YES NO PROPOSITION B  Number of Precincts Precincts Reporting Total Votes YES NO CHADWICK SCHOOL  Number of Precincts Precincts Reporting	Str. A.	AT	Total	100.0 % 77.13% 22.87% 100.0 % 36.64% 63.36%

Date: 11/03/10 Time:13:01:47 Page:1 of 4


#### Summary For 17 McCRACKEN, All Counters, All Races OFFICIAL RESULTS

**GENERAL ELECTION** NOVEMBER 2, 2010

Registered Voters 1530 - Cards Cast 845	55.23%	Num. Report Precinct 1 - Num. Report	ing 1	100.00%
U.S. SENATOR				
		•	Total	
Number of Precincts	•		1	
Precincts Reporting			1	100.0 %
Total Votes			842	
ROBIN CARNAHAN		DEM	165	19.60%
ROY BLUNT		REP	627	74.47%
JONATHAN DINE		LIB	30	3.56%
JERRY BECK		CST	20	2.38%
Write-in Votes	****	· · · · · · · · · · · · · · · · · · ·	0	0.00%
OTATE ALIDITOR	خور بيط الله الله الله الله الله الله الله الل		in week	,
STATE AUDITOR			Total	
Number of Precincts			1	
Precincts Reporting				100.0 %
Total Votes	•		833	100.0 /
SUSAN MONTEE		DEM	239	28.69%
TOM SCHWEICH		REP	563	67.59%
CHARLES W. BAUM		LIB	31	3.72%
Write-in Votes			0	0.00%
THE RESERVE AND THE PARTY OF	A WAS TO MAKE THE SAME OF			
U.S. REP DIST 7	· · · · · · · · ·	,	F-4-1	
Number of Precincts		·	Fotal 1	,
Precincts Reporting			_	100.0 %
Total Votes	•		836	100.0 70
SCOTT ECKERSLEY		. DEM	220	26,32%
BILLY LONG		REP	556	66.51%
KEVIN CRAIG		LIB	59	7.06%
Write-in Votes		515	ĺ	0.12%
HARMAN TALENT TO	Migra	*/ W * * * * * * * * * * * * * * * * * *	مان بان	1 44410
STATE SENATE 20				
Non-ton-Chart 4	<b>'</b> :	7	[otal	
Number of Precincts			1	
Precincts Reporting				100.0 %
Total Votes		Y2171 6	828	10 5007
TERRY TRAW		DEM	155	18.72%
JAY WASSON		REP		81.04%
Write-in Votes	Tall March & March 1998	- CONTRACTOR STATE AND AND THE BEST AND	2	0.24%
STATE REP DIST 142				
		מ	l'otal	
Number of Precincts			1	
Precincts Reporting			1	100.0 %
Total Votes			821	
RAYMOND (RAY) WETER	···-	REP	703	85.63%
BRADLEY W. STUBBS		LIB	116	14.13%
Write_in Votes			2	0.24%

Write-in Votes Sin ansey, liekie Johns Call Eisil Faren Mosky

0.24%



Date:11/03/10 Time:13:01:47 Page:2 of 4

# Summary For 17 McCRACKEN, All Counters, All Races OFFICIAL RESULTS

Registered Voters 1530 - Cards Cast 845	55.23%		Num. Report Precinc	t 1 - Num	Reporting 1	100.00%
ASSOC. JUDGE CIRCUIT DIV 1			-			
Number of Precincts					Total	
					1	
Precincts Reporting						100.0 %
Total Votes					743	
LARRY LUNA				REP	734	
Write-in Votes		2			9	
	. East m	Saltan 🔊 it is at	Section 16 Section 2015	* jes in top #	<u>توک</u> ۵ - سول ۲	man and the same of
ASSOC. CIRCUIT JUDGE DEIV 2	•				m . 1	
Number of Precincts					Total	
Precincts Reporting					-	100.0 %
Total Votes					758	10010 70
JOHN WATERS		<del></del>		REP	755	99.60%
Write-in Votes				ICL)	3	0.40%
12.4	·				<u>ب</u> الم الا	0.4070
PRESIDING COMMISSIONER						
					Total	
Number of Precincts					1	
Precincts Reporting					Ī	100.0 %
Total Votes					732	
LOU LAPAGLIA			· · · · · · · · · · · · · · · · · · ·	REP	720	98.36%
Write-in Votes					12	1.64%
CIRCUIT CLERK					E- 4 - 4	4 340
				•	Total	Į
Number of Precincts					1	
Precincts Reporting					1	100.0 %
Total Votes	. =				726	
BARBIE STILLINGS				REP	714	98.35%
Write-in Votes					12	1.65%
Y A STATE OF THE S	9 5 4			1 16.	2 Jag 3 A	- ^4-
COUNTY CLERK			<del></del>			
Number of Precincts					Total	ı
					1	1000 000
Precincts Reporting Total Votes						100.0 %
KAY BROWN	<del> </del>			222	731	
Write-in Votes				REP	724	99.04%
Witte-III votes			- > K = A	* *	<u> </u>	0.96%
RECORDER OF DEEDS	•				and the second of	
·					Total	Į,
Number of Precincts					1	· .
Precincts Reporting					Î	100.0 %
Total Votes					821	
CANDY VALDIVIA				DEM	219	26.67%
KELLY BLUNT-HALL				REP	601	73.20%
Write-in Votes				ILLI	1	0.12%
Wheel Strawers and V					1	U.12/0

Date:11/03/10 Time:13:01:47 Page:3 of 4

#### Summary For 17 McCRACKEN, All Counters, All Races OFFICIAL RESULTS

**GENERAL ELECTION** NOVEMBER 2, 2010

Registered Voters 1530 - Cards Cast 845 55.2	3% Num. Report Precinct 1 - Num. Reporting 1	100.00
PROSECUTING ATTORNEY		
Number of Precincts	Total	
Precincts Reporting	1	100.0 9
Total Votes	747	100.0
AMY FITE	REP 741	99.209
Write-in Votes	6	
n / 4 - / 2	*	0.007
COUNTY AUDITOR		
Niverban of Descions	Total	
Number of Precincts	<u>I</u>	
Precincts Reporting	1	100.0
Total Votes	. 730	00.00
SUSAN G. YARNELL	REP 725	99.329
Write-in Votes	5	0.689
COLLECTOR OF REVENUE		
SOLLECTOR OF REVERGE	Total	
Number of Precincts	1	
Precincts Reporting	i	100.0
Total Votes	741	100.0
TED NICHOLS	REP 734	99.069
Write-in Votes	7	0.949
	\$ pt.	and the masks.
MO SUP JUDGE FISCHER		
	Total	
Number of Precincts	1	
Precincts Reporting	1	100.0 9
	1	100.0 /
Total Votes	723	100.0 7
Total Votes YES		
Total Votes	723	74.419
Total Votes YES NO	723 538	74.419 25.599
Total Votes YES NO APPEALS JUDGE BARNEY	723 538 185	74.419 25.599
Total Votes YES NO APPEALS JUDGE BARNEY Number of Precincts	723 538 185	74.419 25.599
Total Votes YES NO APPEALS JUDGE BARNEY Number of Precincts Precincts Reporting	723 538 185 Total 1	74.419 25.599
Total Votes YES NO APPEALS JUDGE BARNEY  Number of Precincts Precincts Reporting Total Votes	723 538 185 Total 1	74.41% 25.59%
Total Votes YES NO APPEALS JUDGE BARNEY  Number of Precincts Precincts Reporting Total Votes YES	723 538 185  Total 1 1 716 514	74.41% 25.59% 100.0 %
Total Votes YES NO APPEALS JUDGE BARNEY  Number of Precincts Precincts Reporting Total Votes	723 538 185  Total 1 1 716 514 202	74.41% 25.59%
Total Votes YES NO APPEALS JUDGE BARNEY  Number of Precincts Precincts Reporting Total Votes YES NO	723 538 185  Total 1 1 716 514	74.419 25.599 100.0 9
Total Votes YES NO APPEALS JUDGE BARNEY  Number of Precincts Precincts Reporting Total Votes YES	723 538 185  Total 1 1 716 514 202	74.419 25.599 100.0 9
Total Votes YES NO APPEALS JUDGE BARNEY Number of Precincts Precincts Reporting Total Votes YES NO APPEALS JUDGE BURRELL	723 538 185  Total 1 1 716 514 202	74.419 25.599 100.0 9
Total Votes YES NO APPEALS JUDGE BARNEY  Number of Precincts Precincts Reporting Total Votes YES NO APPEALS JUDGE BURRELL  Number of Precincts	723 538 185  Total  1 1 716 514 202	74.419 25.599 100.0 9 71.799 28.219
Total Votes YES NO APPEALS JUDGE BARNEY  Number of Precincts Precincts Reporting Total Votes YES NO APPEALS JUDGE BURRELL  Number of Precincts Precincts Reporting	723 538 185  Total 1 1 716 514 202  Total 1 1 1	74.419 25.599 100.0 9 71.799 28.219
Total Votes YES NO APPEALS JUDGE BARNEY  Number of Precincts Precincts Reporting Total Votes YES NO APPEALS JUDGE BURRELL  Number of Precincts	723 538 185  Total  1 1 716 514 202	74.41% 25.59% 100.0 %

Date:11/03/10 Time:13:01:47 Page:4 of 4

# Summary For 17 McCRACKEN, All Counters, All Races OFFICIAL RESULTS GENERAL ELECTION NOVEMBER 2, 2010

Registered Voters 1530 - Cards Cast 845 55.23%	Num. Report Precinct I - Num. Reporting I	100.00%
AMENDMENT I		
N. 1	Total	I
Number of Precincts	1	
Precincts Reporting		100.0 %
Total Votes	806	
YES	601	74.57%
NO	205	25.43%
AMENDMENT 2		*******
AWENDMENT 2	Total	ļ
Number of Precincts	1	
Precincts Reporting		100.0 %
Total Votes	822	100.0 70
YES		64.48%
NO		35.52%
1 Takin te to grade to the grade		ن و دورون نام آب وازیستانها دام آ
AMENDMENT 3	ণ	1
	Total	1
Number of Precincts	1	
Precincts Reporting	1	100.0 %
Total Votes	827	
YES	746	90.21%
NO	81	9.79%
表面是 \$P\$ \$P\$ \$P\$ \$P\$ \$P\$ \$P\$ \$P\$ \$P\$ \$P\$ \$P	The transfer of the state of th	* * * *
PROPOSITION A		1
	Total	Į,
Number of Precincts	1	
Precincts Reporting		100.0 %
Total Votes	819	
YES	652	79.61%
NO	167	20.39%
7 i	A Company	•
PROPOSITION B		1
N. 1. CD 1.	Total	í
Number of Precincts	1	100 0 01
Precincts Reporting		100.0 %
Total Votes	836	00.050
YES	278	33.25%
NO	558	66.75%

Time:13:02:10

Date: 11/03/10

Page:1 of 4

### Summary For 20 POLK, All Counters, All Races

OFFICIAL RESULTS **GENERAL ELECTION** NOVEMBER 2, 2010

Registered Voters 2296 - Cards Cast 1167	50.83%	Num. Report Precinct 1 - Num. Reporting	1 100.00%
U.S. SENATOR			•
		_ Tota	al
Number of Precincts			1
Precincts Reporting			1 100.0 %
Total Votes		116	
ROBIN CARNAHAN		DEM 33	
ROY BLUNT		REP 73	
JONATHAN DINE		LIB 4	
JERRY BECK		CST 4	
Write-in Votes			2 0.17%
The second secon	at the state of th	The second of th	AND THE PROPERTY.
STATE AUDITOR		Tota	1
Number of Precincts		100	1
Precincts Reporting			I 100.0 %
Total Votes		115	
SUSAN MONTEE		DEM 45	
TOM SCHWEICH		REP 66	
CHARLES W. BAUM		LIB 3	
Write-in Votes			0.00%
		Committee the committee of the committee	
U.S. REP DIST 7		· -	
		Tota	I.
Number of Precincts			1
Precincts Reporting			1 100.0 %
Total Votes		115	3
SCOTT ECKERSLEY		DEM 39	34.00%
BILLY LONG		REP 66	
KEVIN CRAIG		LIB 93	
Write-in Votes		17-2-141	3 0.26%
The Committee of the Co	en (1) us	· · · · · · · · · · · · · · · · · · ·	English of the first
STATE SENATE 20		Tota	1
Number of Precincts			.1 1
Precincts Reporting			i 100.0 %
Total Votes		115	
TERRY TRAW		DEM 24	
JAY WASSON		REP 904	
Write-in Votes			0.09%
TITLE III TOLES		may the T	0.0570
STATE REP DIST 141			
		Tota	1
Number of Precincts			I
Precincts Reporting			I 100.0 %
Total Votes		1133	
BOB RUBINO		DEM 32	
KEVIN ELMER		REP 81:	
White in Water		•	N 00%

Losa Oursey, Vickie Johnstad Essechet

Write-in Votes

Date:11/03/10 Time:13:02:10 Page:2 of 4

# Summary For 20 POLK, All Counters, All Races OFFICIAL RESULTS

Registered Voters 2296 - Cards Cast 1167 50.83%	Num. Report Precinct 1 - Num. Reporting 1	100.00%
ASSOC. JUDGE CIRCUIT DIV 1		
Number of Precincts	Total	
	I.	100 0 0/
Precincts Reporting Total Votes		100.0 %
LARRY LUNA	976	00.000/
Write-in Votes	REP 969	
Wille-III Votes	7	0.72%
ASSOC. CIRCUIT JUDGE DEIV 2		
Number of Precincts	Total 1	
Precincts Reporting	<del>-</del>	100.0 %
Total Votes	969	100.0 70
JOHN WATERS	REP 962	99.28%
Write-in Votes	702	0.72%
TELLO III TOLOS		0.7270
PRESIDING COMMISSIONER		
I RESIDING COMMISSIONER	Total	
Number of Precincts	1	
Precincts Reporting	-	100.0 %
Total Votes	968	100.0 70
LOU LAPAGLIA	REP 963	99.48%
Write-in Votes	5	0.52%
and the second s	The second secon	`` 4
CIRCUIT CLERK		
	Total	
Number of Precincts	1	
Precincts Reporting		100.0 %
Total Votes	984	
BARBIE STILLINGS	REP 978	99.39%
Write-in Votes	6	0.61%
COUNTY CLERK	A STATE OF THE STA	الأسرير والأستينيسية والمحبوب
	Total	
Number of Precincts	1	
Precincts Reporting		100.0 %
Total Votes	995	
KAY BROWN	REP 992	
Write-in Votes	3	0.30%
	production of the state of the control of the state of the control	₩°
RECORDER OF DEEDS	Total	
Number of Precincts	• 1	
Precincts Reporting	1	100.0 %
Total Votes	1119	
CANDY VALDIVIA	DEM 354	31.64%
KELLY BLUNT-HALL	REP 764	68.28%
Write-in Votes	1	0.09%

Date:11/03/10 Time:13:02:10 Page:3 of 4

#### Summary For 20 POLK, All Counters, All Races OFFICIAL RESULTS

Registered Voters 2296 - Cards Cast 1167 50.83%	Num. Report Precinct 1 - Num. Reporting 1	100.00%
PROSECUTING ATTORNEY	T	
Number of Precincts	Total	
Precincts Reporting	i	100.0 %
Total Votes	986	
AMY FITE	REP 980	99.39%
Write-in Votes	6	0.61%
The state of the s	THE STATE OF THE S	(J. 1916) A 4 4 5 5 5 5 5 5 5 5 5 5 5 5 5 5 5 5 5
COUNTY AUDITOR		
27 1 0D 1	Total	
Number of Precincts	1	100 0 0/
Precincts Reporting	1	100.0 %
Total Votes SUSAN G. YARNELL	985 REP 980	99.49%
Write-in Votes	- 5	0.51%
THE MITTER	17 (1 Mar) 1822	** :::::::::::::::::::::::::::::::::::
COLLECTOR OF REVENUE		
	Total	
Number of Precincts	1	
Precincts Reporting	1	100.0 %
Total Votes	1017	
TED NICHOLS	REP 1012	99.51%
Write-in Votes	5	0.49%
AND AND THE SECOND SECO	and the same of th	and the second
MO SUP JUDGE FISCHER	m . 1	
Number of Precincts	Total 1	
Precincts Reporting	-	100.0 %
Total Votes	1034	100.0 78
YES	772	74.66%
NO	262	
Separate data to the first that the first terms are the first terms and the first terms are the first terms and the first terms are the first term		ಪ್ರಕೃತ ಕ್ರ
APPEALS JUDGE BARNEY		
	Total	
Number of Precincts	1	
Precincts Reporting	_1	100.0 %
Total Votes	1026	
YES		72.90%
NO	278	27.10%
· · · · · · · · · · · · · · · · · · ·	The Community of Section of the Control of the Cont	and Market Area
APPEALS JUDGE BURRELL	Total	
Number of Precincts	10121	
Precincts Reporting	_	100.0 %
Total Votes	1033	100.0 70
YES	787	76.19%
NO	246	23.81%
	way yes a second of the second	2 -

Date:11/03/10 Time:13:02:10 Page:4 of 4

# Summary For 20 POLK, All Counters, All Races OFFICIAL RESULTS GENERAL ELECTION NOVEMBER 2, 2010

Registered Voters 2296 - Cards Cast 1167	50.83%		Num. Report P	recinct I -	Num. Reporting	100.00%
AMENDMENT 1			<del></del> -			
					Tota	1
Number of Precincts				•		l .
Precincts Reporting					:	ا 100.0 % <sup>3</sup>
Total Votes					1116	5
YES	_				850	76.70%
NO					260	23.30%
And the state of t	لأأيدن أكم	ا 18 المكت منت عا	علايم الأسيسوان	್ಷಿಯ ಕ್ಷ	illiens - Ni jakolii illia ses	المتعاقب مرشدات
AMENDMENT 2				-		
Number of Precincts					Tota	
Precincts Reporting					]	- ,
Total Votes					1122	
YES			<del>-</del>		1133	
NO					747	
THE COLOR SECTION ASSESSMENT AND ASSESSMENT OF THE SECTION ASSESSMENT ASSESSM		TO DESCRIPTION OF STREET	rojek i Bolikaro iz		386	
	#j. c# ulis #stantifu #c./lic	a kilometer interesta, januaritan	r tearn in this tear is a	are time	i aa Hardii Qi	يُومين التيامين ( چ. : 
AMENDMENT 3						ĺ
N					Total	Ļ
Number of Precincts					I	
Precincts Reporting					1	
Total Votes		. <u> </u>			1146	
YES					1024	
NO					122	
act y		4 3	\d a	ጎዛ	y 3.	J. 1 Jan. 5
PROPOSITION A						į
NT					Total	ŗ.
Number of Precincts					1	
Precincts Reporting						100.0 %
Total Votes					1142	
YES					894	_
NO					248	
An	* *	& 6 & 48	Se 62 140	وي . الأناديث		ميكان محريت
PROPOSITION B						
					Total	<u> </u>
Number of Precincts					I	3.
Precincts Reporting						100.0 % 📜
Total Votes		<u> </u>			1163	
YES					329	28.29%
NO					834	71.71%

4.

Write-in Votes

#### Election Summary Report CHRISTIAN CO MO GENERAL ELECTION

Date:11/03/10 Time:13:02:19 Page:1 of 4

# Summary For 21 UNION CHAPEL 1, All Counters, All Races OFFICIAL RESULTS

GENERAL ELECTION NOVEMBER 2, 2010

Registered Voters 2775 - Cards Cast 1419 51.149	% Num. Report Precinct 1 - Num. Reporting 1	100.00%
U.S. SENATOR	_	
Number of Precincts	Total	
Precincts Reporting	1	100 0 0/
Total Votes	1	100.0 %
ROBIN CARNAHAN	1403	22.6704
ROY BLUNT	DEM 318	22.67%
	REP 1020	72.70%
JONATHAN DINE	LIB 38	2.71%
JERRY BECK Write-in Votes	CST 27	1.92%
Write-in Votes	0	0.00%
STATE AUDITOR		
	Total	
Number of Precincts	1	
Precincts Reporting	_1	100.0 %
Total Votes	1393	
SUSAN MONTEE	DEM 466	33.45%
TOM SCHWEICH	REP 886	63.60%
CHARLES W. BAUM	LIB 41	2.94%
Write-in Votes	0	0.00%
U.S. REP DIST 7	ا الله التي التي التي التي التي التي التي التي	
U.S. REF DIST 7	Total	
Number of Precincts	1	
Precincts Reporting	1	100.0 %
Total Votes	1384	
SCOTT ECKERSLEY	DEM 393	28.40%
BILLY LONG	REP 914	66.04%
KEVIN CRAIG	LIB 75	5.42%
Write-in Votes	2	0.14%
en Sa	and the second s	المستوي ميريا
STATE SENATE 20	Total	
Number of Precincts	Total	
Precincts Reporting	i	100.0 %
Total Votes	1401	100.0 /0
TERRY TRAW	DEM 197	14.06%
JAY WASSON	REP 1204	85.94%
Write-in Votes	0 REF	0.00%
with the table of the second s		
STATE REP DIST 141		
	Total	
Number of Precincts	1	
Precincts Reporting	1	100.0 %
Total Votes	1380	
BOB RUBINO	DEM 305	22.10%
KEVIN ELMER	REP 1075	77.90%
TT *	0	0.000/

Ana ausey, dickie Johnstarle Essech Haran Monly

Date:11/03/10 Time:13:02:19 Page:2 of 4

## Summary For 21 UNION CHAPEL 1, All Counters, All Races

Registered Voters 2775 - Cards Cast 1419 51.14% Num. Report	rt Precinct 1 - Num. Repo	rting 1	100.00%
ASSOC. JUDGE CIRCUIT DIV 1			
Manufacture Chart 4		Total	
Number of Precincts		1	100.0 %
Precincts Reporting Total Votes		1 1236	100.0 %
LARRY LUNA	REP	1230	99.51%
Write-in Votes	KEP	1230	0.49%
WING-III A OCC2	<u>,</u>		0.457
ASSOC. CIRCUIT JUDGE DEIV 2			
and the contract of the contra		Total	
Number of Precincts		1	100 0 0
Precincts Reporting			100.0 %
Total Votes	DED	1241	00.848/
JOHN WATERS	REP	1239	99.84%
Write-in Votes		2	0.16%
			-
PRESIDING COMMISSIONER		Total	
Number of Precincts		10121	
Precincts Reporting			100.0 %
Total Votes		1253	100.0 /
LOU LAPAGLIA	REP	1249	99.68%
Write-in Votes	1431	4	0.32%
लीके वेद्यान्त्रीक्ष्यका क्रम्य के राज्यानिक जा अस्त्रीका जा मान्यकारीका जिल्ला कि विवेद प्रियं के अपने कार्यक	Figure 1918 - Landon London Face Francisco Companyolis (1918)		سر للأنسا
CIRCUIT CLERK	<del></del>		
		Total	
Number of Precincts		1	
Precincts Reporting		1	100.0 %
Precincts Reporting Total Votes		1 1 1259	
Precincts Reporting Total Votes BARBIE STILLINGS	REP	1 1 1259 1252	99.44%
Precincts Reporting Total Votes  BARBIE STILLINGS Write-in Votes		1 1 1259 1252 7	99.44% 0.56%
Precincts Reporting Total Votes  BARBIE STILLINGS Write-in Votes		1 1 1259 1252	99.44%
Precincts Reporting Total Votes  BARBIE STILLINGS Write-in Votes		1 1 1259 1252 7	99.44% 0.56%
Precincts Reporting Total Votes  BARBIE STILLINGS Write-in Votes		1 1 1259 1252 7	99.44% 0.56%
Precincts Reporting Total Votes  BARBIE STILLINGS Write-in Votes  COUNTY CLERK Number of Precincts		1 1259 1252 7 Total 1	99.44% 0.56%
Precincts Reporting Total Votes BARBIE STILLINGS Write-in Votes  COUNTY CLERK		1 1259 1252 7 Total 1	99.44% 0.56%
Precincts Reporting Total Votes  BARBIE STILLINGS Write-in Votes  COUNTY CLERK  Number of Precincts Precincts Reporting		1 1259 1252 7 Total 1	99.44% 0.56% 100.0 %
Precincts Reporting Total Votes  BARBIE STILLINGS Write-in Votes  COUNTY CLERK  Number of Precincts Precincts Reporting Total Votes		1 1 1259 1252 7 Total 1 1254 1251 3	100.0 % 99.76% 0.24%
Precincts Reporting Total Votes  BARBIE STILLINGS Write-in Votes  COUNTY CLERK  Number of Precincts Precincts Reporting Total Votes  KAY BROWN		1 1 1259 1252 7 Total 1 1254 1251 3	99.44% 0.56% 100.0 %
Precincts Reporting Total Votes  BARBIE STILLINGS Write-in Votes  COUNTY CLERK  Number of Precincts Precincts Reporting Total Votes  KAY BROWN Write-in Votes	REP	1 1 1259 1252 7 Total 1 1 1254 1251 3	99.44% 0.56% 100.0 % 99.76% 0.24%
Precincts Reporting Total Votes  BARBIE STILLINGS Write-in Votes  COUNTY CLERK  Number of Precincts Precincts Reporting Total Votes  KAY BROWN Write-in Votes  RECORDER OF DEEDS	REP	1 1 1259 1252 7 Total 1 1254 1251 3	99.44% 0.56% 100.0 % 99.76% 0.24%
Precincts Reporting Total Votes  BARBIE STILLINGS Write-in Votes  COUNTY CLERK  Number of Precincts Precincts Reporting Total Votes  KAY BROWN Write-in Votes  RECORDER OF DEEDS  Number of Precincts	REP	1 1259 1252 7 Total 1 1254 1251 3	99.44% 0.56% 100.0 % 99.76% 0.24%
Precincts Reporting Total Votes  BARBIE STILLINGS Write-in Votes  COUNTY CLERK  Number of Precincts Precincts Reporting Total Votes  KAY BROWN Write-in Votes  RECORDER OF DEEDS  Number of Precincts Precincts Reporting	REP	1 1 1259 1252 7 Total 1 1254 1251 3	99.44% 0.56% 100.0 % 99.76% 0.24%
Precincts Reporting Total Votes  BARBIE STILLINGS Write-in Votes  COUNTY CLERK  Number of Precincts Precincts Reporting Total Votes  KAY BROWN Write-in Votes  RECORDER OF DEEDS  Number of Precincts Precincts Reporting Total Votes	REP	1 1 1259 1252 7 Total 1 1254 1251 3 Total 1 1 1366	99.44% 0.56% 100.0 % 99.76% 0.24% 100.0 %
Precincts Reporting Total Votes  BARBIE STILLINGS Write-in Votes  COUNTY CLERK  Number of Precincts Precincts Reporting Total Votes  KAY BROWN Write-in Votes  RECORDER OF DEEDS  Number of Precincts Precincts Reporting Total Votes  CANDY VALDIVIA	REP	1 1 1259 1252 7 Total 1 1254 1251 3 Total 1 1 1366	99.44% 0.56% 100.0 % 99.76% 0.24% 100.0 %
Precincts Reporting Total Votes  BARBIE STILLINGS Write-in Votes  COUNTY CLERK  Number of Precincts Precincts Reporting Total Votes  KAY BROWN Write-in Votes  RECORDER OF DEEDS  Number of Precincts Precincts Reporting Total Votes	REP	1 1 1259 1252 7 Total 1 1254 1251 3 Total 1 1 1366	99.44% 0.56% 100.0 % 99.76% 0.24%

Date:11/03/10 Time:13:02:19 Page:3 of 4

## Summary For 21 UNION CHAPEL 1, All Counters, All Races

Registered Voters 2775 - Cards Cast 1419 51.14%	Num. Report Precinct 1 - Num. Reporting 1	100.00
PROSECUTING ATTORNEY		
Niver Land C. Decelerate	Total	
Number of Precincts	ļ.	100 0 n
Precincts Reporting	1	100.0 %
Total Votes	1247	00.600
AMY FITE	REP . 1242	99.60%
Write-in Votes	5. The second of	0.40%
COUNTY AUDITOR	The second of th	THE PERSONNEL .
	Total	
Number of Precincts	1	
Precincts Reporting	1	100.0 9
Total Votes	1236	
SUSAN G. YARNELL	REP 1234	99.849
Write-in Votes	2	0.169
	عاميم الجيد عليا المن المن المن المن المناسبة المناسبة المناسبة المناسبة المناسبة المناسبة المناسبة المناسبة المناسبة	رفيعو درالأراج
COLLECTOR OF REVENUE	Total	
Number of Precincts	10141	
Precincts Reporting	1	100.0
Total Votes	1270	
TED NICHOLS	REP 1269	99.929
Write-in Votes	1	0.089
	The state of the s	لسرسية معاليها توره
MO SUP JUDGE FISCHER		
4	Total	
Number of Precincts	1.	=
Precincts Reporting		100.0
Total Votes	1226	
YES	925	75.459
NO	301	24.559
ADDICALO HIDOE DADALEY	The wife of the contract of th	2,4-4-7-2
APPEALS JUDGE BARNEY	Total	
Number of Precincts	1	
Precincts Reporting	1	100.0
Total Votes	1212	
YES	899	74.179
NO	313	25.839
किन्द्र के क	\$\partial \tau \tau \tau \tau \tau \tau \tau \tau	L 1 1 1 1
APPEALS JUDGE BURRELL	Total	
Number of Precincts	10121	
Precincts Reporting	i	100.0 9
Total Votes	1225	
YES	952	77.719
NO	273	22.29%

Date:11/03/10 Time:13:02:19 Page:4 of 4

# Summary For 21 UNION CHAPEL 1, All Counters, All Races OFFICIAL RESULTS

Registered Voters 2775 - Cards Cast 1419	51.14%	Num. Report Pr	ecinct 1 - Num. Repo	orting 1	100.00%
AMENDMENT 1				T-4-1	
Number of Precincts				Total	
Precincts Reporting				1	100.0 %
Total Votes			<u>-</u>	1351	100.0 70
YES				1051	77.79%
NO				300	
NO NEW AND AND THE AND THE PARTY OF THE PART	and the tree and	on the contract of the contrac	and the second of the		22.2170
AMENDMENT 2					
				Total	
Number of Precincts				1	****
Precincts Reporting Total Votes				1 1373	100.0 %
YES		- · · · · · · · · · · · · · · · · · · ·		900	65.55%
NO				473	34.45%
NO	*	and the second s	List you have the same of the de		
AMENDMENT 3	<u> </u>				
AMENDMENT 3				Total	
Number of Precincts				10121	
Precincts Reporting				_	100.0 %
Total Votes				1401	100.0 70
YES		·····		1234	88.08%
NO				167	
2017 50 200 A su A 1 A	a.	man that is the same of the same of	The state of the s		الله الله الماري الله الله الماري
PROPOSITION A	<del></del>			<del></del>	
				Total	
Number of Precincts				I	
Precincts Reporting				1	100.0 %
Total Votes				1383	
YES				1082	78.24%
NO				301	21.76%
man part part and the second s	*		Medium to the School	e al succes	CARL LEGA
PROPOSITION B			·		
				Total	
Number of Precincts				1	
Precincts Reporting					100.0 %
Total Votes				1407	<del> </del>
YES				618	43.92%
120				789	56.08%

Election Summary Report CHRISTIAN CO MO

GENERAL ELECTION

Summary For 22 ROSEDALE 1A, All Counters, All Races OFFICIAL RESULTS

GENERAL ELECTION NOVEMBER 2, 2010

Registered Voters 2245 - Cards Cast 985 43.88%

Num. Report Precinct 1 - Num. Reporting 1 100.00%

Date:11/03/10

Time:13:02:26

Page:1 of 4

U.S. SENATOR	Total	
Number of Precincts	1	'
	1	100.0 %
Precincts Reporting	076	100.0 70
Total Votes	976	
ROBIN CARNAHAN	DEM 212	21.72%
ROY BLUNT	REP 693	71.00%
JONATHAN DINE	LIB 42	4.30%
JERRY BECK	CST 29	2.97%
Write-in Votes	0	0.00%

STATE AUDITOR		
	Tota	1
Number of Precincts		
Precincts Reporting	•	100.0 %
Total Votes	968	
SUSAN MONTEE	DEM 276	
TOM SCHWEICH	REP 649	
CHARLES W. BAUM	LIB 43	
Write-in Votes		0.00%

U.S. REP DIST 7		ĺ
	Total	l
Number of Precincts	1	
Precincts Reporting	1	100.0 %
Total Votes	972	
SCOTT ECKERSLEY	DEM 274	28.19%
BILLY LONG	REP 599	61.63%
KEVIN CRAIG	LIB 98	10.08%
Write-in Votes	1	0.10%

STATE SENATE 20		Total	
Number of Precincts		1	
Precincts Reporting		1	100.0 %
Total Votes		968	
TERRY TRAW	DEM	166	17.15%
JAY WASSON	REP	801	82.75%
Write-in Votes		1	0.10%

STATE REP DIST 141	Tota	ıl
Number of Precincts Precincts Reporting Total Votes		1 1 100.0 %
BOB RUBINO KEVIN ELMER Write-in Votes	DEM 21 REP 74	

Lisa Aussey, Vickie Johns Call Essil Heren Marky

Date:11/03/10 Time:13:02:26 Page:2 of 4

# Summary For 22 ROSEDALE 1A, All Counters, All Races OFFICIAL RESULTS

Registered Voters 2245 - Cards Cast 985 43.88%	Num. Report Precinct 1 - Num. Reporting 1	100.00%
ASSOC. JUDGE CIRCUIT DIV 1	Total	
Number of Precincts	10121	
Precincts Reporting	1	100.0 %
Total Votes	858	
LARRY LUNA	REP 849	
Write-in Votes	9	
THE COME CONTROL OF THE PARTY OF THE CONTROL OF THE	THE THE STATE OF T	
ASSOC. CIRCUIT JUDGE DEIV 2	Total	
Number of Precincts	1 0 1 1	
Precincts Reporting	1	100.0 %
Total Votes	856	
JOHN WATERS	REP 849	99.189
Write-in Votes	7	0.82%
	water with the control of the contro	- Marine St.
PRESIDING COMMISSIONER		
	Total	
Number of Precincts	1	1000
Precincts Reporting		100.0 %
Total Votes	855 REP 849	99.30%
LOU LAPAGLIA	6 KEP	
Write-in Votes	-	- 0,707 
CIRCUIT CLERK		
CIRCUIT CLERK	Total	
Number of Precincts	1	
Precincts Reporting	1	100.0 %
Total Votes	860	
BARBIE STILLINGS	REP 850	
Write-in Votes	10	1.169
	The state of the s	ಅನಿಷ್ಟೆ ಬರ್ಬು ಖೆಡ್
COUNTY CLERK	Total	
Number of Precincts	10441	
Precincts Reporting	i	100.0 %
Total Votes	860	
KAY BROWN	REP 855	
Write-in Votes	5	0.58%
	man man man and a second a second and a second a second and a second a	فالمتص أشافلا أأحمص
RECORDER OF DEEDS		
	Total	
Number of Precincts	1	1000
Precincts Reporting	1	100.0 9
Total Votes	950	04.500
CANDY VALDIVIA	DEM 233	
KELLY BLUNT-HALL	REP 716	75.37% 0.11%
Write-in Votes	<u> </u>	0.117

Date:11/03/10 Time:13:02:26 Page:3 of 4

## Summary For 22 ROSEDALE 1A, All Counters, All Races

Registered Voters 2245 - Cards Cast 985 43.88%	Num. Report Precinct 1 - Num. Reporting 1	100.00%
PROSECUTING ATTORNEY		
	Total	
Number of Precincts	I	100.0 %
Precincis Reporting		100.0 %
Total Votes	864 REP 856	99.07%
AMY FITE	8 KEF 830	0.93%
Write-in Votes	<u> </u>	0.5570
COUNTY AUDITOR	Total	
Number of Precincts	1	
Precincts Reporting	1	100.0 %
Total Votes	845	
SUSAN G. YARNELL	REP 838	99.17%
Write-in Votes	7	0.83%
a the way to the first the second of the sec	The second of th	- 12 m
COLLECTOR OF REVENUE		
	Total	
Number of Precincts	1	
Precincts Reporting	1	100.0 %
Total Votes	869_	
		99.19%
TED NICHOLS	REP 862	
Write-in Votes	7	0.81%
	7	0.81%
Write-in Votes	The second of th	0.81%
Write-in Votes  MO SUP JUDGE FISCHER	Total	0.81%
Write-in Votes  MO SUP JUDGE FISCHER  Number of Precincts	Total	0.81%
Write-in Votes  MO SUP JUDGE FISCHER  Number of Precincts Precincts Reporting	7	0.81%
Write-in Votes  MO SUP JUDGE FISCHER  Number of Precincts Precincts Reporting Total Votes	Total 1 1 834	0.81%
Write-in Votes  MO SUP JUDGE FISCHER  Number of Precincts Precincts Reporting Total Votes YES	Total 1 1 834 638	0.81% 100.0 % 76.50%
Write-in Votes  MO SUP JUDGE FISCHER  Number of Precincts Precincts Reporting Total Votes  YES NO	Total  1 1 834 638 196	0.81% 100.0 % 76.50% 23.50%
Write-in Votes  MO SUP JUDGE FISCHER  Number of Precincts Precincts Reporting Total Votes  YES NO	Total 1 1 834 638	0.81% 100.0 % 76.50% 23.50%
Write-in Votes  MO SUP JUDGE FISCHER  Number of Precincts Precincts Reporting Total Votes  YES NO	Total  1  834  638  196	0.81% 100.0 % 76.50% 23.50%
Write-in Votes  MO SUP JUDGE FISCHER  Number of Precincts Precincts Reporting Total Votes  YES NO  APPEALS JUDGE BARNEY	Total  1  834  638  196	0.81% 100.0 % 76.50% 23.50%
Write-in Votes  MO SUP JUDGE FISCHER  Number of Precincts Precincts Reporting Total Votes YES NO  APPEALS JUDGE BARNEY  Number of Precincts	Total  1  834  638  196	0.81% 100.0 % 76.50% 23.50%
Write-in Votes  MO SUP JUDGE FISCHER  Number of Precincts Precincts Reporting Total Votes YES NO  APPEALS JUDGE BARNEY  Number of Precincts Precincts Reporting	Total  1  834  638  196  Total  I 1	0.81% 100.0 % 76.50% 23.50%
Write-in Votes  MO SUP JUDGE FISCHER  Number of Precincts Precincts Reporting Total Votes YES NO  APPEALS JUDGE BARNEY  Number of Precincts Precincts Reporting Total Votes	Total  1  834  638  196  Total  I  I  I  I  I  I  I  I  I  I  I I I I	0.81% 100.0 % 76.50% 23.50%
Write-in Votes  MO SUP JUDGE FISCHER  Number of Precincts Precincts Reporting Total Votes YES NO  APPEALS JUDGE BARNEY  Number of Precincts Precincts Reporting Total Votes YES	Total  1 1 834 638 196  Total 1 1 831 614	0.81% 100.0 % 76.50% 23.50% 100.0 % 73.89%
Write-in Votes  MO SUP JUDGE FISCHER  Number of Precincts Precincts Reporting Total Votes YES NO  APPEALS JUDGE BARNEY  Number of Precincts Precincts Reporting Total Votes	Total  1  834  638  196  Total  1  1  1  1  1  1  1  1  1  1  1  1  1	0.81% 100.0 % 76.50% 23.50% 100.0 % 73.89%
Write-in Votes  MO SUP JUDGE FISCHER  Number of Precincts Precincts Reporting Total Votes  YES NO  APPEALS JUDGE BARNEY  Number of Precincts Precincts Reporting Total Votes  YES NO	Total  1 1 834 638 196  Total 1 1 831 614	0.81% 100.0 % 76.50% 23.50% 100.0 % 73.89% 26.11%
Write-in Votes  MO SUP JUDGE FISCHER  Number of Precincts Precincts Reporting Total Votes  YES NO  APPEALS JUDGE BARNEY  Number of Precincts Precincts Reporting Total Votes  YES NO	Total  1  834  638  196  Total  1  1  1  1  1  1  1  1  1  1  1  1  1	0.81% 100.0 % 76.50% 23.50% 100.0 % 73.89% 26.11%
Write-in Votes  MO SUP JUDGE FISCHER  Number of Precincts Precincts Reporting Total Votes  YES NO  APPEALS JUDGE BARNEY  Number of Precincts Precincts Reporting Total Votes  YES NO  APPEALS JUDGE BURRELL	Total  1  834  638  196  Total  1  1  1  1  1  1  1  1  1  1  1  1  1	0.81% 100.0 % 76.50% 23.50% 100.0 % 73.89% 26.11%
Write-in Votes  MO SUP JUDGE FISCHER  Number of Precincts Precincts Reporting Total Votes YES NO  APPEALS JUDGE BARNEY  Number of Precincts Precincts Reporting Total Votes YES NO  APPEALS JUDGE BURRELL  Number of Precincts	Total  1 1 834 638 196  Total  1 1 1 2 1 1 2 1 1 2 1 1 2 1 1 2 1 1 2 1 3 3 1 6 1 4 2 1 7 Total	0.81% 100.0 % 76.50% 23.50% 100.0 % 73.89% 26.11%
Write-in Votes  MO SUP JUDGE FISCHER  Number of Precincts Precincts Reporting Total Votes YES NO  APPEALS JUDGE BARNEY  Number of Precincts Precincts Reporting Total Votes YES NO  APPEALS JUDGE BURRELL  Number of Precincts Precincts Reporting Total Votes YES NO	Total  1 1 834 638 196  Total  1 1 2 Total 2 Total 2 Total 3 1 1 1 831 614 217	0.81% 100.0 % 76.50% 23.50% 100.0 % 73.89% 26.11%
Write-in Votes  MO SUP JUDGE FISCHER  Number of Precincts Precincts Reporting Total Votes YES NO  APPEALS JUDGE BARNEY  Number of Precincts Precincts Reporting Total Votes YES NO  APPEALS JUDGE BURRELL  Number of Precincts Precincts Reporting Total Votes YES NO	Total  1 1 834 638 196  Total  I I I I I I I I I I I I I I I I I I	0.81% 100.0 % 76.50% 23.50% 100.0 % 100.0 %
Write-in Votes  MO SUP JUDGE FISCHER  Number of Precincts Precincts Reporting Total Votes YES NO  APPEALS JUDGE BARNEY  Number of Precincts Precincts Reporting Total Votes YES NO  APPEALS JUDGE BURRELL  Number of Precincts Precincts Reporting Total Votes YES NO	Total  1 1 834 638 196  Total  1 1 2 Total  1 1 1 1 1 1 1 1 1 1 1 1 1 1 1 1 1 1	0.81% 100.0 % 76.50% 23.50% 100.0 % 73.89% 26.11%

# Election Summary Report CHRISTIAN CO MO

Date:11/03/10 Time:13:02:26 Page:4 of 4

#### GENERAL ELECTION

#### Summary For 22 ROSEDALE 1A, All Counters, All Races OFFICIAL RESULTS GENERAL ELECTION NOVEMBER 2, 2010

Registered Voters 2245 - Cards Cast 985 43.88	% Num. Report Precinct 1 - Num. Reporting 1	100.00%
AMENDMENT 1		
	Total	ı
Number of Precincts	1	
Precincts Reporting		100.0 %,
Total Votes	941	
YES	737	78.32%
NO	204	21.68%
V. A979B	and the second of the second o	C (35 <u>6</u> )-21
AMENDMENT 2	Total	ļ
Number of Precincts	1	
Precincts Reporting	1	100.0 %
Total Votes	948	
YES	653	68.88%
NO	295	31.12%
and the second s	A A A A A A A A A A A A A A A A A A A	
AMENDMENT 3	Total	
Number of Precincts	1	100.0 %
Precincts Reporting	966	100.0 70
Total Votes	864	89.44%
YES	102	10.56%
NO	102 	
PROPOSITION A		
PROPOSITION A	Total	
Number of Precincts	1	
Precincts Reporting	1	100.0 %
Total Votes	949	
YES	729	76.82%
NO	220	23.18%
· · · · · · · · · · · · · · · · · · ·	The contract of the contract o	- LAMPE -
PROPOSITION B		
	Total	,
Number of Precincts	1	
Precincts Reporting		100.0 %
Total Votes	972	
YES	472	48.56%
NO	500	51.44%
	and the second of the second o	ت الساء المعالمات

< ~ ~

Date:11/03/10 Time:13:02:33 Page:1 of 4

## Summary For 23 GARDEN GROVE, All Counters, All Races

OFFICIAL RESULTS GENERAL ELECTION NOVEMBER 2, 2010

	NO VENIBER 2	, 2010			
Registered Voters 1942 - Cards Cast 947	48.76%	Num. Report Precinct	1 - Num. Re	porting 1	100.00%
U.S. SENATOR				Total	
Number of Precincts				I	
Precincts Reporting					100.0 %
Total Votes				939	
ROBIN CARNAHAN	-	···	DEM	195	20.77%
ROY BLUNT			REP	681	72.52%
JONATHAN DINE			LIB	44	4.69%
JERRY BECK			CST	17	1.819
Write-in Votes				2	0.219
<del></del> -	CONTROL OF THE CONTRO	The state of the s	. Magh <u>⊸</u> AM	يجامريو	. 18 3.E /Ar
STATE AUDITOR				Total	
Number of Precincts		•		1	
Precincts Reporting				1	100.0 %
Total Votes				930	
SUSAN MONTEE			DEM	273	29.35%
TOM SCHWEICH			REP	625	67.20%
CHARLES W. BAUM			LIB	32	3.449
Write-in Votes				0	0.009
Consideration and the contract of the contract	August 1985 - August 1980 -	Car. 100 annual de la companya del companya del companya de la com	الميو الله المائلة الله	with the same	ء ۾ ا
U.S. REP DIST 7				Total	
Number of Precincts				1	
Precincts Reporting				1	100.0 9
Total Votes				936	
SCOTT ECKERSLEY	-		DEM	279	29.819
BILLY LONG			REP	590	63.03%
KEVIN CRAIG			LIB	67	7.169
Write-in Votes				0	0.00%
TO THE TENED THE PERSON SERVICE AND THE PARTY OF THE PERSON OF THE PERSO	or sure procedules	Linear Control Control	1,15 Y 1,821,496	Beron A 178	Mary Comment
STATE SENATE 20				Total	
Number of Precincts				1	
Precincts Reporting					100.0 %
Total Votes				927	
TERRY TRAW			DEM	156	16.839
JAY WASSON			REP	771	83.179
Write-in Votes				0	0.00%
िया क्रम की विकास करने हैं। है है है है	- 17 A 1 <u>20</u> 1424	gen (1997) and 1995	" "Pane" # 7 7 7 7 7 7 7 7 7 7 7 7 7 7 7 7 7 7	## 1 1 M T	Mary of the
STATE REP DIST 141				Total	
Number of Precincts				1	
				1	100.0 9
				-	
Precincts Reporting				920	
Precincts Reporting Total Votes			DEM	_	22.07%
Precincts Reporting			DEM REP	920	22.07% 77.93% 0.00%

Lisa Pusseef, Vickie Johns Earle Essel Haren Mooky

Date:11/03/10 Time:13:02:33 Page:2 of 4

## Summary For 23 GARDEN GROVE, All Counters, All Races

Registered Voters 1942 - Cards Cast 947	48.76%	Num. Report Precinct	1 - Num.	Reporting 1	100.00%
ASSOC. JUDGE CIRCUIT DIV 1				m . 1	
Number of Precincts				Total 1	
Precincts Reporting				1	100.0 %
Total Votes				815	
LARRY LUNA			REP	810	99.39%
Write-in Votes				5	0.61%
LENGTH TO THE PROPERTY OF THE SAMPROOF BUT TO BE TO	· 第二十二十二十二十二十二十二十二十二十二十二十二十二十二十二十二十二十二十二十	THE THE PROPERTY OF THE PROPER	1.45.7	THE WALL STATE OF	mir And
ASSOC. CIRCUIT JUDGE DEIV 2	<del></del> -		-	Total	
Number of Precincts				10141	
Precincts Reporting				i	100.0 %
Total Votes				816	100.0 70
JOHN WATERS		····	REP	812	99.51%
Write-in Votes			X CLLX	4	0.49%
200 3 3 1 1 1 1 2 1 1 1 1 1 1 1 1 1 1 1 1 1	4. V. C	1 W 1 1 1 1 1 1 1 1 1 1 1 1 1 1 1 1 1 1	ALJ: 1	18.05 30.05	
PRESIDING COMMISSIONER					
Number of Precincts				Total	
Precincts Reporting				Ī	100.0 %
Total Votes				805	100.0 70
LOU LAPAGLIA			REP	801	99.50%
Write-in Votes			1031	4	0.50%
No.	Note that the second second	1) 1 14		w The section	
CIRCUIT CLERK					
				Total	
Number of Precincts				1	100 0 01
Precincts Reporting				l nia	100.0 %
Total Votes		···· -	DED	817	07.4007
BARBIE STILLINGS			REP	796	97.43%
Write-in Votes	No. of the Control of			21	2.57%
COUNTY CLERK			<u> </u>		
				Total	
Number of Precincts				1	100 0 07
Precincts Reporting				1	100.0 %
Total Votes			מכומ	819	99.27%
KAY BROWN			REP	813 6	0.73%
Write-in Votes	Sect. 1 July 1830; 3 14, 1800; 300.	Contract of the first of the	3 a abo 5 3	_	
RECORDER OF DEEDS					
RECORDER OF DEEDS				Total	
Number of Precincts				1	
Precincts Reporting					100.0 %
Total Votes				898	
CANDY VALDIVIA			DEM	212	23.61%
KELLY BLUNT-HALL Write-in Votes			REP	685 1	76.28% 0.11%

Date:11/03/10 Time:13:02:33 Page:3 of 4

## Summary For 23 GARDEN GROVE, All Counters, All Races

Registered Voters 1942 - Cards Cast 947 48.76%	Num. Report Precinct 1 - Num. Reporting 1	100.009
PROSECUTING ATTORNEY	Total	
Number of Precincts	10131	
Precincts Reporting	<del>-</del>	100.0 %
Total Votes	823	
AMY FITE	REP 816	99.15%
Write-in Votes	7	0.85%
The Control of the Co	がた。 とは最後 ・	1.239
COUNTY AUDITOR	Total	
Number of Precincts	1	
Precincts Reporting	1	100.0 %
Total Votes	807_	
SUSAN G. YARNELL	REP 802	99.38%
Write-in Votes	5	0.62%
R SELECTION CONTRACTOR	The state of the manufacture with the state of the state	98.98 LD 414, 1
COLLECTOR OF REVENUE		
	Total	
Number of Precincts	1	1000
Precincts Reporting		100.0 9
Total Votes	831	00.160
TED NICHOLS	REP 824	99.16% 0.84%
Write-in Votes	7	U,647
MO SUP JUDGE FISCHER		
MY 301 JUDGE FISCHER	Total	
Number of Precincts	. 1	
Precincts Reporting	ĺ	100.0 %
Total Votes	797	
YES	606	76.04%
NO	191	23.96%
The said to the sa	The company of the second seco	್ಲ ಸಿಕ್ಕೆಗಳಲ್ಲಿ
APPEALS JUDGE BARNEY		
	Total	
Number of Precincts	1	
Precincts Reporting		100.0 %
Total Votes	793_	
YES	597	
NO	196	24.72%
The second of th	\$ 0.5 \$ - 2.5 \$ C.2 P\$s	न्त्र देखेळके हरा <i>न</i>
APPEALS JUDGE BURRELL	Total	
Number of Precincts	1	
A TWALLUTE VA A FWWALKE	į.	100.0 %
Precincts Reporting	<b>1</b>	
Precincts Reporting Total Votes	805	
Precincts Reporting Total Votes YES		78.63%

Date:11/03/10 Time:13:02:33 Page:4 of 4

### Summary For 23 GARDEN GROVE, All Counters, All Races OFFICIAL RESULTS GENERAL ELECTION

NOVEMBER 2, 2010

Number of Precincts   Total   Precincts Reporting   1   100.0 %	Registered Voters 1942 - 0	Cards Cast 947	48.76%	Num. Report Precinct 1 - Num. Repo	rting 1	100.00%
Number of Precincts Reporting Precincts Reporting Total Votes         1 100.0 % 700.0	AMENDMENT 1					
Precincts Reporting Total Votes         1 10.0 %           YES         702         77.83%           NO         20         22.17%           AMENDMENT 2         Total Votes         1           Number of Precincts Peporting Total Votes         1         10.0 %           YES         607         61.27%           NO         311         33.88%           AMENDMENT 3         1         10.0 %           Number of Precincts Peporting Total Votes         1         10.0 %           YES         821         88.66%           NO         105         1.34%           YES         821         88.66%           NO         105         1.34%           PROPOSITION A         Total Votes         1           NO         105         1.34%           PROPOSITION B         1         1.00 %           YES         14         78.63%           NO         19         1.37%           YES         14         78.63%           NO         19         1.37%           YES         14         78.63%           NO         19         1.37%           Precincts Reporting You See You See You See You See You					Total	!
Total Votes         902           YES         702         77.83%           NO         200         22.17%           AMENDMENT 2         Total Precincts Reporting         Total Votes         1         100.0 %           Mumber of Precincts         918           YES         607         66.12%           NO         311         33.88%           AMENDMENT 3         Total         1           Number of Precincts         1         1           Precincts Reporting         1         100.0 %           Total Votes         926         926           YES         821         88.66%           NO         105         11.34%           PROPOSITION A         Total         70.00           Number of Precincts         1         100.0 %           Total Votes         908         908           YES         714         78.63%           NO         194         21.37%           PROPOSITION B         70.00         70.00           Number of Precincts         1         1           Number of Precincts         1         1           Precincts Reporting         1         1					_	
YES         702         77.83%           NO         200         22.17%           AMENDMENT 2         Total         Total Votes         1           Number of Precincts         1         100.0 %         607         66.12%           NO         311         33.88%           AMENDMENT 3         Total         Total         Number of Precincts Reporting         1         100.0 %         70.0 %						100.0 %
NO         200         22.17%           AMENDMENT 2         Total         Total           Number of Precincts         1         100.0 %           Total Votes         918         918           YES         607         66.12%           NO         311         33.88%           AMENDMENT 3         Total         1           Number of Precincts         1         100.0 %           Precincts Reporting         1         100.0 %           Total Votes         926         926           PROPOSITION A         Total         11.34%           PROPOSITION A         Total         1           Precincts Reporting         1         100.0 %           Total Votes         908         908           YES         914         78.63%           NO         194         21.37%           PROPOSITION B         Total         1           Number of Precincts         1         1           Number of Precincts Reporting         1         10.0.0 %           Total Votes         935         1           YES         392         41.93%	Total Votes					
AMENDMENT 2  Number of Precincts Precincts Reporting Total Votes  YES NO  AMENDMENT 3  AMENDMENT 3  AMENDMENT 3  Number of Precincts Precincts Reporting Total Number of Precincts Precincts Reporting Total Votes  YES NO  1 1 100.0 % Total Number of Precincts PROPOSITION A  Number of Precincts Precincts Reporting Total Votes  PROPOSITION A  Number of Precincts Precincts Reporting Total Votes  PROPOSITION B  Total Number of Precincts Total Precincts Reporting Total Votes  YES Total Votes  PROPOSITION B  Number of Precincts Total Precincts Reporting Total Votes  PROPOSITION B  Number of Precincts Total Precincts Reporting Total Votes  PROPOSITION B  Number of Precincts Precincts Reporting Total Number of Precincts PROPOSITION B  Number of Precincts Precincts Reporting Total Votes  32 41.93%	YES				702	77.83%
AMENDMENT 2           Number of Precincts         Total plough of Precincts           Precinct Reporting         1 plough of Precincts           YES NO         311 33.88%           AMENDMENT 3         Total Precincts           Number of Precincts         1 precincts Reporting         1 precincts           YES NO         321 88.66%         88.66%           NO         105 11.34%         88.66%           NO         105 11.34%         100.0 %           PROPOSITION A         Total Precincts Reporting         1 precincts Reporting         1 precincts Reporting         1 precincts Reporting         1 precincts Reporting Precincts         1 precincts Reporting Precincts Precincts Precincts Precincts Precincts Reporting         1 precincts Reporting Precincts Precincts Precincts Reporting         1 precincts Reporting Precincts Precincts Precincts Reporting Precincts Precincts Reporting Precincts Reporting Precincts Precincts Reporting Precincts Precincts Reporting Precincts Precincts Precincts Precincts Precincts Precincts Reporting Precincts Precincts Precincts Precincts Precincts Reporting Precincts Precinct P					200	
Number of Precincts         Total Precincts Reporting Precincts Reporting Total Votes         1 1 100.0 %           YES NO         607 66.12% of 66.12% of 66.12% of 67.12% of 67.12	The Anglia Control of the Control of	A CLAST TO STORY OF			`	المها الرياف بعقوب
Number of Precincts         1         100.0 %           Precincts Reporting         1         100.0 %           TOTAL Votes         918           YES         607 66.12%           NO         311 33.88%           AMENDMENT 3         Total           Number of Precincts         1           Precincts Reporting         1         100.0 %           Total Votes         926           YES         821 88.66%           NO         105 11.34%           PROPOSITION A         Total           Precincts Reporting         1         100.0 %           Total Votes         908           YES         714 78.63%           NO         194 21.37%           PROPOSITION B         Total           PROPOSITION B         Total           PROPOSITION E         Total           Precincts Reporting         1         100.0 %           Number of Precincts         1         1           Precincts Reporting         1         100.0 %           Total Votes         935         1           YES         392 41.93%         392 41.93%	AMENDMENT 2					
Precincts Reporting Total Votes         1 100.0 %           YES         607 66.12%           NO         311 33.88%           AMENDMENT 3         Total           Number of Precincts         1 100.0 %           Precincts Reporting         1 100.0 %           Total Votes         926           YES         821 88.66%           NO         105 11.34%           PROPOSITION A         Total           Number of Precincts         1 100.0 %           Precincts Reporting         1 100.0 %           Total Votes         908           YES         714 78.63%           NO         194 21.37%           PROPOSITION B         Total           PROPOSITION B         Total           PROPOSITION B         Total           Precincts Reporting         Total           Number of Precincts         1 100.0 %           Precincts Reporting         1 100.0 %           Total Votes         935           YES         392 41.93%					Total	
Total Votes         918           YES         607         66.12%           NO         311         33.88%           AMENDMENT 3         Total         Number of Precincts         1         1         100.0 %           Number of Precincts Reporting         1         100.0 %         90.0 %         10.0 %         10.0 %         10.0 %         11.34%         10.0 %	Number of Precincts				_	
YES       607       66.12%         NO       311       33.88%         AMENDMENT 3       Total         Number of Precincts       1       100.0 %         Precincts Reporting       1       100.0 %         Total Votes       821       88.66%         NO       105       11.34%         PROPOSITION A       Total       1         Number of Precincts       1       1         Precincts Reporting       1       100.0 %         Total Votes       908       908         YES       714       78.63%         NO       194       21.37%         PROPOSITION B       Total       Number of Precincts       1         Precincts Reporting       1       100.0 %         Total Votes       935       935         YES       392       41.93%	Precincts Reporting					100.0 %
NO       31. 33.88%         AMENDMENT 3       Total         Number of Precincts       1 100.0 %         Precincts Reporting       1 100.0 %         Total         Number of Precincts       1       Precincts Reporting       1 100.0 %       70.0 %	Total Votes				918	
AMENDMENT 3  Number of Precincts Precincts Reporting Total Votes  YES NO Total Votes  PROPOSITION A  Total Number of Precincts Precincts Reporting Total Votes  PROPOSITION A  Total Number of Precincts Precincts Reporting Total Votes  YES NO Total Votes  PROPOSITION B  PROPOSITION B  Number of Precincts I Precincts Reporting I 100.0 % Total Votes  PROPOSITION B  Total Number of Precincts I Precincts Reporting Total Number of Precincts I Precincts Reporting I 100.0 % Total Votes I I 100.0 % Total Votes	YES				607	66.12%
Number of Precincts   Total     Number of Precincts Reporting   1 100.0 %     Total Votes   926     YES   821 88.66%     NO   105 11.34%     PROPOSITION A   Total     Number of Precincts   1     Precincts Reporting   1 100.0 %     Total Votes   908     YES   914 78.63%     NO   194 21.37%     PROPOSITION B   Total     Number of Precincts   1     Precincts Reporting   1 100.0 %     Total Votes   908     PROPOSITION B   Total     Number of Precincts   1     Precincts Reporting   1 100.0 %     Total Votes   908     PROPOSITION B   1     Number of Precincts   1     Precincts Reporting   1     Total Votes   935     YES   932 41.93%     YES   935     YES	NO				311	33.88%
Number of Precincts         Total Precincts Reporting         1 1 100.0 %           Total Votes         926           YES         821 88.66%           NO         105 11.34%           PROPOSITION A         Total           Number of Precincts         1 Precincts Reporting         1 100.0 %           Total Votes         908           YES         714 78.63%           NO         194 21.37%           PROPOSITION B         Total           Number of Precincts         1 Total           Precincts Reporting         1 100.0 %           Total Votes         935           YES         935 41.93%	ALL ALL THE ALL MA	u. S <u>_ab</u> to∂tes	The Royal Comm	ه . ۶ پيدايد اخالا کا د د اد د د د د د د د د د د د د د د	×	ිධානක් මී යි නැවැදි .
Number of Precincts         1         100.0 %           Precincts Reporting         1         100.0 %           Total Votes         926           YES         821         88.66%           NO         105         11.34%           PROPOSITION A           Total         1         100.0 %           Precincts Reporting         1         100.0 %           Total Votes         908         908           YES         714         78.63%           NO         194         21.37%           PROPOSITION B         Total         Total           Precincts Reporting         1         100.0 %           Precincts Reporting         1         100.0 %           Total Votes         935         935           YES         392         41.93%	AMENDMENT 3				T-4-1	
Precincts Reporting Total Votes         1 100.0 % 926           YES NO         821 88.66% 10 11.34%           PROPOSITION A         Total Number of Precincts         1 100.0 % 100.0 % 100	77 1 CD 1 .					
Total Votes         926           YES         821         88.66%           NO         105         11.34%           PROPOSITION A         Total         Total         Number of Precincts         1         100.0 %           Precincts Reporting         1         100.0 %           Total Votes         908         908           PROPOSITION B         Total         Number of Precincts         1         100.0 %           Precincts Reporting         1         100.0 %         <					_	100 0 0/
YES       821       88.66%         NO       105       11.34%         PROPOSITION A         Total         Number of Precincts       1       100.0 %         Total Votes       908       908         YES       714       78.63%         NO       194       21.37%         PROPOSITION B       Total       Number of Precincts       1         Precincts Reporting       1       100.0 %         Total Votes       935       935         YES       392       41.93%						100.0 %
NO       105       11.34%         PROPOSITION A       Total         Number of Precincts       1         Precincts Reporting       1 100.0 %         Total Votes       908         YES       714       78.63%         NO       194       21.37%         PROPOSITION B       Total         Number of Precincts       1         Precincts Reporting       1 100.0 %         Total Votes       935         YES       392       41.93%						00.000
PROPOSITION A  Total  Number of Precincts  Precincts Reporting  Total Votes  YES  NO  PROPOSITION B  Total  Number of Precincts  Precincts Reporting  Total  Number of Precincts  I  Precincts Reporting  Total  Number of Precincts  Precincts Reporting  Total Votes  YES  392 41.93%						
PROPOSITION A  Total Number of Precincts Precincts Reporting Total Votes  YES NO  PROPOSITION B  Total Number of Precincts Precincts Reporting Total Number of Precincts Precincts Reporting Total Number of Precincts Precincts Reporting Total Votes  YES  YES  392 41.93%		. 466. 2		1		
Number of Precincts   1		AND TO LAND THE POST OF THE PO	recus the equation was	was a facility of the organization of the first of the second of the sec	, <del></del>	
Number of Precincts       1         Precincts Reporting       1       100.0 %         Total Votes       908         YES       714 78.63%         NO       194 21.37%         PROPOSITION B         Number of Precincts       1         Precincts Reporting       1 100.0 %         Total Votes       935         YES       392 41.93%	PROPOSITION A				Total	İ
Precincts Reporting Total Votes       1 100.0 %         YES       714 78.63%         NO       194 21.37%         PROPOSITION B         Total         Number of Precincts       1         Precincts Reporting       1 100.0 %         Total Votes       935         YES       392 41.93%	Number of Precincts				1	
Total Votes         908           YES         714 78.63%           NO         194 21.37%           PROPOSITION B           Total           Number of Precincts         1           Precincts Reporting         1 100.0 %           Total Votes         935           YES         392 41.93%					1	100.0 %
YES       714 78.63%         NO       194 21.37%         PROPOSITION B       Total         Number of Precincts       1         Precincts Reporting       1 100.0 %         Total Votes       935         YES       392 41.93%						
NO       194       21.37%         PROPOSITION B       Total         Number of Precincts       1       1         Precincts Reporting       1       100.0 %         Total Votes       935         YES       392       41.93%						78.63%
PROPOSITION B  Total  Number of Precincts  Precincts Reporting  Total Votes  YES  Total Votes  392 41.93%						
Number of Precincts         Total           Number of Precincts         1           Precincts Reporting         1         100.0 %           Total Votes         935           YES         392         41.93%		7		THE STATE OF THE S		
Number of Precincts         Total           Number of Precincts         1           Precincts Reporting         1         100.0 %           Total Votes         935           YES         392         41.93%	PROPOSITION B					
Precincts Reporting       1 100.0 %         Total Votes       935         YES       392 41.93%					Total	
Precincts Reporting       1 100.0 %         Total Votes       935         YES       392 41.93%	Number of Precincts				1	
Total Votes         935           YES         392         41.93%					1	100.0 %
YES 392 41.93%						
· · · · · · · · · · · · · · · · · · ·						41.93%
					-	58.07%

Date: 11/03/10 Time:13:02:40 Page:1 of 4

#### Summary For 24 NORTHVIEW #1, All Counters, All Races OFFICIAL RESULTS

GENERAL ELECTION NOVEMBER 2, 2010

Num. Report Precinct 1 - Num. Reporting 1

100.00%

		ſ
		Total
		1
		1 100.0 % 🕫
		<u>1061 + 65 = 1126</u>
	DEM	226 21.30%
•	REP	761 71.72%
	LIB	49 4.62%
	CST	21 1.98%
		4 0.38%
	•	REP LIB

STATE AUDITOR		Total	ļ.
Number of Precincts		10141	l në
		1	100 0 0/ 5
Precincts Reporting			100.0 %
Total Votes		1049	<u>+ 64 = <sup>1</sup>1113</u>
SUSAN MONTEE + 30 = 334	DEM	304	28.98%
TOM SCHWEICH + 33 = 741	REP	708	67.49%
CHARLES W. BAUM + 1 = 37	LIB	36	3.43% 🖟
Write-in Votes	The second secon	1	0.10%

U.S. REP DIST 7		Total	
Number of Precincts		1	<u>k</u> t
Precincts Reporting		1	100.0 %
Total Votes		1053	+65 = 1118
SCOTT ECKERSLEY + 22 = 332	DEM	310	29.44%
BILLY LONG $+ 36 = 700$	REP	664	63.06%
KEVIN CRAIG $+ .7 = 85$	LIB	78	7.41%
Write-in Votes		1	0.09%

STATE SENATE 20			Total
Number of Precincts			1 1 100.0 %
Precincts Reporting Total Votes			1049 + 66 = 1115
TERRY TRAW $+ 14 = 178$		DEM	164 15.63%
JAY WASSON + 52 = 933		REP	881 83.98%
Write-in Votes	•		4 0.38%

STATE REP DIST 141		Tot	al S
Number of Precincts		101	1 1 100.0 %
Precincts Reporting Total Votes	wrong ballot given	104	
BOB RUBINO	•	DEM 2	
KEVIN ELMER		REP 83	22 79.04%
Write-in Votes			2 0.19%

Son ausel Vickie Johns Each Essent faren Mosky



•

### **Election Summary Report** CHRISTIAN CO MO

GENERAL ELECTION

Date:11/03/10

Time:13:02:40


Page:2 of 4

Summary For 24 NORTHVIEW #1, All Counters, All Races OFFICIAL RESULTS GENERAL ELECTION

NOVEMBER 2, 2010

Num. Report Precinct 1 - Num. Reporting 1 42.19% Registered Voters 2524 - Cards Cast 1065 ASSOC, JUDGE CIRCUIT DIV 1 Total Number of Precincts 1 100.0 % Precincts Reporting 950 + 55 = 1005Total Votes LARRY LUNA + 55 = 995REP 940 98.95% 1.05% 10 Write-in Votes The second section of the second seco ASSOC, CIRCUIT JUDGE DEIV 2 Total Number of Precincts 1 100.0 % Precincts Reporting 948 + 54 = 1002**Total Votes** 938 98.95% JOHN WATERS + 54 = 992REP 10 Write-in Votes 1.05% ALL THE PERSON AND A SECRETARY AND ASSESSMENT OF THE PERSON ASSESSMENT OF THE PERSON AND ASSESSMENT OF THE PERSON AND ASSESSMENT OF THE PERSON AND ASSESSMENT OF THE PERSON ASSESS PRESIDING COMMISSIONER Total Number of Precincts 1 100.0 % Precincts Reporting 966 + 58 = 1024Total Votes REP 952 98.55% LOU LAPAGLIA + 58 = 10101.45% Write-in Votes La Lie Lie Marchalle Mar. J. or . - Hill Wall . But Lie Land توف که که کمک متر بديدا فالسامة بسيرة العا CIRCUIT CLERK Total 1 Number of Precincts 1 100.0 %差 **Precincts Reporting** 958 + 58 = 1016Total Votes + 58 = 1001REP 943 98.43% **BARBIE STILLINGS** 1.57% Write-in Votes The thing of the state of the s COUNTY CLERK Total Number of Precincts 1 1 100.0 % **Precincts Reporting** 955 + 60 = 1015 **Total Votes** REP 99.16% KAY BROWN + 60 = 1007 0.84% 8 Write-in Votes COL ME MELL MARIEN 2 100 100 2 RECORDER OF DEEDS Total Number of Precincts 1 100.0 % Precincts Reporting 1033 + 63 = 1096Total Votes CANDY VALDIVIA + 17 = 25122.65% **DEM** 234 793 KELLY BLUNT-HALL + 46 = 839REP 76.77% 6 0.58%

Write-in Votes



# Election Summary Report CHRISTIAN CO MO

#### Time:13:02:40 Page:3 of 4

Date:11/03/10

GENERAL ELECTION

Summary For 24 NORTHVIEW #1, All Counters, All Races
OFFICIAL RESULTS
GENERAL ELECTION
NOVEMBER 2, 2010

Registered Voters 2524 - Cards Cast 1065 42.19%	Num. Report Precinct 1 - Num. Reporting 1	100.00%	
PROSECUTING ATTORNEY		1:	ì
	Tota		
Number of Precincts			
Precincts Reporting		100.0 %	
Total Votes		$\frac{1}{1} + \frac{59}{1} = \frac{1}{1}$	
AMY FITE + 59 = 1008	REP 949	98.85% [] 1.15% [	Š
Write-in Votes	<del>-</del> -		
	and the second s	<del></del>	<u>.</u>
COUNTY AUDITOR	Tota	, k	<b>}</b>
l and an analysis	100	17	<b>*</b>
Number of Precincts	·	[ 100.0 % [	7
Precincts Reporting		3 + 58 = 1	1011
Total Votes		99.06%	
SUSAN G. YARNELL + 58 = 1002 Write-in Votes	<del></del>	0.94%	
Wille-III Voics	and the second s	SE a let .	
			T-
COLLECTOR OF REVENUE	Tota	1 12	č.
Number of Precincts		Ī	
Precincts Reporting		1 100.0 %	
Total Votes		5 + 58 =	1023
$\frac{\text{Total Votes}}{\text{TED NICHOLS} + 58 = 1013}$		5 98.96%	
Write-in Votes	11	0 1.04%	Ì
A TANKAR TO SEE THE STANK OF THE SECOND TO SEE AND THE	المنافية التلافيف المعطلان في والمعالمة الماكان المتعادلات الماكان المتعادلات المعالم المعادلات		,F
MO SUP JUDGE FISCHER		7	<b>-</b> .
MO BOI JODGE I BOILEK	Tota	1 🐇	e'i
Number of Precincts		I [	7
Precincts Reporting		I 100.0 %	
Total Votes	92	6 + 55 = 9	981
YES + 33 = 766	73.		11
NO + 22 = 215	19		£.
The Court of the C	The will be with a British to the second to be to the first the second to the second t	SORT SALARIES BENEFIL	•
APPEALS JUDGE BARNEY		F	<i>F</i> ,
	Tota	d [	t" t
Number of Precincts		1	ř
Precincts Reporting		1 100.0 %	
Total Votes	91	2 + 54 =	₹966
YES + 31 = 732		1 76.86%	ar Light
NO + 23 = 234	21		ı ı
CONTROL OF THE CONTRO	The second secon	F 187 - 188	ξ.
APPEALS JUDGE BURRELL	<del></del>	[3	) <sub>j</sub>
	Tota	d !	2
Number of Precincts		1	ţ
Precincts Reporting		1 100.0 %	
Total Votes	92	4 + 53 = 9	977
			Y'
YES + 35 = 772	73	7 79.76%	
YES + 35 = 772 NO + 18 = 205	73 18		i e

Date:11/03/10 Time:13:02:40 Page:4 of 4

## Summary For 24 NORTHVIEW #1, All Counters, All Races OFFICIAL RESULTS

GENERAL ELECTION NOVEMBER 2, 2010

Registered Voters 2524 - Cards Cast 1065 42.19%	Num. Report Precinct 1 - Num. Reporting 1	100.00%
AMENDMENT 1	m . 1	5. 53.
Number of Precincts	Total 1	Ì.,
Precincts Reporting	<del>_</del>	100.0 %
Total Votes		+60 = 107
$\frac{\text{YES} + 47 = 828}{\text{YES} + 47 = 828}$		76.79%
NO + 13 = 249		23.21%
The state of the s		
AMENDMENT 2		. 44
	Total	į.
Number of Precincts	1	14
Precincts Reporting		100.0 %
Total Votes	1034	+60 = 109
YES + 46 = 739	693	67.02%
NO + 14 = 355	341	32.98%
CARLES AND	AND THE CONTRACT OF THE PARTY O	ALIENDO TEL
AMENDMENT 3		<b>}</b> ,
	Total	ţ"
Number of Precincts	1	;  -
Precincts Reporting		100.0 %
Total Votes		+ 61 = 110
YES + 55 = 979		88.25%
NO + 6 = 129	123	11.75% t
Committee of the Device of the Section of the Section of Section 1	The second secon	الدائمة والأراثة والمشتهات
PROPOSITION A		ſ
	Total	
Number of Precincts	. 1	100 0 0/ 5
Precincts Reporting		100.0 %
Total Votes		77.88%
YES + 47 = 846	227	<b>\$</b> .
NO + 16 = 243	THE ROLL WAS A STATE OF THE STA	
PROPOSITION B	. Total	
Number of Precincts	. 10tal	È
Precincts Reporting	<del>_</del> _	100.0 %
Total Votes		+63 = 1109
$\frac{\text{YES} + 24 = 521}{\text{YES} + 24 = 521}$		47.51%
NO + 39 = 588		52.49%
	The state of the s	

The first on the first water the first of the

Date:11/03/10 Time:13:02:47 Page:1 of 4

### Summary For 26 SPARTA, All Counters, All Races

OFFICIAL RESULTS GENERAL ELECTION NOVEMBER 2, 2010

	<u> </u>	
Registered Voters 1771 - Cards Cast 817 46.13%	Num. Report Precinct 1 - Num. Reporting 1	100.00
U.S. SENATOR	Total	
Number of Precincts	10121	
Precincts Reporting	$\overline{1}$	100.0 %
Total Votes	808	10010 ,
ROBIN CARNAHAN	DEM 191	23.649
ROY BLUNT	REP 538	66.58%
JONATHAN DINE	LIB 55	6.819
JERRY BECK	CST 24	2.979
Write-in Votes	0	0.009
STATE AUDITOR	*4	git Ta
STATE ADDITOR	Total	
Number of Precincts	,	
Precincts Reporting	1	100.0
Total Votes	798	
SUSAN MONTEE	. DEM 279	34.969
TOM SCHWEICH	REP 479	60.039
CHARLES W. BAUM	LIB 37	4.649
Write-in Votes	3	0.389
**	the state of the s	_ , .
U.S. REP DIST 7		<del></del>
	Total	
Number of Precincts	I	
Precincts Reporting	1	100.0 9
Total Votes	807	
SCOTT ECKERSLEY	DEM 242	29.99%
BILLY LONG	REP 490	60.72%
KEVIN CRAIG	LIB 74	9.17%
Write-in Votes	1	0.12%
STATE SENATE 20	And the selection of th	e igenstal i m
STATE SENATE 20	Total	
Number of Precincts	1	
Precincts Reporting	Ì	100.0 %
Total Votes	790	
TERRY TRAW	DEM 165	20.89%
JAY WASSON	REP 625	79.11%
Write-in Votes	0	0.00%
THE PERSON NAMED OF THE PE	the first of the property with	
STATE REP DIST 142		
Number of Precincts	Total 1	
Precincts Reporting		100.0 %
		100.0 %
Total Votes	783	05 440
RAYMOND (RAY) WETER	REP 669	85.44%
BRADLEY W. STUBBS	LIB 113	14.43%

Apa Pussey, Vickie Johns Calla Esselle Haren Marky

Write-in Votes

Date:11/03/10 Time:13:02:47 Page:2 of 4

# Summary For 26 SPARTA, All Counters, All Races OFFICIAL RESULTS

GENERAL ELECTION NOVEMBER 2, 2010

Registered Voters 1771 - Cards Cast 817	46.13%	Num. Report Precinct	1 - Num. Rep	orting 1	100.00%
ASSOC. JUDGE CIRCUIT DIV 1					
Number of Precincts				Total	
				1	
Precincts Reporting Total Votes				1	100.0 %
LARRY LUNA	<del>-</del>		777	689	
Write-in Votes			REP	685	
Wilcom Voics		and all the		4	0.58%
ASSOC. CIRCUIT JUDGE DEIV 2					and the plane officer
Number of Precincts				Total	
Precincts Reporting				I	100.0 %
Total Votes				712	100.0 70
JOHN WATERS	·		REP	707	99.30%
Write-in Votes			KEF	707	0.70%
1 2 1 1 1 M		Maria de de la	1 K 12 1 1 1 1 1	,	0.7070
PRESIDING COMMISSIONER					
				Total	ļ
Number of Precincts				1	
Precincts Reporting				1	100.0 %
Total Votes				665	
LOU LAPAGLIA			REP	647	97.29%
Write-in Votes				18	2.71%
the till the time the second to the secon		de the second of	AND SOUTH THE SECOND	1. 战争3	jerje i Arabi
CIRCUIT CLERK			· <del></del> ·	Total	
Number of Precincts				1	
Precincts Reporting				ī	100.0 %
Total Votes				690	
BARBIE STILLINGS			REP	685	99.28%
Write-in Votes				5	0.72%
A CONTRACTOR OF THE CONTRACTOR	N	•	بالمناجد فالمالة		4 3 C. W. L. C. C. C.
COUNTY CLERK		···			
				Total	ļ
Number of Precincts					
Precincts Reporting				1	
				_	100.0 %
Total Votes				_	100.0 %
Total Votes  KAY BROWN			REP	1 685	99.27%
Total Votes				685 680 5	99.27% 0.73%
Total Votes  KAY BROWN  Write-in Votes				685 680	99.27% 0.73%
Total Votes  KAY BROWN				1 685 680 5	99.27% 0.73%
Total Votes  KAY BROWN Write-in Votes  RECORDER OF DEEDS				1 685 680 5 Total	99.27% 0.73%
Total Votes  KAY BROWN Write-in Votes  RECORDER OF DEEDS  Number of Precincts				1 685 680 5 Total	99.27% 0.73%
Total Votes  KAY BROWN Write-in Votes  RECORDER OF DEEDS  Number of Precincts Precincts Reporting				1 685 680 5 Total 1	99.27% 0.73%
Total Votes  KAY BROWN Write-in Votes  RECORDER OF DEEDS  Number of Precincts Precincts Reporting Total Votes			· · · · · · · · · · · · · · · · · · ·	1 685 680 5 Total 1 1 785	99.27%
Total Votes  KAY BROWN Write-in Votes  RECORDER OF DEEDS  Number of Precincts Precincts Reporting Total Votes  CANDY VALDIVIA			DEM	1 685 680 5 Total 1	99.27% 0.73% 100.0 %
Total Votes  KAY BROWN Write-in Votes  RECORDER OF DEEDS  Number of Precincts Precincts Reporting Total Votes			· · · · · · · · · · · · · · · · · · ·	1 685 680 5 Total 1 1 785	0.73%

Date:11/03/10 Time:13:02:47 Page:3 of 4

### Summary For 26 SPARTA, All Counters, All Races OFFICIAL RESULTS GENERAL ELECTION

NOVEMBER 2, 2010

Registered Voters 1771 - Cards Cast 817 46.13%	Num. Report Precinct 1 - Num. Reporting 1	100.009
PROSECUTING ATTORNEY		
Number of Precincts	Total 1	
Precincts Reporting	i	100.0 %
Total Votes	690	100.0 /
AMY FITE	REP 685	99.28%
Write-in Votes	5	
		0.72%
COUNTY AUDITOR		
COUNT ADDITOR	T-4-1	
Number of Precincts	Total	
Precincts Reporting	. 1	100 0 0
Total Votes	1	100.0 %
SUSAN G. YARNELL	683	00.270/
Write-in Votes	REP 678	99.27%
	5	0.73%
COLLECTOR OF REVENUE		34 - 11.
	Total	
Number of Precincts	I	
Precincts Reporting	1	100.0 %
Total Votes	704	
TED NICHOLS	REP 698	99.15%
Write-in Votes	6	0.85%
1 1277 - 1242 11 11 1 1 1 1 1 1 1 1 1 1 1 1 1 1	المناك المراكب المناكسة المناكب	
MO SUP JUDGE FISCHER		
Number of Precincts	Total 1	
Precincts Reporting	-	100 0 0/
Total Votes		100.0 %
YES	734	72 570/
NO	540	73.57%
	194	26.43%
APPEALS JUDGE BARNEY		
	Total	
Number of Precincts	1	
Precincts Reporting	1	100.0 %
Total Votes	729	
YES	519	71.19%
NO	210	28.81%
*	T ye Me	
APPEALS JUDGE BURRELL		
37 t CD t .	Total	
Number of Precincts	1	
Precincts Reporting		100.0 %
Total Votes	731	
YES	549	75.10%
NO	182	24.90%
;	س الله الله الله الله الله الله الله الل	نور ميدون. در وکارن

Date:11/03/10 Time:13:02:47 Page:4 of 4

## Summary For 26 SPARTA, All Counters, All Races

Registered Voters 1771 - Cards Cast 817 46.13%	Num. Report Precinct 1 - Num. Reporting 1	100.00%
AMENDMENT 1		
ar i on i i	Total	
Number of Precincts	I,	100 0 0/
Precincts Reporting	788	100.0 %
Total Votes		76 0704
YES	601	76.27%
NO	187	23.73%
AMENDMENT 2		
	Total	
Number of Precincts	1	
Precincts Reporting	1	100.0 %
Total Votes	788	
YES	509	64.59%
NO	279	35.41%
	A Section 1997	nak Mir al
AMENDMENT 3	Tabl	
37 1 GB 1 1	Total	
Number of Precincts	1	100.0 %
Precincts Reporting	1 808	100.0 %
Total Votes YES	728	90.10%
NO	80	9.90%
RO	Jt × × × ±	7,70,70
PROPOSITION A	Total	
Number of Precincts	1	
Precincts Reporting		100.0 %
Total Votes	803	
YES	658	81.94%
NO	145	18.06%
a seem like to the state of the seems of the little to the seems to be a seem when the	المواقد المسار المطال والمساد المعادات المساد المسا	" Saladin " France"
PROPOSITION B ·	Total	
Number of Precincts		
Precincts Reporting	1	100.0 %
Total Votes	813	100.0 70
	257	31.61%
YES	556	68.39%
NO		00.2770

Date:11/03/10 Time:13:02:54 Page:1 of 4

### Summary For 27 UNION CHAPEL 2, All Counters, All Races

OFFICIAL RESULTS GENERAL ELECTION NOVEMBER 2, 2010

Registered Voters 3110 - Cards Cast 1574 50.61%	Num. Report Precinct 1 - Num. Reporting 1	100.00%
U.S. SENATOR		
Number of Precincts	Total	
Precincts Reporting	1	100.0 %
Total Votes	1568	100.0 /
ROBIN CARNAHAN	DEM 358	22.83%
ROY BLUNT	REP 1125	71.75%
JONATHAN DINE	LIB 50	3.19%
JERRY BECK	CST 31	1.98%
Write-in Votes	4	0.26%
STATE AUDITOR	And the effective the fact of the first of t	17. 396.44.美元
STATE AUDITOR	Total	
Number of Precincts	I	
Precincts Reporting	1	100.0 %
Total Votes	1549	
SUSAN MONTEE	DEM 493	31.83%
TOM SCHWEICH	REP 1020	65.85%
CHARLES W. BAUM	LIB 36	2.32%
Write-in Votes	0	0.00%
	estation of the same and the same of the s	الاستناف المتكلفات
U.S. REP DIST 7	Total	
Number of Precincts	1	
Precincts Reporting	1	100.0 %
Total Votes	1555	
SCOTT ECKERSLEY	DEM 421	27.07%
BILLY LONG	REP 1007	64.76%
KEVIN CRAIG	LIB 115	7.40%
Write-in Votes	12 The second of the second of	0.77%
STATE SENATE 20	The state of the s	
	Total	
Number of Precincts	1	
Precincts Reporting		100.0 %
Total Votes	1551	
TERRY TRAW	DEM 252	16.25%
JAY WASSON	REP 1296	83.56%
Write-in Votes		0.19%
STATE REP DIST 141	1 1/2	
STATE REL DIST 141	Total	
Number of Precincts	1	
Precincts Reporting	1	100.0 %
Total Votes	1532	
BOB RUBINO .	DEM 372	24.28%
TOTAL TALL BOX & STORY		75.72%
KEVIN ELMER	REP 1160	13.1270

An annel, Vickie Johns Calla Esseil Haron Mostly

Date:11/03/10 Time:13:02:54 Page:2 of 4

# Summary For 27 UNION CHAPEL 2, All Counters, All Races OFFICIAL RESULTS

GENERAL ELECTION NOVEMBER 2, 2010

Registered Voters 3110 - Cards Cast 1574	50.61%	Num. Report Precinct 1 - Num. Reporting	1 100.00%
ASSOC. JUDGE CIRCUIT DIV 1		<del></del>	
	*	Tota	ıI
Number of Precincts			I
Precincts Reporting			1 100.0 %
Total Votes		133	2
LARRY LUNA		REP 132	3 99.32%
Write-in Votes			9 0.68%
····	· .	The state of the s	man Carl Carry F
ASSOC. CIRCUIT JUDGE DEIV 2		Tota	.1
Number of Precincts		100	1
Precincts Reporting			I 100.0 %
Total Votes		134	
JOHN WATERS		REP 133	
Write-in Votes			0.59%
who were the tip that were to the time to	,		97 4 <b>534 53 4</b> 1
PRESIDING COMMISSIONER			
		Tota	1
Number of Precincts			i I
Precincts Reporting			I 100.0 %
Total Votes		134	
LOU LAPAGLIA		REP 133	
Write-in Votes			0.67%
			الاستان الد
CIRCUIT CLERK		T. (	•
Number of Precincts		Tota	
Precincts Reporting			l l 100.0 %
Total Votes		135	
BARBIE STILLINGS		REP 134	
Write-in Votes		194	
* 14	112 13		/ U./470
COUNTY CLERK			i
Number of Precincts		Tota	
Precincts Reporting			100.0 %
Total Votes		1350	
KAY BROWN		REP 135	
Write-in Votes		133.	
THE PROPERTY OF THE PROPERTY O	er.		
RECORDER OF DEEDS			
		Tota	Į į
Number of Precincts			
Precincts Reporting		1	
Total Votes	· <del></del>		
CANDY VALDIVIA		DEM 384	
KELLY BLUNT-HALL		REP 1137	
Write-in Votes		2	0.13%

Date:11/03/10 Time:13:02:55 Page:3 of 4

## Summary For 27 UNION CHAPEL 2, All Counters, All Races

Registered Voters 3110 - Cards Cast 1574	50.61%	Nur	n. Report Precinct	1 - Num. Rep	oorting 1	100.00%
PROSECUTING ATTORNEY					Tr-+-1	
Number of Precincts					Total	
Precincts Reporting					I 1	100.0 %
Total Votes					1346	100.0 %
AMY FITE		· · · · · · · · · · · · · · · · · · ·		REP	1334	99.11%
Write-in Votes				KLI	1334	0.89%
र प्रकारक क्षिप्रदेश करते हैं। एक प्रकार	. Tek 0 %(A)			Sage Francisco	المقتد حمل المثان	
COUNTY AUDITOR					Total	
Number of Precincts			ز		Total	
Precincts Reporting					-	100.0 %
Total Votes					1333	100.0 /
SUSAN G. YARNELL				REP	1328	99.62%
Write-in Votes				101	5	0.38%
The Committee Committee of the Committee	م مؤرد کا شمر 	° '¥ y∗	خلاني		** * **	A 375°
COLLECTOR OF REVENUE					Total	
Number of Precincts					10121	
Precincts Reporting					-	100.0 %
Total Votes					1360	100.0
TED NICHOLS		=		REP	1355	99.63%
Write-in Votes					5	0.37%
The state of the s	~*	-1 1	# ##	T.	(	*1.5
MO SUP JUDGE FISCHER					Total	
Number of Precincts					I Olai	
Precincts Reporting					_	100.0 %
Total Votes					1321	100.0 /
YES	· .				965	73.05%
NO					356	
				÷ 1	بين است	. * `
APPEALS JUDGE BARNEY					Total	
Number of Precincts					10121	
Precincts Reporting					1	100.0 %
Total Votes					1309	100.0 70
YES			<del>-</del>		951	72.65%
NO					358	27.35%
ADDEAL & HINCE DYIDDEL I					).e. "" ;	,;*** • • • • • • • • • • • • • • • • • •
APPEALS JUDGE BURRELL					Total	
Number of Precincts					1	
Precincts Reporting					ī	100.0 %
Total Votes					1329	
YES					1012	76.15%
ИО					317	23.85%

Date:11/03/10 Time:13:02:55 Page:4 of 4

## Summary For 27 UNION CHAPEL 2, All Counters, All Races

Registered Voters 3110 - Cards Cast 157	4 50.61%	Num. Report Precinct 1 - Num. Reporting 1	100.00%
AMENDMENT 1			
		Total	
Number of Precincts		1	
Precincts Reporting			100.0 %
Total Votes		1484	
YES		1129	
NO	er i kara sanan nyang arang aran	355	23.92%
AMENDMENT 2		The state of the s	
		Total	
Number of Precincts		1	
Precincts Reporting		1	100.0 %
Total Votes		1519	
YES			64.65%
NO		537	35.35%
The first state of the section of th	The second secon		- Lames and
AMENDMENT 3		m . 1	
No. 1 CD of the		Total	
Number of Precincts		1	100.0 %
Precincts Reporting Total Votes		1543	100.0 %
YES	<del></del>	1345	89.11%
		168	10.89%
NO	المراجعة المستخدمة المخاصة المائية المائية المائية المستحددة المستحددة المائية المائية المائية المائية المائية	100 মেন্ডার সালে ক্রিক্তা র মহার সংগ্রেম সালে ব্রাক্তির জিলা	
PROPOSITION A			
		Total	
Number of Precincts		1	
Precincts Reporting			100.0 %
Total Votes		1531	
YES		1189	77.66%
NO		342	22.34%
April 19 and 19 and 19 and	Water Jane Wood	The state of the s	* <u></u>
PROPOSITION B		Total	
Number of Precincts		1	
Precincts Reporting		1	100.0 %
Total Votes		1564	
YES		608	38.87%

Date:11/03/10 Time:13:03:03 Page:1 of 4

0.00%

## Summary For 28 ROSEDALE 2, All Counters, All Races

OFFICIAL RESULTS GENERAL ELECTION NOVEMBER 2, 2010

	1101		-, 2010	<u> </u>		
Registered Voters 1822 - Cards Cast 1016	55.76%		Num. Repor	t Precinct 1 - Num	. Reporting 1	100.00
U.S. SENATOR			<del></del>			
Number of Precincts					Total	
Precincts Reporting					1	10000
Total Votes					_	
ROBIN CARNAHAN				DEM	1005	
ROY BLUNT				REP	245	
JONATHAN DINE				LIB	712	
JERRY BECK				CST	27	
Write-in Votes				CSI	20	1.999 0.109
TO SECRETE SECTION OF THE SECTION OF	·		-	* 2" (4k)	<u>, , , , , , , , , , , , , , , , , , , </u>	0.107
STATE AUDITOR			-		<del></del>	
Number of Precincts					Total 1	
Precincts Reporting					1	100.0 9
Total Votes					1000	100.0 7
SUSAN MONTEE			-	DEM	298	29.809
TOM SCHWEICH				REP	296 674	
CHARLES W. BAUM				LIB	28	2.80%
Write-in Votes				LID	0	0.009
11 W 42		₹ <sup>-10</sup>	• • • • • • • • • • • • • • • • • • • •	el eg	or gara c	
U.S. REP DIST 7	, , <u>-</u>			<del></del>		<del></del> -
					Total	
Number of Precincts					1	
Precincts Reporting					1	100.0 %
Total Votes			<u> </u>		1003	
SCOTT ECKERSLEY				DEM	295	29.419
BILLY LONG				REP	651	64.91%
KEVIN CRAIG				LIB	56	5.58%
Write-in Votes			<del></del>	*	1	0.10%
STATE SENATE 20			<del>-</del>			n f
Number of Precincts					Total	
					1	
Precincts Reporting Total Votes						100.0 %
TERRY TRAW	<del>-</del>	<del></del> -		-	1000	
				DEM	169	16.90%
JAY WASSON Write-in Votes				REP	831	83.10%
Wille-iii Votes	· ,	<del> </del>	<del>_</del> .	1 A 20	0	0.00%
STATE REP DIST 141	_					
Number of Precincts					Total	
Precincts Reporting					1	• • • • • • •
Total Votes						100.0 %
BOB RUBINO					989	
				DEM	230	23.26%
KEVIN ELMER				REP	759	76.74%

Agra Princel, Vickie Johns Carla Esseit Agreen Mosty

Write-in Votes

Date:11/03/10 Time:13:03:03 Page:2 of 4

## Summary For 28 ROSEDALE 2, All Counters, All Races

<u> </u>		<u></u>		
Registered Voters 1822 - Cards Cast 1016	55.76%	Num. Report Precinct 1 - Num. I	Reporting 1	100.00%
ASSOC. JUDGE CIRCUIT DIV 1		-	<del></del>	
			Total	
Number of Precincts			1	
Precincts Reporting			1	100.0 %
Total Votes			873	
LARRY LUNA		REP	870	
Write-in Votes	No. and the control of the state of	20 W. W. W. W. W.	3	0.34%
ASSOC. CIRCUIT JUDGE DEIV 2		Notice To the control of the control		- Participate 40
ASSOC. CIRCUIT JUDGE DELV 2			T-4-1	
Number of Precincts			Total	
Precincts Reporting			1	100.0 %
Total Votes			873	100.0 /0
JOHN WATERS		REP	869	99.54%
Write-in Votes		TES	4	0.46%
`a .	<b>4,</b> 4,		ا سيک جد	
PRESIDING COMMISSIONER				<del></del>
			Total	
Number of Precincts			1	
Precincts Reporting			ī	100.0 %
Total Votes			880	
LOU LAPAGLIA		REP	876	99.55%
Write-in Votes			4	0.45%
OID OF HE OF EDIT	Coup. An Arthur & M.	and the second second	Mary Mary	Apost 11 sm
CIRCUIT CLERK			m . 1	
Number of Precincts			Total	•
Precincts Reporting			1	100 0 0/
Total Votes			1 877	100.0 %
BARBIE STILLINGS		REP	872	99.43%
Write-in Votes		KLI	5	0.57%
The strategical secretarity and strategic and the second s	a Markey & B. W.	Mr. US	<del>, , , , , , , , , , , , , , , , , , , </del>	1361 \$12 pt 14
COUNTY CLERK	· · · · · ·			
			· · ·	l
			Total	
Number of Precincts			Total	
Precincts Reporting			1 1	100.0 %
Precincts Reporting Total Votes			1 1 876	
Precincts Reporting Total Votes KAY BROWN		REP	1 1 876 875	99.89%
Precincts Reporting Total Votes KAY BROWN Write-in Votes			1 1 876 875 1	99.89% 0.11%
Precincts Reporting Total Votes KAY BROWN Write-in Votes	: As		1 1 876 875	99.89%
Precincts Reporting Total Votes KAY BROWN Write-in Votes	: A		1 876 875 1	99.89% 0.11%
Precincts Reporting Total Votes KAY BROWN Write-in Votes  RECORDER OF DEEDS	: A		1 876 875 1 Total	99.89% 0.11%
Precincts Reporting Total Votes  KAY BROWN Write-in Votes  RECORDER OF DEEDS  Number of Precincts	: As		1 876 875 1 Total	99.89%
Precincts Reporting Total Votes  KAY BROWN Write-in Votes  RECORDER OF DEEDS  Number of Precincts Precincts Reporting	: As		1 876 875 1 Total 1 1	99.89% 0.11%
Precincts Reporting Total Votes  KAY BROWN Write-in Votes  RECORDER OF DEEDS  Number of Precincts Precincts Reporting Total Votes			1 876 875 1 Total 1 1 974	99.89% 0.11%
Precincts Reporting Total Votes  KAY BROWN Write-in Votes  RECORDER OF DEEDS  Number of Precincts Precincts Reporting Total Votes  CANDY VALDIVIA	: As	DEM	1 876 875 1 Total 1 1 974 252	99.89% 0.11% 100.0 %
Precincts Reporting Total Votes  KAY BROWN Write-in Votes  RECORDER OF DEEDS  Number of Precincts Precincts Reporting Total Votes	: As 2		1 876 875 1 Total 1 1 974	99.89% 0.11%

Date:11/03/10 Time:13:03:03 Page:3 of 4

### Summary For 28 ROSEDALE 2, All Counters, All Races

	110 4	LIVIDLIK 2,	2010			
Registered Voters 1822 - Cards Cast 1016	55.76%	1	Num. Report Pred	cinct 1 - Num. I	Reporting 1	100.00%
PROSECUTING ATTORNEY			, <del></del>			
Number of Precincts					Total	
Precincts Reporting					1	100.0 %
Total Votes					868	100.0 70
AMY FITE		<u> </u>		REP	865	99.65%
Write-in Votes				101	3	0.35%
The matter than the second of	if the last	The Sound Halland Street of	7) R # #	n er nær er ge	of the property of	
COUNTY AUDITOR			···		T-4-1	
Number of Precincts					Total	
Precincts Reporting					-	100.0 %
Total Votes					864	100.0 70
SUSAN G. YARNELL				REP	861	99.65%
Write-in Votes					3	0.35%
a starts and the second	1902 F	* 2 Land State 1 tar Land	. Service in New York	The Late Control	m markin.	at the state
COLLECTOR OF REVENUE		- <del></del>				
37 1 0m 1 .					Total	
Number of Precincts					1	
Precincts Reporting						100.0 %
Total Votes					884	
TED NICHOLS Write-in Votes				REP	881	99.66%
Wille-III Votes		— — — — — — — — — — — — — — — — — — —		Lat. 9, 8ml	3 2 January 27	0.34%
MO SUP JUDGE FISCHER						
					Total	
Number of Precincts					1	
Precincts Reporting						100.0 %
Total Votes				· · · · · · · · · · · · · · · · · · ·	832	
YES					596	71.63%
NO	or Billion to the	make it was	* 1 m * 10 m 127 * 7 * 1	and the state of the contract of	236	28.37%
APPEALS JUDGE BARNEY			76.	- 10 magazina	* V. 1206 1211-12	
					Total	
Number of Precincts					1	
Precincts Reporting						100.0 %
Total Votes					824	
YES					582	70.63%
NO			<del></del>	· .	242	29.37%
· were compared to the state of the state o	, A	ميه يدمستد	3 () sept	•	P. a.	واه د الاستمر
ADDLIY O WID OF DIRDERY						
APPEALS JUDGE BURRELL					Total	
Number of Precincts					Total 1	
Number of Precincts Precincts Reporting					1 1	100.0 %
Number of Precincts Precincts Reporting Total Votes					1 1 834	
Number of Precincts Precincts Reporting					1 1	100.0 % 74.10% 25.90%

Date:11/03/10 Time:13:03:03 Page:4 of 4

## Summary For 28 ROSEDALE 2, All Counters, All Races

Registered Voters 1822 - Cards Cast 1016 55.76%	Num. Report Precinct 1 - Num. Reporting 1	100.00%
AMENDMENT 1		1
	Total	
Number of Precincts	1	
Precincts Reporting		100.0 %
Total Votes	958	·
YES	724	75.57%
NO The Control of the	234	24.43%
	and the second of the second o	مد وده کاری به در این به ا
AMENDMENT 2		
North and Short	Total	1
Number of Precincts	1	
Precincts Reporting Total Votes	1	100.0 %
YES	→ 969	
NO	630	65.02%
The state of the s	339	34.98%
	The control of the co	eroning weeken
AMENDMENT 3		
)	Total	1
Number of Precincts	Ţ	
Precincts Reporting		100.0 %
Total Votes YES	998	00.1007
NO	900	90.18%
NO N	98	9.82%
PROPOSITION A		
Normalian af Dua sila sta	Total	
Number of Precincts Precincts Reporting	I	1000 00
Total Votes		100.0 %
YES	987	70.4004
NO	774	78.42%
LANGE OF A SALES OF THE SALES O	213	21.58%
	and the Company production	
PROPOSITION B	m . t	
Number of Precincts	Total	• · Ja
Precincts Reporting	1	; 100.0 % :
Total Votes	1 1004	100.0 %:
YES	381	37.95%
NO	623	62.05%
1 INI 3		

Date:11/03/10 Time:13:03:09 Page:1 of 4

## Summary For 29 NORTHVIEW 2, All Counters, All Races OFFICIAL RESULTS

GENERAL ELECTION NOVEMBER 2, 2010

Registered Voters 1819 - Cards Cast 895 49.20	% Num. Report Precinct 1 - Num. Reporting 1	100.00%
U.S. SENATOR	m . 1	
Number of Precincts	Total I	
Precincts Reporting	<del>-</del>	100.0 %
Total Votes	892	10010 /
ROBIN CARNAHAN	DEM 244	27.35%
ROY BLUNT	REP 601	67.38%
JONATHAN DINE	LIB 27	3.03%
JERRY BECK	CST 19	2.13%
Write-in Votes	1	0.11%
PTATE ALDINOD	THE RESIDENCE OF THE PARTY OF THE CONTROL OF THE PARTY OF	the same of market
STATE AUDITOR	Total	
Number of Precincts	1	
Precincts Reporting	1	100.0 %
Total Votes	878	
SUSAN MONTEE	DEM 302	34.40%
TOM SCHWEICH	REP 544	61.96%
CHARLES W. BAUM	LIB 31	3.53%
Write-in Votes	1	0.11%
	The work of the second of the	الشده الاشتيلاة
U.S. REP DIST 7	T-4-1	
Number of Precincts	Total 1	
Precincts Reporting	1	100.0 %
Total Votes	883	100.0 %
SCOTT ECKERSLEY	DEM 287	32.50%
BILLY LONG	REP 532	60.25%
KEVIN CRAIG	LIB 62	7.02%
Write-in Votes	2	0.23%
പ്രത്യക്കുന്നു. വഴിച്ചി കുന്ന ക്രാവം കാന് വരുക	STATE OF THE STATE	4 4
STATE SENATE 20	Total	
Number of Precincts	1	
Precincts Reporting	1	100.0 %
Total Votes	878	
TERRY TRAW	DEM 171	19.48%
JAY WASSON	REP 705	80.30%
Write-in Votes	2	0.23%
Figure 1 to the control of the contr		gua i fight agus 1
STATE REP DIST 141	Total	
Number of Precincts	1	
	i	100.0 %
Precincts Reporting	-	
Precincts Reporting Total Votes	860	
Total Votes	860 DEM 237	27,56%
	B60           DEM         237           REP         623	27.56% 72.44%

And Aussel, Vickie Johnsteade Essich Haren Morly

Date:11/03/10 Time:13:03:09 Page:2 of 4

## Summary For 29 NORTHVIEW 2, All Counters, All Races OFFICIAL RESULTS

GENERAL ELECTION NOVEMBER 2, 2010

Registered Voters 1819 - Cards Cast 895 49.20%	Num. Report Precinct 1 - Num. Reporting 1	100.009
ASSOC. JUDGE CIRCUIT DIV 1	Tr. 4.1	
Number of Precincts	Total 1	
Precincts Reporting	$\hat{\mathbf{i}}$	100.0 %
Total Votes	742	100.0 /
LARRY LUNA	REP 734	98.92%
Write-in Votes	8	1.08%
The state of the s	Control Contro	
ASSOC. CIRCUIT JUDGE DEIV 2		
	Total	
Number of Precincts	1	
Precincts Reporting	Ī	100.0 %
Total Votes	751	
JOHN WATERS	REP 749	99.73%
Write-in Votes	2	0.27%
	The second of th	
PRESIDING COMMISSIONER		
Number of Precincts	Total 1	
Precincts Reporting	î	100.0 %
Total Votes	758	100.0
LOU LAPAGLIA	REP 747	98.55%
Write-in Votes	11	1.45%
The second of th		1. <del>1</del> 57
CIRCUIT CLERK		
	Total	
Number of Precincts	1	
Precincts Reporting		100.0 %
Total Votes	742	
BARBIE STILLINGS	REP 736	99.19%
Write-in Votes	6	0.81%
COUNTY CLERK	and the second s	فوايت هو
COUNTICLERA	Total	
Number of Precincts	1	
Precincts Reporting	1	100.0 %
Total Votes	759	
KAY BROWN	REP 756	99.60%
Write-in Votes	3	0.40%
the first terminal to the first terminal to the second of the second of the second of the second of the second	the state of the s	. वास्त्रशास्त्रभागाः
RECORDER OF DEEDS		
N	Total	
Number of Precincts	1	100 5 5
Precincts Reporting		100.0 %
Total Votes	856	
CANDY VALDIVIA	DEM 258	30.14%
KELLY BLUNT-HALL	REP 596	69.63%
Write-in Votes	2	0.23%

Date:11/03/10 Time:13:03:09 Page:3 of 4

## Summary For 29 NORTHVIEW 2, All Counters, All Races OFFICIAL RESULTS

GENERAL ELECTION NOVEMBER 2, 2010

Registered Voters 1819 - Cards Cast 895	49.20%	Num. Report Precinct 1 - Num. Reporting 1	100.00%
PROSECUTING ATTORNEY	•	Total I	
		Total	
Number of Precincts		i.	100.0 %
Precincts Reporting .	•	745	100.0 70
Total Votes			99.19%
AMY FITE		REP 739	0.81%
Write-in Votes	Walter March St. Co., Sec. 1997	<u> </u>	0.0170
COUNTY AUDITOR		· · · · · · · · · · · · · · · · · · ·	<u>-</u> .
		Total	
Number of Precincts		1	
Precincts Reporting		1	100.0 %
Total Votes		741	
SUSAN G. YARNELL		REP 737	99.46%
Write-in Votes		4	0.54%
	*	the state of the s	144 A4 8
COLLECTOR OF REVENUE		Total	
Number of Precincts		10141	
Precincts Reporting		ī	100.0 %
Total Votes		764	10010 /
TED NICHOLS		REP 760	99.48%
Write-in Votes		4	0.52%
was and the was the was to the one of	an i i san mad katangan ar um	STORE A ST HOLE STORE DESCRIPTION OF THE RESERVENCE	الماللات المالية
MO SUP JUDGE FISCHER	. <del></del>		
		Total	
Number of Precincts		1	
Precincts Reporting			100.0 %
Total Votes		<u>754</u>	
YES	•	586	
NO		168	
	6		Takat
APPEALS JUDGE BARNEY			
		Total	
Number of Precincts		1	
Precincts Reporting			100.0 %
Total Votes			
YES		568	75.94%
NO		180	24.06%
	£,	The state of the s	د ه <i>د</i> به
APPEALS JUDGE BURRELL		Total	
Number of Precincts		1	
Precincts Reporting		1	100.0 %
Total Votes		760	
YES	<u></u>	602	79.21%
NO		158	
110			

Date:11/03/10 Time:13:03:09 Page:4 of 4

# Summary For 29 NORTHVIEW 2, All Counters, All Races OFFICIAL RESULTS

GENERAL ELECTION NOVEMBER 2, 2010

Registered Voters 1819 - Cards Cast 895 49.20%	Num. Report Precinct 1 - Num. Reporting 1 100.	00%
AMENDMENT 1		
	Total	
Number of Precincts	1	
Precincts Reporting	1 100.0	) %
Total Votes	851	
YES	650 76.3	8%
NO	201 23.6	2%
	STORY OF THE STORY	
AMENDMENT 2	Total	
Number of Precincts	1	
Precincts Reporting	1 100.0	0%
Total Votes	861	, /0
YES	575 66.7	190/
NO	286 33.2	
	200 33.2	270
AMENDMENT 3		
4	Total	
Number of Precincts	1	
Precincts Reporting	1 100.0	0%
Total Votes	876	,,,
YES	784 89.5	<u>.0%</u>
NO	92 10.5	
SE PROBLEM SENSON THE RESPONSE SET OF SERVICE SET OF SERVICES SERV	a line was the to the line with the line	
PROPOSITION A		
	Total	
Number of Precincts	1	
Precincts Reporting	1 100.0	%
Total Votes	867	
YES	672 77.5	1%
NO	195 22.4	
Representation of the second o	\$ July SE NOT BASED FULL AND SUPERIOR FULLERS	
PROPOSITION B		
	Total	
Number of Precincts	I	
Precincts Reporting	1 100.0	%
Total Votes	889	
YES	387 43.5	3%
NO	502 56.4	
• · · ·		

Date:11/03/10 Time:13:03:17 Page:1 of 4

## Summary For 30 ROSEDALE 1B, All Counters, All Races

OFFICIAL RESULTS GENERAL ELECTION NOVEMBER 2, 2010

	MOAEMI	5ER 2, 2010			
Registered Voters 2145 - Cards Cast 877	40.89%	Num. Report Precinc	t 1 - Num. Rep	orting 1	100.00%
U.S. SENATOR		<del></del>		Total	
Number of Precincts				10121	
Precincts Reporting				_	100.0 %
Total Votes				874	10000
ROBIN CARNAHAN	-		DEM	210	24.03%
ROY BLUNT			REP	612	70.02%
JONATHAN DINE			LIB	33	3.78%
JERRY BECK			CST	19	2.17%
Write-in Votes				0	0.00%
िकार के अन्य प्रसंदें किया है।	٠ .			ر_ ۰۰.	الم المراجعة المراجعة
STATE AUDITOR				m . 1	
Maria Lange Constitute				Total	
Number of Precincts				1	100 0 0
Precincts Reporting				1 859	100.0 %
Total Votes			DEM		20.020/
SUSAN MONTEE			DEM REP	258 559	30.03% 65.08%
TOM SCHWEICH CHARLES W. BAUM			LIB	42	4.89%
Write-in Votes			LID	0	0.00%
TO THE OFFICE AND	to be the second and the second	PARLECTERS SEE THE ME	W 1822 4.2.		¥
U.S. REP DIST 7			•		-
North and Special State				Total	
Number of Precincts				1 1	100.0 %
Precincts Reporting				862	100.0 %
Total Votes SCOTT ECKERSLEY			DEM	283	32.83%
BILLY LONG			REP	501	58.12%
KEVIN CRAIG			LIB	76	8.82%
Write-in Votes			LID	2	0.23%
* at the set	,	30 Sa 16 7	1 pt (ge)		0.2370
STATE SENATE 20					
North an a C Department				Total	
Number of Precincts				Ţ	100.0.0/
Precincts Reporting				862	100.0 %
Total Votes		<u>.</u>	DEM		20.53%
TERRY TRAW JAY WASSON			DEM REP	177 685	79.47%
Write-in Votes			KEF	0.0	0.00%
Wille-in Voics	** * * * * * * * * * * * * * * * * * *	44 No. 10 14 14 14 14 15 14 16 16 16 16 16 16 16 16 16 16 16 16 16	and great the market	1 60 Me 1	
STATE REP DIST 141					
Number of Persinate				Total	
Number of Precincts				1	100.0 %
Precincts Reporting				860	100.0 %
Total Votes	<del></del>		DEM	198	23.02%
BOB RUBINO			REP	662	76.98%
KEVIN ELMER			KEľ	002	0.00%
Write-in Votes					0.00%

Fin Aussey, Vickie Johns Call Eisebe Keien Mosely

Date:11/03/10 Time:13:03:17 Page:2 of 4

## Summary For 30 ROSEDALE 1B, All Counters, All Races

Registered Voters 2145 - Cards Cast 877	40.89%	Num. Report Precir	nct 1 - Num. Repo	rting 1	100.00%
ASSOC. JUDGE CIRCUIT DIV 1		<del></del> -		Tearl	
No. of the state o				Total 1	
Number of Precincts				1	100.0 %
Precincts Reporting Total Votes				757	100.0 70
LARRY LUNA	<del> </del>		REP	752	99.34%
Write-in Votes				5	0.66%
man and the state of the state	THE RESERVE ALL THE TOP	7 mm 40	met is the Charles	فند. ه	and the factory
ASSOC. CIRCUIT JUDGE DEIV 2		-	· <del></del> -		
				Total	
Number of Precincts				1	
Precincts Reporting				1	100.0 %
Total Votes				757	00.010/
JOHN WATERS			REP	751	
Write-in Votes			. \$	6	0.79%
		· · · · · · · · · · · · · · · · · · ·			
PRESIDING COMMISSIONER				Total	
Number of Precincts				1	
Precincts Reporting				1	100.0 %
Total Votes				753	
			REP	741	98.41%
LOU LAPAGLIA			KEF	1-11	
LOU LAPAGLIA Write-in Votes			KEF	12	1.59%
Write-in Votes	্ত্ৰ জিল্লাইমিন্দ্ৰই কৰে শাহনটি ই		As well like the second	12	
Write-in Votes	্ত্ৰ জিল্লিকিবিশিক্ষান্ত ব্যক্ত শালেকি ছ	لمو کے جائے کھوڑ		12	1.59%
Write-in Votes  CIRCUIT CLERK	্ত্ৰ সিংক্ৰিকিন্তাৰ <b>ব্যৱ</b> প্ৰথমি ই	لعب کے خات بانوش		12	1.59%
Write-in Votes  CIRCUIT CLERK  Number of Precincts	a to the trace the second of	الموافق المراجعة المر		Total	1.59%
Write-in Votes  CIRCUIT CLERK  Number of Precincts Precincts Reporting	্ত্ৰ সিং <b>কা</b> ন্তেলিকার <b>হতে</b> শাহিনী হ	المحد ٤ بالموط		Total 1	1,59%
Write-in Votes  CIRCUIT CLERK  Number of Precincts Precincts Reporting Total Votes	in the telephone was common to	المو ع. « منت بخواه	ALL LINE DESCRIPTION EN	Total 1 1 758	1.59% 100.0 %
Write-in Votes  CIRCUIT CLERK  Number of Precincts Precincts Reporting Total Votes  BARBIE STILLINGS	is the termination of the control of	العود ع مستند يتواهيد العام عالية العام ال		Total 1 758 749	1.59% 100.0 % 98.81%
Write-in Votes  CIRCUIT CLERK  Number of Precincts Precincts Reporting Total Votes  BARBIE STILLINGS Write-in Votes			REP	Total 1 758 749 9	1.59% 100.0 % 98.81% 1.19%
Write-in Votes  CIRCUIT CLERK  Number of Precincts Precincts Reporting Total Votes  BARBIE STILLINGS Write-in Votes			REP	Total 1 758 749 9	1.59% 100.0 % 98.81% 1.19%
Write-in Votes  CIRCUIT CLERK  Number of Precincts Precincts Reporting Total Votes  BARBIE STILLINGS Write-in Votes			REP	Total 1 758 749 9	1.59% 100.0 % 98.81% 1.19%
Write-in Votes  CIRCUIT CLERK  Number of Precincts Precincts Reporting Total Votes  BARBIE STILLINGS Write-in Votes  COUNTY CLERK			REP	Total 1 1 758 749 9	1.59% 100.0 % 98.81% 1.19%
Write-in Votes  CIRCUIT CLERK  Number of Precincts Precincts Reporting Total Votes  BARBIE STILLINGS Write-in Votes  COUNTY CLERK  Number of Precincts			REP	Total 1 1 758 749 9	1.59% 100.0 % 98.81% 1.19%
Write-in Votes  CIRCUIT CLERK  Number of Precincts Precincts Reporting Total Votes  BARBIE STILLINGS Write-in Votes  COUNTY CLERK  Number of Precincts Precincts Reporting			REP	Total 1 758 749 9 Total 1	1.59% 100.0 % 98.81% 1.19%
Write-in Votes  CIRCUIT CLERK  Number of Precincts Precincts Reporting Total Votes  BARBIE STILLINGS Write-in Votes  COUNTY CLERK  Number of Precincts Precincts Reporting Total Votes			REP	Total 1 758 749 9 Total 1 1 1 1 1 1 1 1 1 1 1 1	1,59% 100.0 % 98.81% 1.19% 100.0 % 99.21%
Write-in Votes  CIRCUIT CLERK  Number of Precincts Precincts Reporting Total Votes  BARBIE STILLINGS Write-in Votes  COUNTY CLERK  Number of Precincts Precincts Reporting	and the Mark that the Market the Market that the Market the Market the Market	و بين العرب عالم التي العرب عالم التي و التالي التي التي التي التي التي التي ال	REP	Total 1 758 749 9 Total 1 1 762 756 6	1,59% 100.0 % 98.81% 1.19% 100.0 % 99.21% 0.79%
Write-in Votes  CIRCUIT CLERK  Number of Precincts Precincts Reporting Total Votes  BARBIE STILLINGS Write-in Votes  COUNTY CLERK  Number of Precincts Precincts Reporting Total Votes  KAY BROWN Write-in Votes			REP	Total 1 758 749 9 Total 1 1 762 756 6	1,59% 100.0 % 98.81% 1.19% 100.0 % 99.21%
Write-in Votes  CIRCUIT CLERK  Number of Precincts Precincts Reporting Total Votes  BARBIE STILLINGS Write-in Votes  COUNTY CLERK  Number of Precincts Precincts Reporting Total Votes  KAY BROWN Write-in Votes	at the Market Carlotte and the second of the	الله الله الله الله الله الله الله الله	REP	Total 1 758 749 9 Total 1 1 762 756 6	1.59% 100.0 % 98.81% 1.19% 100.0 % 99.21% 0.79%
Write-in Votes  CIRCUIT CLERK  Number of Precincts Precincts Reporting Total Votes  BARBIE STILLINGS Write-in Votes  COUNTY CLERK  Number of Precincts Precincts Reporting Total Votes  KAY BROWN Write-in Votes  RECORDER OF DEEDS	at the Market Carlotte and the second of the	الله الله الله الله الله الله الله الله	REP	Total 1 758 749 9 Total 1 1 762 756 6	1.59% 100.0 % 98.81% 1.19% 100.0 % 99.21% 0.79%
Write-in Votes  CIRCUIT CLERK  Number of Precincts Precincts Reporting Total Votes  BARBIE STILLINGS Write-in Votes  COUNTY CLERK  Number of Precincts Precincts Reporting Total Votes  KAY BROWN Write-in Votes  RECORDER OF DEEDS  Number of Precincts	at the Market Carlotte and the second of the	الله الله الله الله الله الله الله الله	REP	Total 1 758 749 9 Total 1 1 762 756 6 Total 1	1.59% 100.0 % 98.81% 1.19% 100.0 % 99.21% 0.79%
Write-in Votes  CIRCUIT CLERK  Number of Precincts Precincts Reporting Total Votes  BARBIE STILLINGS Write-in Votes  COUNTY CLERK  Number of Precincts Precincts Reporting Total Votes  KAY BROWN Write-in Votes  RECORDER OF DEEDS  Number of Precincts Precincts Reporting	at the Market Carlotte and the second of the	الله الله الله الله الله الله الله الله	REP	Total 1 1 758 749 9 Total 1 1 762 756 6 Total 1 1 1	1,59% 100.0 % 98.81% 1.19% 100.0 % 99.21% 0.79%
Write-in Votes  CIRCUIT CLERK  Number of Precincts Precincts Reporting Total Votes  BARBIE STILLINGS Write-in Votes  COUNTY CLERK  Number of Precincts Precincts Reporting Total Votes  KAY BROWN Write-in Votes  RECORDER OF DEEDS  Number of Precincts Precincts Reporting Total Votes	at the Market Carlotte and the second of the	الله الله الله الله الله الله الله الله	REP	Total 1 758 749 9 Total 1 1 762 756 6 Total 1	1.59% 100.0 % 98.81% 1.19% 100.0 % 99.21% 0.79%
Write-in Votes  CIRCUIT CLERK  Number of Precincts Precincts Reporting Total Votes  BARBIE STILLINGS Write-in Votes  COUNTY CLERK  Number of Precincts Precincts Reporting Total Votes  KAY BROWN Write-in Votes  RECORDER OF DEEDS  Number of Precincts Precincts Reporting	at the Market Carlotte and the second of the	الله الله الله الله الله الله الله الله	REP	Total 1 758 749 9 Total 1 1 762 756 6 Total 1 1 844	1,59% 100.0 % 98.81% 1.19% 100.0 % 99.21% 0.79%

## Election Summary Report CHRISTIAN CO MO

Date:11/03/10 Time:13:03:17 Page:3 of 4

### GENERAL ELECTION

Summary For 30 ROSEDALE 1B, All Counters, All Races OFFICIAL RESULTS GENERAL ELECTION NOVEMBER 2, 2010

PROSECUTING ATTORNEY  Number of Precincts Precincts Reporting Total Votes  AMY FITE Write-in Votes  COUNTY AUDITOR  Number of Precincts	REP	Total 1 1 764 755 9	100.0 % 98.82%
Precincts Reporting Total Votes  AMY FITE Write-in Votes  COUNTY AUDITOR		1 1 764 755 9	
Precincts Reporting Total Votes AMY FITE Write-in Votes  COUNTY AUDITOR		1 764 755 9	
Total Votes  AMY FITE  Write-in Votes  COUNTY AUDITOR		764 755 9	
AMY FITE Write-in Votes COUNTY AUDITOR		755 9	98.82%
AMY FITE Write-in Votes  COUNTY AUDITOR		9	98.82%
COUNTY AUDITOR	11 No. 28, 21		
COUNTY AUDITOR			
			A CONTRACTOR OF THE
Number of Precincts		Total	
Number of Techics		1	
Precincts Reporting		1	100.0 %
Total Votes		748	
SUSAN G. YARNELL	REP	745	
Write-in Votes		3	
WIRE-III VOICS	. Yang talah Kanasa .	8 2° 41_2°	
GOY I POTOR OF REVENUE			
COLLECTOR OF REVENUE		Total	
Number of Propings		1	
Number of Precincts		ī	100.0 %
Precincts Reporting		768	
Total Votes TED NICHOLS	REP	764	
	i de la companya de l	4	
Write-in Votes	· 1921	- Santa - S	A46 - 3.544 (1 - 1)
MO SUP JUDGE FISCHER		Total	
NY 1 CD calcula		1	
Number of Precincts			100.0 %
Precincts Reporting		746	
Total Votes		565	
YES		181	
NO		e was decided	
		<del></del>	
APPEALS JUDGE BARNEY		Total	
Number of Precincts		1	
Precincts Reporting		1	
Total Votes		744	
YES		565	75.94%
NO		179	
THE TELEPHONE THE PROPERTY OF THE WAR CONTRACT OF THE PROPERTY	4.00000000	each , in Action	
APPEALS JUDGE BURRELL		Total	
Number of Precincts		I	
Precincts Reporting			
Total Votes		752	
YES		587	
NO .		165	

Date:11/03/10 Time:13:03:17 Page:4 of 4

## Summary For 30 ROSEDALE 1B, All Counters, All Races OFFICIAL RESULTS

GENERAL ELECTION NOVEMBER 2, 2010

Registered Voters 2145 - C	ards Cast 877	40.89%			Num	. Report Precind	ct 1 - Num. Reporting 1	100.00%
AMENDMENT 1						<del>"",</del>	Total	
Number of Precincts							10121	
Precincts Reporting							Ī	100.0 %
Total Votes							825	
YES	···						664	80.48%
NO							161	
7 7 7 7	34. 'may '4		<u>v</u>	24 · · · ′	ter/11	# <sub>40</sub>	ومواقعة كليب المحل الأراد الأراد	د جياهي بدياه د.
AMENDMENT 2	····				-	<u> </u>	Total	
51 1 CD 1							101.11	
Number of Precincts								100.0 %
Precincts Reporting							841	100.0 /0
Total Votes								64.80%
YES							296	
NO	- <u></u>				*	× 1 × 2 × 2		33.2070
								·
AMENDMENT 3							Total	
Name of Bearingto							1	
Number of Precincts							-	100.0 %
Precincts Reporting							858	
Total Votes							752	
YES							106	
NO			. 3			43		12.3370
		·					<del></del>	<del> </del>
PROPOSITION A							Total	
Number of Precincts	N.						1	100000
Precincts Reporting								100.0 %
Total Votes							850	
YES							665	
NO							185	
							_ 4	يد ئش
PROPOSITION B							Total	
Number of Precincts							1	
Precincts Reporting								100.0 %
Total Votes							868	
YES	·			-			425	
NO							443	51.04%
								1942

# Election Summary Report CHRISTIAN CO MO

Date:11/03/10 Time:13:03:24 Page:1 of 4

#### GENERAL ELECTION

Summary For 31 RIVERVIEW #2, All Counters, All Races
OFFICIAL RESULTS
GENERAL ELECTION
NOVEMBER 2, 2010

Registered Voters 2302 - Cards Cast 1200 52.13%	Num. Report Precinct 1 - Num. Reporting 1	100.00%
U.S. SENATOR	Total	
Number of Precincts	1	
Precincts Reporting		100.0 %
Total Votes	1190	
ROBIN CARNAHAN	DEM 216	18.15%
ROY BLUNT	REP 919	77.23%
JONATHAN DINE	LIB 28	2.35%
JERRY BECK	CST 25	2.10%
Write-in Votes	2	0.17%
	A CONTRACT OF THE SECOND OF THE	
STATE AUDITOR	Total	
Number of Precincts	1	
Precincts Reporting		100.0 %
Total Votes	1180	
SUSAN MONTEE	DEM 309	26.19%
TOM SCHWEICH	REP 834	70.68%
CHARLES W. BAUM	LIB 37	3.14%
Write-in Votes	0	0.00%
U.S. REP DIST 7		
	Total	
Number of Precincts	1	100.0 %
Precincts Reporting		100.0 7
Total Votes	1183	25.19%
SCOTT ECKERSLEY	DEM 298	67.969
BILLY LONG	REP 804	
KEVIN CRAIG	LIB 77	6.51%
Write-in Votes	4	0.349
STATE SENATE 20		
	Total	
Number of Precincts	1	10000
Precincts Reporting		100.0 %
Total Votes	1173	1 4 0 40
TERRY TRAW	DEM 167	14.249
JAY WASSON	REP 1006	85.769
Write-in Votes	0	0.009
STATE REP DIST 142		
STATE REP DIST 142	Total	
Number of Precincts	1	
Precincts Reporting		100.0 %
Total Votes	1170	
RAYMOND (RAY) WETER	REP 1040	88.89%
BRADLEY W. STUBBS	LIB 130	11.119
Write-in Votes	0	0.00%

Jan anne, vickie Johns Carla Essin, Karen Honly

Date:11/03/10 Time:13:03:24 Page:2 of 4

# Summary For 31 RIVERVIEW #2, All Counters, All Races OFFICIAL RESULTS

GENERAL ELECTION NOVEMBER 2, 2010

Registered Voters 2302 - Cards Cast 1200	52.13%	Num. Report Precinct 1 - Num. Reporting 1	100.00%
ASSOC. JUDGE CIRCUIT DIV I		Total	ļ
Number of Precincts		1	3
Precincts Reporting		1	100.0 %
Total Votes		1058	
LARRY LUNA		REP 1056	99.81%
Write-in Votes		2	0.19%
Wille-III Voics		The second of th	الوامراك المعتب سد
ASSOC. CIRCUIT JUDGE DEIV 2	<del></del>	Total	
N 1 5D 1 4		1	
Number of Precincts		——————————————————————————————————————	100.0 % :
Precincts Reporting		1075	10010
Total Votes		REP 1073	99.81%
JOHN WATERS		2	0.19%
Write-in Votes	\$5 ****** 7 ****	The second secon	
PRESIDING COMMISSIONER		Total	ļ
N. I S.D in ata		1	,
Number of Precincts		i	100.0 %
Precincts Reporting Total Votes		1063	100.0 70
LOU LAPAGLIA		REP 1058	99.53%
Write-in Votes		5	0.47%
Wille-iii Votes	Tradate No. 34 or	and the second control of the second the sec	1 Jan 1 1 1 1 1 1 1 1 1 1 1 1 1 1 1 1 1 1 1
	· <u> </u>		
CIRCUIT CLERK		Total	
Number of Precincts		1	
Precincts Reporting		1	100.0 %
Total Votes		1056	
BARBIE STILLINGS		REP 1048	99.24%
Write-in Votes		8	0.76%
Witte-III Votes	<del></del>	and the state of t	Company Comment
COLDIZZA OF EDA			
COUNTY CLERK		Total	1
Number of Precincts		I 1	100.0 %
Precincts Reporting		1070	100.0 76
Total Votes			99.63%
KAY BROWN		REP 1066 4	0.37%
Write-in Votes	<del></del>	The state of the s	0.5770
\$ 361			
RECORDER OF DEEDS		Total	ļ
Number of Precincts		1	
Precincts Reporting			100.0 %
Total Votes		1163	
CANDY VALDIVIA		DEM 241	20.72%
KELLY BLUNT-HALL		REP 921	79.19%
Write-in Votes		1	0.09%
**************************************		as same and a	Tajim 4. pto.

Date:11/03/10 Time:13:03:24 Page:3 of 4

## Summary For 31 RIVERVIEW #2, All Counters, All Races

Registered Voters 2302 - Cards Cast 1200	52.13%	Num. Rep	ort Precinct 1 - Num	Reporting I	100.00%
PROSECUTING ATTORNEY	<u> </u>	-	<u> </u>		
				Total	ı
Number of Precincts				I	
Precincts Reporting					100.0 %
Total Votes		<u>-</u>		1067	00.010/
AMY FITE			REP	1066	99.91%
Write-in Votes			, <u> </u>	I was	0.09%
	are .	The same is the sa	/*		<del></del>
COUNTY AUDITOR				m. 4-1	
<u>.</u>				Total	•
Number of Precincts				1	100 0 0/
Precincts Reporting					100.0 %
Total Votes			DED	1057	00.019/
SUSAN G. YARNELL			REP	1056 1	99.91% 0.09%
Write-in Votes	<del> </del>		<del></del>	1	0.0976
<u> </u>	***	A+			
COLLECTOR OF REVENUE				T-4-1	
_				Total	•
Number of Precincts				1	100.0 %
Precincts Reporting				1 1078	100.0 %
Total Votes				1078	99,91%
TED NICHOLS			REP	1077	0.09%
Write-in Votes	The transfer was a second	<del></del>	ر يوم در المعالية ا	The Late of Paris	
			The state of the s		
MO SUP JUDGE FISCHER				<del></del>	
MO SUP JUDGE FISCHER				Total	
MO SUP JUDGE FISCHER  Number of Precincts				Total I	
MO SUP JUDGE FISCHER  Number of Precincts  Precincts Reporting		<u> </u>		Total I I	100.0 %
MO SUP JUDGE FISCHER  Number of Precincts  Precincts Reporting  Total Votes				Total I I 1014	100.0 %
MO SUP JUDGE FISCHER  Number of Precincts Precincts Reporting Total Votes  YES				Total I I 1014 771	100.0 % 76.04%
MO SUP JUDGE FISCHER  Number of Precincts Precincts Reporting Total Votes  YES NO				Total 1 1 1014 771 243	100.0 %
MO SUP JUDGE FISCHER  Number of Precincts Precincts Reporting Total Votes  YES NO		44 41		Total I I 1014 771	100.0 % 76.04% 23.96%
MO SUP JUDGE FISCHER  Number of Precincts Precincts Reporting Total Votes  YES NO				Total	100.0 % 76.04% 23.96%
MO SUP JUDGE FISCHER  Number of Precincts Precincts Reporting Total Votes  YES NO  APPEALS JUDGE BARNEY				Total 1 1 1014 771 243	100.0 % 76.04% 23.96%
MO SUP JUDGE FISCHER  Number of Precincts Precincts Reporting Total Votes  YES NO  APPEALS JUDGE BARNEY  Number of Precincts				Total	100.0 % 76.04% 23.96%
MO SUP JUDGE FISCHER  Number of Precincts Precincts Reporting Total Votes YES NO  APPEALS JUDGE BARNEY  Number of Precincts Precincts Reporting				Total	100.0 % 76.04% 23.96%
MO SUP JUDGE FISCHER  Number of Precincts Precincts Reporting Total Votes  YES NO  APPEALS JUDGE BARNEY  Number of Precincts Precincts Reporting Total Votes				Total	100.0 % 76.04% 23.96% 100.0 %
MO SUP JUDGE FISCHER  Number of Precincts Precincts Reporting Total Votes  YES NO  APPEALS JUDGE BARNEY  Number of Precincts Precincts Reporting Total Votes  YES				Total	100.0 % 76.04% 23.96% 100.0 % 73.01%
MO SUP JUDGE FISCHER  Number of Precincts Precincts Reporting Total Votes  YES NO  APPEALS JUDGE BARNEY  Number of Precincts Precincts Reporting Total Votes				Total 1 1014 771 243  Total 1 1 1004 733 271	100.0 % 76.04% 23.96% 100.0 % 73.01%
MO SUP JUDGE FISCHER  Number of Precincts Precincts Reporting Total Votes  YES NO  APPEALS JUDGE BARNEY  Number of Precincts Precincts Reporting Total Votes  YES NO		The state of the s		Total 1 1014 771 243  Total 1 1 1004 733 271	100.0 %  76.04% 23.96%  100.0 %  73.01% 26.99%
MO SUP JUDGE FISCHER  Number of Precincts Precincts Reporting Total Votes  YES NO  APPEALS JUDGE BARNEY  Number of Precincts Precincts Reporting Total Votes  YES		The state of the s		Total 1 1014 771 243  Total 1 1004 733 271	100.0 %  76.04% 23.96%  100.0 %  73.01% 26.99%
MO SUP JUDGE FISCHER  Number of Precincts Precincts Reporting Total Votes  YES NO  APPEALS JUDGE BARNEY  Number of Precincts Precincts Reporting Total Votes  YES NO  APPEALS JUDGE BURRELL		The state of the s		Total 1 1014 771 243  Total 1 1 1004 733 271	100.0 %  76.04% 23.96%  100.0 %  73.01% 26.99%
MO SUP JUDGE FISCHER  Number of Precincts Precincts Reporting Total Votes  YES NO  APPEALS JUDGE BARNEY  Number of Precincts Precincts Reporting Total Votes  YES NO  APPEALS JUDGE BURRELL  Number of Precincts		The state of the s		Total	100.0 %  76.04% 23.96%  100.0 %  73.01% 26.99%
MO SUP JUDGE FISCHER  Number of Precincts Precincts Reporting Total Votes  YES NO  APPEALS JUDGE BARNEY  Number of Precincts Precincts Reporting Total Votes  YES NO  APPEALS JUDGE BURRELL  Number of Precincts Precincts Reporting		The state of the s		Total 1 1014 771 243  Total 1 1004 733 271  Total 1 1 1 1 1 1 1 1 1 1 1 1 1 1 1 1 1 1 1	100.0 %  76.04% 23.96%  100.0 %  73.01% 26.99%
MO SUP JUDGE FISCHER  Number of Precincts Precincts Reporting Total Votes YES NO  APPEALS JUDGE BARNEY  Number of Precincts Precincts Reporting Total Votes YES NO  APPEALS JUDGE BURRELL  Number of Precincts Precincts Reporting Total Votes YES NO		The state of the s		Total	100.0 %  76.04% 23.96%  100.0 %  73.01% 26.99%
MO SUP JUDGE FISCHER  Number of Precincts Precincts Reporting Total Votes  YES NO  APPEALS JUDGE BARNEY  Number of Precincts Precincts Reporting Total Votes  YES NO  APPEALS JUDGE BURRELL  Number of Precincts Precincts Reporting		The state of the s		Total 1 1014 771 243  Total 1 1004 733 271  Total 1 1 1 1 1 1 1 1 1 1 1 1 1 1 1 1 1 1 1	100.0 %  76.04% 23.96%  100.0 %  73.01% 26.99%  100.0 %  78.35%

Date:11/03/10 Time:13:03:24 Page:4 of 4

## Summary For 31 RIVERVIEW #2, All Counters, All Races

Registered Voters 2302 - Cards Cast 1200 52.13%	Num. Report Precinct 1 - Num. Reporting 1	100.00%
AMENDMENT 1	Total	
	Total 1	
Number of Precincts	<del>-</del>	100.0 %
Precincts Reporting	1131	100.0 /6
Total Votes	840	74.27%
YES		25.73%
NO		23.7370 انگریون تا <del>نی</del> د
a get to constitute the second of the second of	the second of	
AMENDMENT 2	m . 1	
	Total	
Number of Precincts	1	100 0 0/
Precincts Reporting	1	100.0 %
Total Votes	1140	(1.040/
YES	705	61.84%
NO	435	38.16%
The feet of the second of the	the that the third has the terminal and the terminal term	Lind I frage 17 to
AMENDMENT 3	<del></del>	
111111111111111111111111111111111111111	Total	
Number of Precincts	1	
Precincts Reporting		100.0 %
Total Votes	1170	00.0404
YES	1057	
NO	113	9.66%
AND AND MADE	the man and the second of the	Katadi 119 S
PROPOSITION A		
11(0) 0511101111	Total	
Number of Precincts	1	
Precincts Reporting		100.0 %
Total Votes	1149	
YES	880	
NO	269	23.41%
THE RESERVE THE STATE OF THE ST	AND DESCRIPTION OF THE PROPERTY OF THE PROPERT	TETAL ITE OF O
PROPOSITION P		
PROPOSITION B	Total	
Number of Precincts	_ 1	
	1	100.0 %
Precincts Reporting	1179	
Total Votes	457	
YES	722	61.24%

Date:11/03/10 Time:13:03:32 Page:1 of 4

### Summary For 32 CASSIDY #2, All Counters, All Races

OFFICIAL RESULTS GENERAL ELECTION NOVEMBER 2, 2010

Registered Voters 2700 - Cards Cast 1276 47.26%	Num. Report Precinct 1 - Num. Reporting 1	100.009
U.S. SENATOR	Total	
Number of Precincts	1 00ai	
Precincts Reporting	1	100.0 %
Total Votes	1265	
ROBIN CARNAHAN	DEM 290	22.92%
ROY BLUNT	REP 908	71.789
JONATHAN DINE	LIB 39	3.089
JERRY BECK	CST 24	1.909
Write-in Votes	4	0.32%
2 2 7 3	F g garage Str	terita da
STATE AUDITOR	m . t	
Number of Precincts	Total I	
Precincts Reporting	1	100.0 9
Total Votes	1257	100.0 /
SUSAN MONTEE	DEM 380	30.239
TOM SCHWEICH	REP 821	65.319
CHARLES W. BAUM	LIB 55	4.389
Write-in Votes	E15 95	0.089
	<del>-</del>	- 100.00 - 122.2 Me
U.S. REP DIST 7	*	
No. 1 - Species	Total	
Number of Precincts	<u> </u>	1000
Precincts Reporting	1260	100.0 9
Total Votes	1260	
SCOTT ECKERSLEY	DEM 347	27.549
BILLY LONG WEYER CRAIC	REP 806	63.979
KEVIN CRAIG Write-in Votes	LIB 99	7.86%
WIRE-HI VOICS	8	0.63%
STATE SENATE 20		
	Total	
Number of Precincts	1	
Precincts Reporting .		100.0 %
Total Votes	1243	
TERRY TRAW	DEM 223	17.94%
JAY WASSON		81.90%
Write-in Votes	2 ************************************	0.16%
STATE REP DIST 142	and the control of th	
STATE KEL DIGI 142	Total	
Number of Precincts	1	
Precincts Reporting	1	100.0 %
Total Votes	1225	
RAYMOND (RAY) WETER	REP 1069	87.27%
BRADLEY W. STUBBS	LIB 151	12.33%
YV.::- :- Y/	212 131	0.410

An Ouner Calla Essiel Karen Monty, Veikie Johns

Write-in Votes

Date:11/03/10 Time:13:03:32 Page:2 of 4

## Summary For 32 CASSIDY #2, All Counters, All Races

Registered Voters 2700 - Cards Cast 1276 47.26%	Num. Report Precinct 1 - Num. Reporting 1	100.00%
ASSOC. JUDGE CIRCUIT DIV 1	Total	
Number of Precincts	1001	
Precincts Reporting	$\overline{1}$	100.0 %
Total Votes	1116	
LARRY LUNA	REP 1106	99.10%
Write-in Votes	10	0.90%
	Andrew Control of the State of	(X ) Lander
ASSOC. CIRCUIT JUDGE DEIV 2		
	Total	
Number of Precincts	$\frac{1}{r}$	100.0.0/
Precincts Reporting	1122	100.0 %
Total Votes	1122	00.200
JOHN WATERS	REP 1115	99.38%
Write-in Votes	7	0.62%
	2.9	عقد يعني عد
PRESIDING COMMISSIONER	T-4-1	
Number of Precincts	Total 1	
Precincts Reporting	1	100.0 %
Total Votes	1111	100.0 ,
LOU LAPAGLIA	REP 1100	99.01%
Write-in Votes	11	0.99%
THE MITTERS	The second of th	2 11/15-
CIRCUIT CLERK		
	Total	
Number of Precincts	1	
Precincts Reporting	1	100.0 %
Total Votes	1105	
BARBIE STILLINGS	REP 1092	98.82%
Write-in Votes	13	1.18%
- प्राप्त कर के प्राप्त के किया के के के किया क 	The same of the same of the same	المجالة تنعاله تنعا
COUNTY CLERK		
	Total	
Number of Precincts	1	100 0 0
Precincts Reporting	1112	100.0 %
Total Votes	1113	00.010
KAY BROWN	REP 1102	
Write-in Votes	II	0.99%
A TRANSPORT OF STATE	The second control of the second seco	412.44.1
RECORDER OF DEEDS	Total	
Number of Precincts	1	
Precincts Reporting	Ī	100.0 %
Total Votes	1225	
CANDY VALDIVIA	DEM 331	27.02%
KELLY BLUNT-HALL	REP 892	72.82%
Write-in Votes	2	0.16%
	Charles and the second of the	93. in the 185

Date: 11/03/10 Time: 13:03:32 Page: 3 of 4

### Summary For 32 CASSIDY #2, All Counters, All Races

Registered Voters 2700 - Cards Cast 1276 47.26%	Num. Report Precinct 1 - Num. Reporting 1	100.00%
PROSECUTING ATTORNEY	T-4-1	
Number of Precincts	Total 1	
Precincts Reporting	1	100.0 %
Total Votes	1126	100.0 /
AMY FITE	REP 1114	98.93%
Write-in Votes	· 12	
		2.077
COUNTY AUDITOR		
	Total	
Number of Precincts	1	
Precincts Reporting	1	100.0 %
Total Votes	1127	
SUSAN G. YARNELL	REP 1119	
Write-in Votes	8	0.719
	which the waster of the control of the way to the control of the c	بعد التعليب الدواعج
COLLECTOR OF REVENUE		
	Total	
Number of Precincts	1	
Precincts Reporting	1	100.0 %
Total Votes	1141	
TED NICHOLS	REP 1131	99,129
Write-in Votes	10	
عد من الما الما الكلم ال	A Section of the sect	الثارات السيحمد
MO SUP JUDGE FISCHER		
	Total	
Number of Precincts	1	
Precincts Reporting	1	100.0 %
Total Votes	1104	
YES	839	
NO	265	24.00%
The state of the s	Analysis in the control of the contr	
APPEALS JUDGE BARNEY	7-4-1	
AT 1 CD setures	Total	
Number of Precincts	1 1	100.0.0
Precincts Reporting	I 1000	100.0 %
Total Votes	1090	75 (00
YES	824	
NO 253 4 44 124 14 15 15 15 15 15 15 15 15 15 15 15 15 15	266	24.40%
	The second secon	
APPEALS JUDGE BURRELL	Total	
Number of Precincts	10121	
	1	100.0 %
Precincts Reporting	1103	100.0 /
Total Votes	866	78.51%
YES	237	
NO	231	41,47

# Election Summary Report CHRISTIAN CO MO

GENERAL ELECTION

Summary For 32 CASSIDY #2, All Counters, All Races OFFICIAL RESULTS GENERAL ELECTION NOVEMBER 2, 2010 Date:11/03/10 Time:13:03:32 Page:4 of 4

Registered Voters 2700 - Cards Cast 1276 47.26%	Num. Report Precinct I - Num. Reporting 1	100.00%
AMENDMENT 1		
	Total	į
Number of Precincts	1	
Precincts Reporting	1	100.0 %
Total Votes	1207	
YES	907	75.14%
NO	300	24.86%
A CONTROL OF THE STATE OF THE CARLES AND A STATE OF THE S	a 1990 to the many that we have	ক্ষেত্র <u>ক্</u>
AMENDMENT 2	·	
	Total	'
Number of Precincts	1	
Precincts Reporting	1	100.0 %
Total Votes	1244	
YES	806	64.79%
NO	438	35.21%
Tank in the state of the state	the second of th	E-2 (2) - 2

	J
Total	1
1	ì
1	100.0 %
1253	1
1109	88.51%
144	11.49%
	1 1 1253 1109

PROPOSITION A		Į.
	Total	ļ
Number of Precincts	1	100 0 0/
Precincts Reporting		100.0 %
Total Votes	1252	
YES	966	77.16%
NO	286	22.84%
The state of the s	ga i la la companya di managan and i managan	

PROPOSITION B	T-4-1
Number of Precincts	Total I
Precincts Reporting Total Votes	1 100.0 % 1264
YES	565 44.70%
NO	699 55.30%

### **Election Summary Report** CHRISTIAN CO MO

GENERAL ELECTION

Summary For 33 LINCOLN #2, All Counters, All Races

OFFICIAL RESULTS GENERAL ELECTION NOVEMBER 2, 2010

Registered Voters 829 - Cards Cast 471

Num. Report Precinct 1 - Num. Reporting 1 100.00%

Date:11/03/10

Time:13:03:39

Page:1 of 4

U.S. SENATOR	T	otal	[
Number of Precincts		1	'
Precincts Reporting		1	100.0 %
Total Votes		469	
ROBIN CARNAHAN	DEM	115	24.52%
ROY BLUNT	REP	320	68.23%
JONATHAN DINE	LIB	20	4.26%
JERRY BECK	CST	14	2.99%
Write-in Votes		0	0.00%

STATE AUDITOR		
	Tota	1
Number of Precincts		
Precincts Reporting		l 100.0 % <sup>3</sup>
Total Votes	466	5
SUSAN MONTEE	DEM 159	34.12%
TOM SCHWEICH	REP 293	62.88%
CHARLES W. BAUM	LIB 14	3.00%
Write-in Votes	(	0.00%

U.S. REP DIST 7		1
	Tot	al l
Number of Precincts		1 r
Precincts Reporting		1 100.0 %
Total Votes	_40	57
SCOTT ECKERSLEY	DEM 14	19 31.91%
BILLY LONG	REP 25	32 60.39%
KEVIN CRAIG	LIB	35 7.49%
Write-in Votes		1 0.21%

STATE SENATE 20		Total	I [
Number of Precincts		1	l ,
Precincts Reporting		1	100.0 %
Total Votes		463	<u>}</u> 1
TERRY TRAW	DE	M 88	3 19.01%
JAY WASSON	RE	P 375	80.99% <sup>*</sup>
Write-in Votes		0	0.00%

		· <del>'''</del>	
	STATE REP DIST 141	Total	
	Number of Precincts Precincts Reporting	I I	100.0 %
	Total Votes	459	
١	BOB RUBINO	DEM 128	27.89%
١	KEVIN ELMER	REP 331	72.11%
	Write-in Votes	0	0.00%

An anne Justie Johns Each Essel Hara Horly

Date:11/03/10 Time:13:03:39 Page:2 of 4

### Summary For 33 LINCOLN #2, All Counters, All Races

Registered Voters 829 - Cards Cast 471	56.82% Num. Report Precinct 1 - Num. Reporting 1	100.009
ASSOC. JUDGE CIRCUIT DIV I		
Number of Precincts	Tota	I
Precincts Reporting		100.0 %
Total Votes	403	
LARRY LUNA	REP 399	
Write-in Votes	4	
Wille-hi volca		on and the same
ASSOC. CIRCUIT JUDGE DEIV 2		
	Tota	
Number of Precincts		
Precincts Reporting		100.0 %
Total Votes	400	
JOHN WATERS	REP 403	99.26%
Write-in Votes		
NATE OF STATE OF STAT		in Contains
PRESIDING COMMISSIONER		
Name I am a C'Dona de la colo	Tota	
Number of Precincts		100.0 %
Precincts Reporting	408	
Total Votes LOU LAPAGLIA	REP 404	
Write-in Votes	The second secon	4A. 9.
CIRCUIT CLERK	Tota	
Number of Precincts		
Precincts Reporting		
ricchicis Keputinig		
	·	100.0 %
Total Votes	406	100.0 %
Total Votes BARBIE STILLINGS	406 REP 402	99.01%
Total Votes	406	99.01% 0.99%
Total Votes BARBIE STILLINGS Write-in Votes	REP 402	99.01% 0.99%
Total Votes  BARBIE STILLINGS  Write-in Votes	REP 402	99.01% 0.99%
Total Votes BARBIE STILLINGS Write-in Votes	REP 402	99.01% 0.99%
Total Votes  BARBIE STILLINGS Write-in Votes  COUNTY CLERK	Tota	99.01% 0.99% 100.0 %
Total Votes  BARBIE STILLINGS Write-in Votes  COUNTY CLERK Number of Precincts	406 REP 402 Tota	99.01% 0.99% 100.0 %
Total Votes  BARBIE STILLINGS Write-in Votes  COUNTY CLERK  Number of Precincts Precincts Reporting Total Votes  KAY BROWN	406 REP 402 Tota  1 404 REP 402	99.01% 0.99% 100.0 %
Total Votes  BARBIE STILLINGS Write-in Votes  COUNTY CLERK  Number of Precincts Precincts Reporting Total Votes  KAY BROWN Write-in Votes	406 REP 402 Tota  1 404 REP 402	99.01% 0.99% 100.0 % 99.50% 0.50%
Total Votes  BARBIE STILLINGS Write-in Votes  COUNTY CLERK  Number of Precincts Precincts Reporting Total Votes  KAY BROWN	406 REP 402 Tota  1 404 REP 402	99.01% 0.99% 100.0 %
Total Votes  BARBIE STILLINGS Write-in Votes  COUNTY CLERK  Number of Precincts Precincts Reporting Total Votes  KAY BROWN Write-in Votes	400 REP 402 Tota 1 404 REP 402	99.01% 0.99% 100.0 % 99.50% 0.50%
Total Votes  BARBIE STILLINGS Write-in Votes  COUNTY CLERK  Number of Precincts Precincts Reporting Total Votes  KAY BROWN Write-in Votes  RECORDER OF DEEDS	Tota  REP 402  Tota  REP 402  Tota  Tota  Tota	99.01% 0.99% 100.0 % 99.50% 0.50%
Total Votes  BARBIE STILLINGS Write-in Votes  COUNTY CLERK  Number of Precincts Precincts Reporting Total Votes  KAY BROWN Write-in Votes  RECORDER OF DEEDS  Number of Precincts	Tota  REP 402  Tota  404  REP 402  Tota  Tota  Tota	99.01% 0.99% 100.0 % 99.50% 0.50%
Total Votes  BARBIE STILLINGS Write-in Votes  COUNTY CLERK  Number of Precincts Precincts Reporting Total Votes  KAY BROWN Write-in Votes  RECORDER OF DEEDS  Number of Precincts Precincts Reporting	Tota  REP 402  Tota  REP 402  Tota  1  1  1  Tota  Tota  Tota	99.01% 0.99% 100.0 % 99.50% 0.50%
Total Votes  BARBIE STILLINGS Write-in Votes  COUNTY CLERK  Number of Precincts Precincts Reporting Total Votes  KAY BROWN Write-in Votes  RECORDER OF DEEDS  Number of Precincts Precincts Reporting Total Votes	Tota  REP 402  Tota  REP 402  Tota  1  1  404  REP 402  Tota  Tota  1  1  1  458	99.01% 0.99% 100.0 % 99.50% 0.50%
Total Votes  BARBIE STILLINGS Write-in Votes  COUNTY CLERK  Number of Precincts Precincts Reporting Total Votes  KAY BROWN Write-in Votes  RECORDER OF DEEDS  Number of Precincts Precincts Reporting Total Votes  CANDY VALDIVIA	Tota  REP 402  Tota  REP 402  Tota  REP 402  REP 402  REP 402  Tota  Tota  1  458  DEM 132	99.01% 0.99% 100.0 % 99.50% 0.50% 100.0 %
Total Votes  BARBIE STILLINGS Write-in Votes  COUNTY CLERK  Number of Precincts Precincts Reporting Total Votes  KAY BROWN Write-in Votes  RECORDER OF DEEDS  Number of Precincts Precincts Reporting Total Votes  CANDY VALDIVIA KELLY BLUNT-HALL	Tota  REP 402  Tota  404  REP 402  Tota  1  405  REP 402  REP 402  Tota  Tota  1  1  1  1  1  1  1  1  1  1  1  1  1	99.01% 0.99% 100.0 % 99.50% 0.50% 100.0 % 28.82% 71.18%
Total Votes  BARBIE STILLINGS Write-in Votes  COUNTY CLERK  Number of Precincts Precincts Reporting Total Votes  KAY BROWN Write-in Votes  RECORDER OF DEEDS  Number of Precincts Precincts Reporting Total Votes  CANDY VALDIVIA	Tota  REP 402  Tota  REP 402  Tota  REP 402  REP 402  REP 402  Tota  Tota  1  458  DEM 132	100.0 % 99.01% 0.99% 100.0 % 99.50% 0.50% 100.0 % 28.82% 71.18%

Date:11/03/10 Time:13:03:39 Page:3 of 4

# Summary For 33 LINCOLN #2, All Counters, All Races OFFICIAL RESULTS

Registered Voters 829 - Cards Cast 471	56.82%		Num. Report Preci	nct 1 - Num. Rep	orting 1	100.00%
PROSECUTING ATTORNEY	<del></del>					
No. of the of Property of the Control of the Contro					Total 1	
Number of Precincts					1	100.0 %
Precincts Reporting					404	100.0 /
Total Votes				REP	402	99.50%
AMY FITE				KEP	402	0.50%
Write-in Votes	<del> </del>		S. Lindows	11.00 Land 20 1 Land	2 2 3 2 4 1 0 h	
COUNTY AUDITOR		<u> </u>	·	<del></del> .	<u> </u>	<del></del>
COUNTY MODITOR					Total	
Number of Precincts					1	
Precincts Reporting					1	100.0 %
Total Votes					400	
SUSAN G. YARNELL				REP	397	99.25%
Write-in Votes					3	0.75%
		<del></del>			***	
COLLECTOR OF REVENUE					Total	
Number of Precincts					1	
Precincts Reporting					1	100.0 %
Total Votes					409	
TED NICHOLS				REP	406	99,27%
Write-in Votes					3	0.73%
9 36 2 W 12 A		-a &	· × -×	1 40 ×	<b>K</b> , ii. ii.	. s,e * "
MO SUP JUDGE FISCHER		<del>-</del>	····			
,,,,,,,,,,,,,,,,,,,,,,,,,,,,,,,,,,,,,,,					Total	
Number of Precincts					1	
Precincts Reporting						100.0 %
Total Votes			_		413	
YES					301	72.88%
NO					112	27.12%
The way the second and the second	to 🛥 📑	i i tud <del>e</del> t 💂	الله ي خيفون ي ٠٠٠٠	- La De	ii je iv veik	
			*******			
APPEALS JUDGE BARNEY		<u>.</u>			Total	
					Total	
Number of Precincts					1	100.0 %
Number of Precincts Precincts Reporting					1 1	100.0 %
Number of Precincts Precincts Reporting Total Votes					1 1 409	
Number of Precincts Precincts Reporting Total Votes YES					1 1 409 287	70.17%
Number of Precincts Precincts Reporting Total Votes		f			1 1 409	70.17%
Number of Precincts Precincts Reporting Total Votes YES NO		ŧ			1 1 409 287	70.17% 29.83%
Precincts Reporting Total Votes YES NO		ť		7 3 × <b>4.</b> €	1 1 409 287	70.17% 29.83%
Number of Precincts Precincts Reporting Total Votes YES NO		ŧ			1 1 409 287 122 Total	70.17% 29.83%
Number of Precincts Precincts Reporting Total Votes YES NO APPEALS JUDGE BURRELL		Ť			1 1 409 287 122 Total	70.17% 29.83%
Number of Precincts Precincts Reporting Total Votes YES NO APPEALS JUDGE BURRELL Number of Precincts		Ŧ			1 1 409 287 122 Total 1 1 415	70.17% 29.83% 100.0 %
Number of Precincts Precincts Reporting Total Votes YES NO APPEALS JUDGE BURRELL Number of Precincts Precincts Reporting		t			1 1 409 287 122 Total 1 415 313	70.17% 29.83% 100.0 %
Number of Precincts Precincts Reporting Total Votes  YES NO  APPEALS JUDGE BURRELL  Number of Precincts Precincts Reporting Total Votes		Ť.			1 1 409 287 122 Total 1 415 313	100.0 % 70.17% 29.83% 100.0 % 75.42% 24.58%

Date:11/03/10 Time:13:03:39 Page:4 of 4

## Summary For 33 LINCOLN #2, All Counters, All Races OFFICIAL RESULTS

GENERAL ELECTION NOVEMBER 2, 2010

Registered Voters 829 - Cards Cast 471 56.82%	Num. Report Precinct 1 - Num. Reporting 1	100.00%
AMENDMENT 1	<del></del>	
North and S. Danielande	Total	
Number of Precincts	1	1000 0 04
Precincts Reporting	1	100.0 %
Total Votes YES	454	<u> </u>
NO	322	
	132	29.07%
AMENDMENT 2		
	Total	
Number of Precincts	1	
Precincts Reporting		100.0 %
Total Votes	459	
YES	276	
NO	183	39.87%
AMENDMENT 3	A SO W & THE SO A	
	Total	
Number of Precincts	1	
Precincts Reporting	1	100.0 %
Total Votes	465	
YES	400	86.02%
NO	65	13.98%
7.29		الانتسامية الأراد
PROPOSITION A	<del>7.</del>	
	Total	
Number of Precincts	1	
Precincts Reporting	1	100.0 %
Total Votes	457	
YES	339	74.18%
МО	118	25.82%
No composite the second of the	The first state of the first sta	
PROPOSITION B	Total	
Number of Precincts	1	
Precincts Reporting		100.0 %
Total Votes	466	· ·
YES	152	32.62%
NO	314	67.38%